TECHNICAL CATALOGUE

GIANFRANCO FERRE HOME

INDEX

SOFAS/ARMCHAIRS	ALEXANDER_2.0	1	LOW TABLES	CAMBERWELL	122	BEDS	BROADWAY	266
	CLAPTON	7		CHAMBERS	126		CLAPTON	269
	CLARK_2.0	10		DOPPLER	129		HIGHLANDER	272
	FLAIR_2.0	13		DOYLE	133	-	MALCOLM	275
	HIGHLANDER	16		ECHO PARK	136		WYNWOOD	278
	HIGHLANDER_2.0	21		EFFIEL	139			
	KING'S CROSS	27		FITZROY	142	NIGHT STORAGE UNITS	FIVE POINTS	282
	LOFT	31		FLAIR	145		NEW ORLEANS	286
	MALCOLM	34		GRACIA	148		SEAN	292
	PHOENIX	37		JENGA	151		WYNWOOD	298
	SEATTLE	44		KENSINGTON_2.0	155			
	SOHO	50		LOWERY	157	HOME OFFICE	KURGAN	306
	YORK	53		MATRIX	161		SEAN	309
	WYNWOOD	56		MOSS	164		WYNWOOD	312
				NORREBRO	166			
ARMCHAIRS	BONNIE_2.0	60		QUEENS	169	LIGHTS	BUBBLE	315
	COLUMBUS	63		SAND	172		BULB	317
	FRANKLIN	66		SEATTLE	175		DOUGLAS	319
	JFK	69		TIMES SQUARE	178		HOPE	322
	KALAMAJA	72					ILLICIO	325
	KALLIO	75	CONSOLES	DOPPLER	181		KALLIOPE	327
	LEITH	78		JENGA	184		LAPA	329
	LOOP	81		MAYFAIR	188		LUTON	332
	MADISON	84					MALASAÑA	335
	MARVILA	87	DINING TABLES	GLASGOW	191		MILWAUKEE	339
	PEARL	90		MAYFAIR	195		STUARDA	341
	PEARL_2.0	93		ROCKEFELLER	199		WYNWOOD	344
	SHERLOCK_2.0	96		WYNWOOD	203			
	WALL STREET	99				MIRRORS	CARROLL	350
			CHAIRS	EFFIMERA	207		CARROLL_2.0	353
POUFS	BROOKLYN	102		HARLEM	210		MOON	356
	CAMBERWELL	105		LOOP	213	DECORATIVE ITEMS	ROOSEVELT	359
	KING'S CROSS	109		RIO	216		WYNWOOD	361
	MINI	113		WYNWOOD	219			
	ROWE	116					CALIPSO	364
	ROWE_2.0	119	DAY STORAGE UNITS	FIVE POINTS	223		CIRCE	366
				NEW ORLEANS	238		KEER	368
				SEAN	245		TIOGA	370
			BOOKCASES	FITZROY	253	FABRICS/LEATHERS COLLECTION	FABRICS	372
				MACKINTOSH	256	SOLLEGION	LEATHERS	385
				MATRIX	259			

PSYCO

263







DESCRIPTION

Structure in beech wood and foam. Upholstery in fabric or leather from the collection. Base covered in the same fabric or leather. Decorative cushions not included.

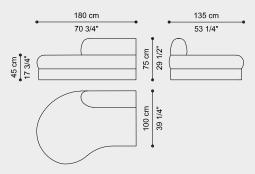




DIMENSIONS

SECTIONAL SOFA END ELEMENT CURVED - LEFT

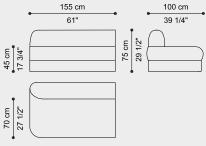
F.AL2.213.A



L 180 D 135 H 75 cm

SECTIONAL SOFA STRAIGHT END ELEMENT cm 155 - LEFT

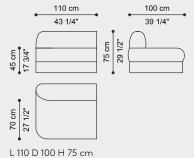
F.AL2.213.G



L 155 D 100 H 75 cm

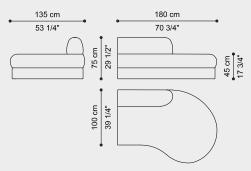
SECTIONAL SOFA STRAIGHT END ELEMENT cm 110 - LEFT

F.AL2.213.E



SECTIONAL SOFA END ELEMENT CURVED - RIGHT

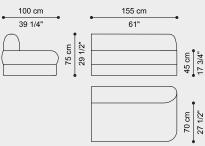
F.AL2.213.B



L 180 D 135 H 75 cm

SECTIONAL SOFA STRAIGHT END ELEMENT cm 155 - RIGHT

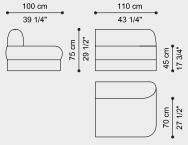
F.AL2.213.H



L 155 D 100 H 75 cm

SECTIONAL SOFA STRAIGHT END ELEMENT cm 110 - RIGHT

F.AL2.213.F



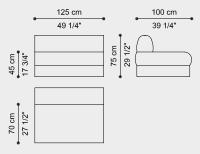
L 110 D 100 H 75 cm



DIMENSIONS

SECTIONAL SOFA LARGE CENTRAL ELEMENT

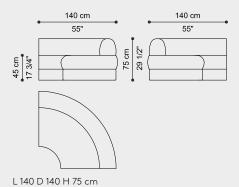
F.AL2.213.T



L 125 D 100 H 75 cm

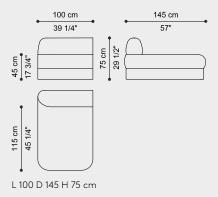
SECTIONAL SOFA LARGE CORNER ELEMENT

F.AL2.213.D



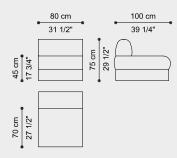
SECTIONAL SOFA CHAISE-LONGUE ELEMENT - LEFT

F.AL2.213.P



SECTIONAL SOFA SMALL CENTRAL ELEMENT

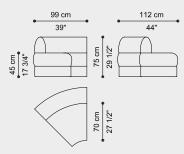
F.AL2.213.C



L 80 D 100 H 75 cm

SECTIONAL SOFA SMALL CORNER ELEMENT

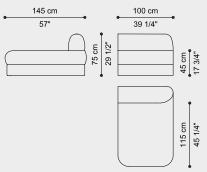
F.AL2.213.U



L 99 D 112 H 75 cm

SECTIONAL SOFA CHAISE-LONGUE ELEMENT - RIGHT

F.AL2.213.Q



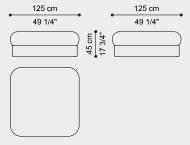
L 100 D 145 H 75 cm



DIMENSIONS

SECTIONAL SOFA LARGE POUF ELEMENT

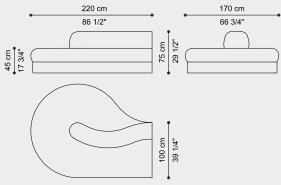
F.AL2.213.Y



L 125 D 125 H 45 cm

SECTIONAL SOFA DOUBLE-SIDED ELEMENT - LEFT

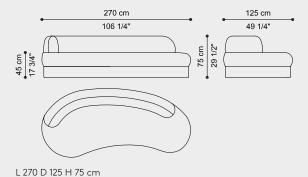
F.AL2.213.V



L 220 D 170 H 75 cm

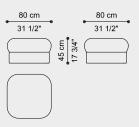
3-SEATER SOFA - LEFT

F.AL2.211.A



SECTIONAL SOFA
SMALL POUF ELEMENT

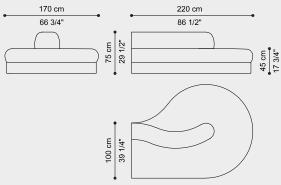
F.AL2.213.X



L 80 D 80 H 45 cm

SECTIONAL SOFA
DOUBLE-SIDED ELEMENT - RIGHT

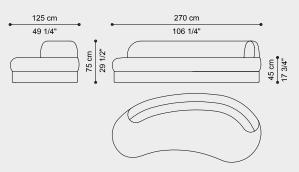
F.AL2.213.W



L 220 D 170 H 75 cm

3-SEATER SOFA - RIGHT

F.AL2.211.B



L 270 D 125 H 75 cm



SUGGESTED COMPOSITIONS F.AL2.213.G F.AL2.213.T F.AL2.213.A F.AL2.213.T F.AL2.213.H F.AL2.213.H F.AL2.213.A F.AL2.213.T (2x) F.AL2.213.G F.AL2.213.C (2x) F.AL2.213.H F.AL2.213.Q F.AL2.213.G F.AL2.213.A F.AL2.213.D F.AL2.213.U F.AL2.213.T F.AL2.213.T F.AL2.213.H F.AL2.213.Q F.AL2.213.X F.AL2.213.W F.AL2.213.T F.AL2.213.U F.AL2.213.A F.AL2.213.G F.AL2.213.C F.AL2.213.U F.AL2.213.H

F.AL2.213.V F.AL2.213.D F.AL2.213.D F.AL2.213.H F.AL2.213.H

UPHOLSTERY (see the complete collections at the end of catalogue)

ACCESSORIES (see the complete collections at the end of catalogue)

FABRIC → DECORATIVE CUSHIONS → LEATHER → DECORATIVE CUSHIONS → LEATHER






CLAPTONSOFAS/ARMCHAIRS



DESCRIPTION

Structure in beech wood and foam. Upholstery in fabric or leather from the collection. External plates in metal covered in leather cat. A from the collection. Base in wood with Black lacquered finishing. Decorative cushions not included.



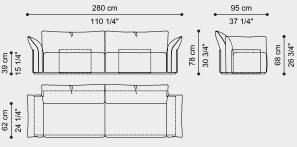
CLAPTON SOFAS / ARMCHAIRS



DIMENSIONS

4-SEATER SOFA

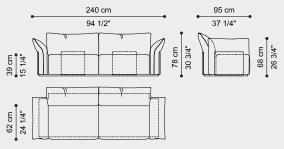
F.CLP.211.C



L 280 D 95 H 78 cm

3-SEATER SOFA

F.CLP.211.A



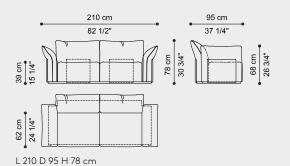
L 240 D 95 H 78 cm

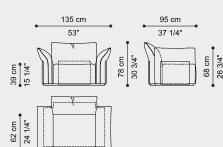
ARMCHAIR

F.CLP.221.A

2-SEATER SOFA

F.CLP.211.B





L 135 D 95 H 78 cm

BASE

WOOD



Black Lacquered

EXTERNAL PLATES UPHOLSTERY

(see the complete collections at the end of catalogue)

LEATHER CAT. A

Ð

UPHOLSTERY

(see the complete collections at the end of catalogue)

FABRIC

Ð

LEATHER

Ð

ACCESSORIES

(see the complete collections at the end of catalogue)

DECORATIVE CUSHIONS →





CLARK_2.0 SOFAS/ARMCHAIRS



DESCRIPTION

Structure in beech wood and foam. Upholstery in fabric or leather from the collection. Inserts on seat cushion and back cushion in fabric or leather from the collection. Feet in metal with Black Chrome finishing. Decorative cushions not included.











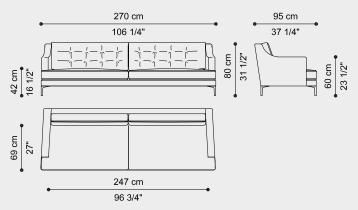
CLARK_2.0 SOFAS / ARMCHAIRS



DIMENSIONS

3-SEATER SOFA

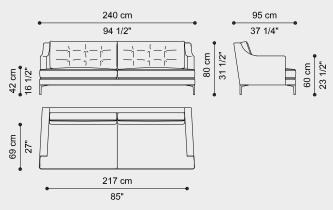
F.CL2.211.A



L 270 D 95 H 80 cm

2-SEATER SOFA

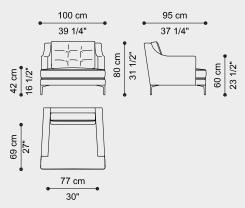
F.CL2.211.B



L 240 D 95 H 80 cm

ARMCHAIR

F.CL2.221.A



L 100 D 95 H 80 cm

FEET

METAL



Black Chrome

UPHOLSTERY

(see the complete collections at the end of catalogue)

FABRIC

Ð

LEATHER

Þ

ACCESSORIES

(see the complete collections at the end of catalogue)

DECORATIVE CUSHIONS →





FLAIR_2.0 SOFAS / ARMCHAIRS



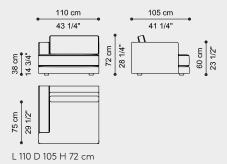
DESCRIPTION

Structure in beech wood and foam. Upholstery in fabric or leather from the collection. Decorative cushions not included.

DIMENSIONS

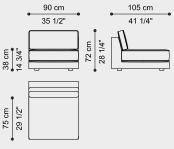
SECTIONAL SOFA END ELEMENT - LEFT

F.FL2.213.A



SECTIONAL SOFA CENTRAL ELEMENT

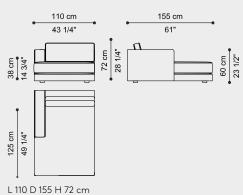
F.FL2.213.C



L 90 D 105 H 72 cm

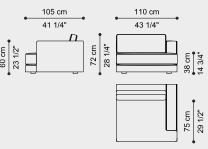
SECTIONAL SOFA CHAISE-LONGUE ELEMENT - LEFT

F.FL2.213.P



SECTIONAL SOFA END ELEMENT - RIGHT

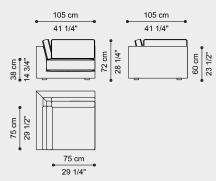
F.FL2.213.B



L 110 D 105 H 72 cm

SECTIONAL SOFA CORNER ELEMENT

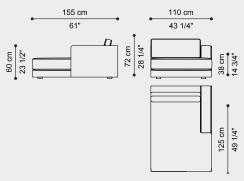
F.FL2.213.D



L 105 D 105 H 72 cm

SECTIONAL SOFA CHAISE-LONGUE ELEMENT - RIGHT

F.FL2.213.Q



L 110 D 155 H 72 cm

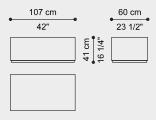
FLAIR_2.0 SOFAS/ARMCHAIRS



OPTIONAL

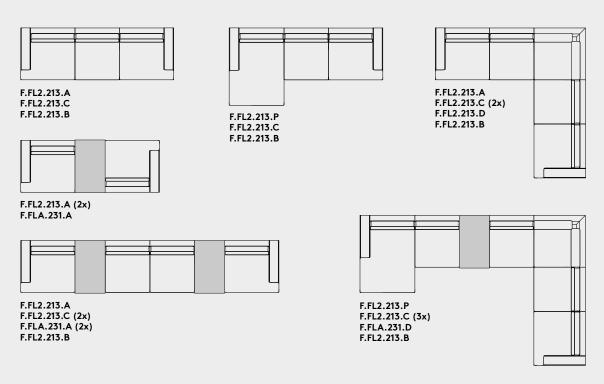
SIDE TABLE

F.FLA.231.A



L 107 D 60 H 38 cm

SUGGESTED COMPOSITIONS



UPHOLSTERY

(see the complete collections at the end of catalogue)

ACCESSORIES

(see the complete collections at the end of catalogue)

FABRIC

LEATHER

₹

♪

DECORATIVE CUSHIONS →







DESCRIPTION

Structure in beech wood and foam. Upholstery in fabric or leather from the collection. Feet in wood with Black lacquered finishing and tips in Brushed Bronze lacquered finishing. Decorative cushions not included.









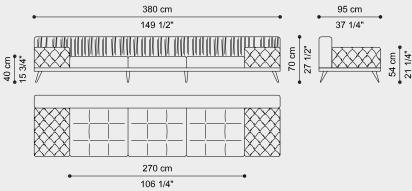




DIMENSIONS

3-SEATER SOFA 2 CAPITONNE' ARMS

F.HIG.211.B

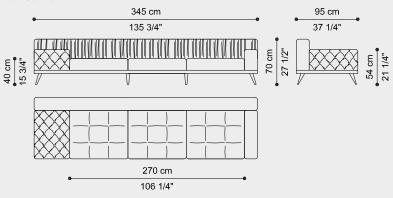


L 380 D 95 H 70 cm

3-SEATER SOFA

1 CAPITONNE' ARM + 1 RECTANGULAR ARM

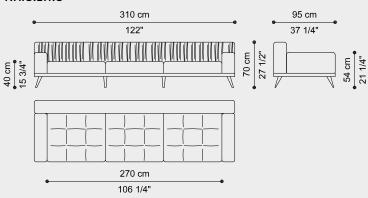
F.HIG.211.A



L 345 D 95 H 70 cm $\,$

3-SEATER SOFA 2 RECTANGULAR ARMS

F.HIG.211.C



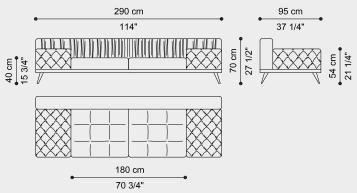
L 310 D 95 H 70 cm



DIMENSIONS

2-SEATER SOFA 2 CAPITONNE' ARMS

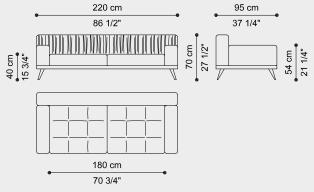
F.HIG.211.E



L 290 D 95 H 70 cm

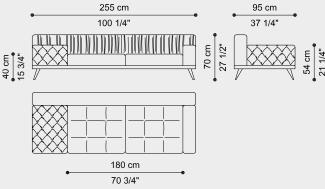
2-SEATER SOFA 2 RECTANGULAR ARMS

F.HIG.211.F



L 220 D 95 H 70 cm

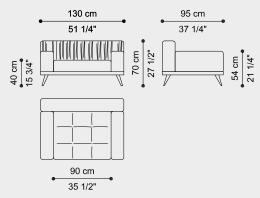
2-SEATER SOFA 1 CAPITONNE' ARM + 1 RECTANGULAR ARM F.HIG.211.D



L 255 D 95 H 70 cm

ARMCHAIR 2 RECTANGULAR UPHOLSTERED ARMS

F.HIG.221.B



L 130 D 95 H 70 cm



FEET

WOOD



Black Lacquered

UPHOLSTERY

(see the complete collections at the end of catalogue)

Ð

FABRIC

LEATHER →

TIPS

WOOD



Brushed Bronze Lacquered

ACCESSORIES

(see the complete collections at the end of catalogue)

DECORATIVE CUSHIONS →

 $\overline{\Sigma}$







DESCRIPTION

Structure in beech wood and foam. Upholstery in fabric or leather from the collection.

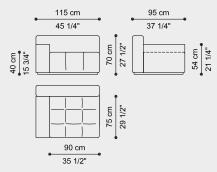
Wooden elements in Tay Veneered dyed Smokey Grey finishing or covered in leather or Saddle leather from the collection. Base in wood with Black lacquered finishing.

Decorative cushions not included.

DIMENSIONS

SECTIONAL SOFA END ELEMENT - LEFT 1 RECTANGULAR UPHOLSTERED ARM

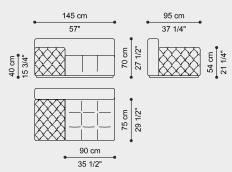
F.HI2.213.A



L 115 D 95 H 70 cm

SECTIONAL SOFA END ELEMENT - LEFT 1 CAPITONNÉ UPHOLSTERED ARM

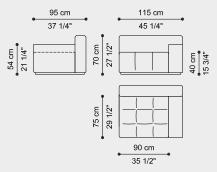
F.HI2.213.E



L 145 D 95 H 70 cm

SECTIONAL SOFA END ELEMENT - RIGHT 1 RECTANGULAR UPHOLSTERED ARM

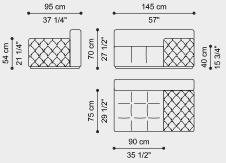
F.HI2.213.B



L 115 D 95 H 70 cm

SECTIONAL SOFA END ELEMENT - RIGHT 1 CAPITONNÉ UPHOLSTERED ARM

F.HI2.213.F



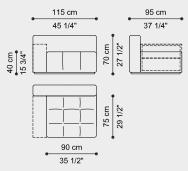
L 145 D 95 H 70 cm



DIMENSIONS

SECTIONAL SOFA
END ELEMENT - LEFT
1 WOODEN ARM
ARMREST CONTAINER ELEMENT TO BE ADDED

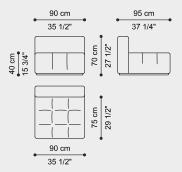
F.HI2.213.G



 $L\,115$ D 95 H 70 cm

SECTIONAL SOFA CENTRAL ELEMENT

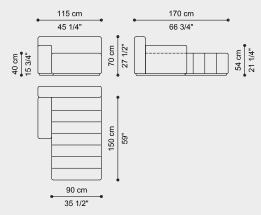
F.HI2.213.C



L 90 D 90 H 70 cm

SECTIONAL SOFA CHAISE-LONGUE ELEMENT - LEFT 1 RECTANGULAR UPHOLSTERED ARM

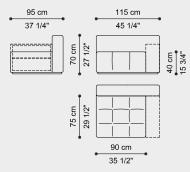
F.HI2.213.P



L 115 D 170 H 70 cm

SECTIONAL SOFA END ELEMENT - RIGHT 1 WOODEN ARM ARMREST CONTAINER ELEMENT TO BE ADDED

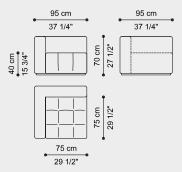
F.HI2.213.H



L 115 D 95 H 70 cm

SECTIONAL SOFA CORNER ELEMENT

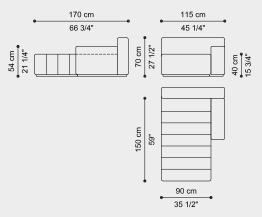
F.HI2.213.D



L 95 D 95 H 70 cm

SECTIONAL SOFA CHAISE-LONGUE ELEMENT - RIGHT 1 RECTANGULAR UPHOLSTERED ARM

F.HI2.213.Q



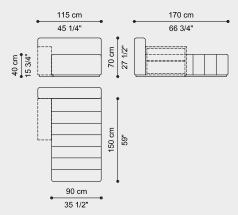
L 115 D 170 H 70 cm



DIMENSIONS

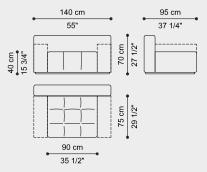
SECTIONAL SOFA
CHAISE-LONGUE ELEMENT - LEFT
1 WOODEN ARM
ARMREST CONTAINER ELEMENT TO BE ADDED

F.HI2.213.R



L 115 D 170 H 70 cm

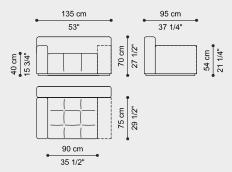
ARMCHAIR
2 WOODEN ARMS
ARMREST CONTAINER ELEMENTS TO BE ADDED
F.HI2.221.A



L 140 D 95 H 70 cm

ARMCHAIR 1 RECTANGULAR UPHOLSTERED ARM - LEFT 1 WOODEN ARM - RIGHT ARMREST CONTAINER ELEMENT TO BE ADDED

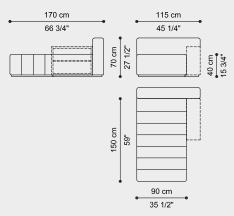
F.HI2.221.C



L 135 D 95 H 70 cm

SECTIONAL SOFA
CHAISE-LONGUE ELEMENT - RIGHT
1 WOODEN ARM
ARMREST CONTAINER ELEMENT TO BE ADDED

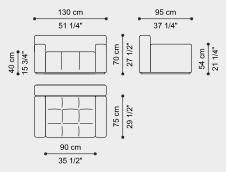
F.HI2.213.R



L 115 D 170 H 70 cm

ARMCHAIR 2 RECTANGULAR UPHOLSTERED ARMS

F.HI2.221.B



L 130 D 95 H 70 cm

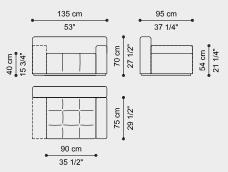
ARMCHAIR

1 RECTANGULAR UPHOLSTERED ARM - RIGHT

1 WOODEN ARM - LEFT

ARMREST CONTAINER ELEMENT TO BE ADDED

F.HI2.221.D



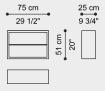
L 135 D 95 H 70 cm



DIMENSIONS

ARMREST CONTAINER ELEMENT FOR SOFA AND ARMCHAIR

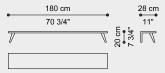
F.HI2.212.A



L 75 D 25 H 51 cm $\,$

BACK SHELF ELEMENT FOR SOFA

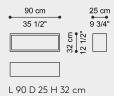
F.HI2.212.C



L 180 D 28 H 20 cm

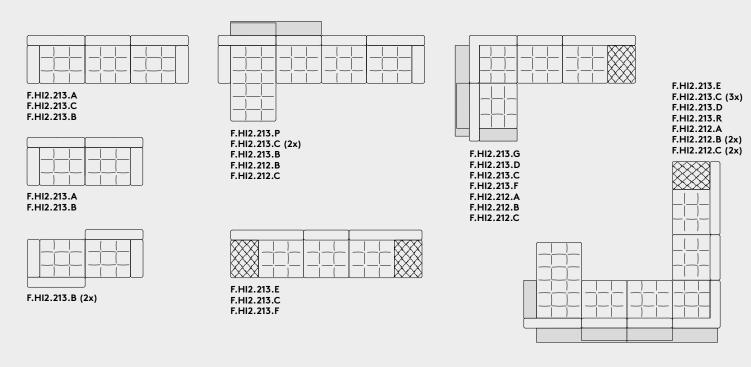
BACK CONTAINER ELEMENT FOR SOFA

F.HI2.212.B





SUGGESTED COMPOSITIONS



WOODEN ELEMENTS

Black Lacquered

WOOD SADDLE LEATHER



BASE

UPHOLSTERY

(see the complete collections at the end of catalogue)

FABRIC

LEATHER

ACCESSORIES

(see the complete collections at the end of catalogue)

DECORATIVE CUSHIONS

See the complete collections at the end of catalogue)

Pictures have an indicative value. The dimensions are approximate (with a tolerance of +/- 2%) and subject to change. The company preserves the right to change the technical features of the products shown in this item without notice as a result of technical updates. Copyright © ONIRO Group 2022. All rights reserved.





KING'S CROSS SOFAS/ARMCHAIRS



DESCRIPTION

Structure in beech wood and foam. Upholstery in fabric or leather from the collection. Base in wood with Black lacquered finishing. Decorative cushions not included.







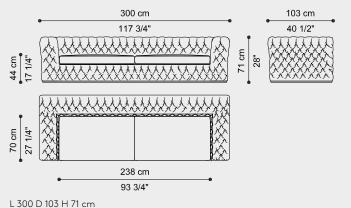
KING'S CROSS SOFAS/ARMCHAIRS



DIMENSIONS

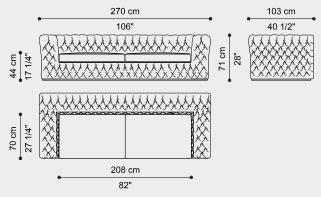


F.KSC.211.C



3-SEATER SOFA

F.KSC.211.B



L 270 D 103 H 71 cm

BASE

WOOD



Black Lacquered

UPHOLSTERY

(see the complete collections at the end of catalogue)

ACCESSORIES

(see the complete collections at the end of catalogue)

FABRIC LEATHER Ð

₹

DECORATIVE CUSHIONS →

KING'S CROSS SOFAS/ARMCHAIRS



RELATED PRODUCTS



KING'S CROSS POUFS







LOFT SOFAS/ARMCHAIRS



DESCRIPTION

Structure in beech wood and foam. Upholstery in fabric or leather from the collection. Feet in solid beech wood dyed Smokey Grey. Decorative cushions not included.



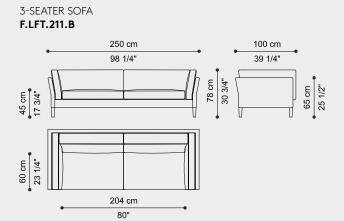




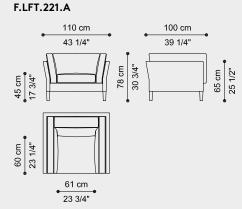
LOFT SOFAS/ARMCHAIRS



DIMENSIONS







L 110 D 100 H 78 cm

FEET

L 250 D 100 H 78 cm

WOOD



Beech Wood Dyed Smokey Grey

UPHOLSTERY	(see the complete collections at the end of catalogue)		
FABRIC	→		
LEATHER	→		

ACCESSORIES

(see the complete collections at the end of catalogue)

DECORATIVE CUSHIONS →





MALCOLM SOFAS/ARMCHAIRS



DESCRIPTION

Structure in solid fir wood, multilayer poplar wood and Masonite. Under-seat frame with elastic webbing.

Monocoque seat divided into two parts in variable thickness expansive polyurethane foam, memory foam and Dacron.

External backrest and seat upholstery in fabric or leather from the collection. Internal backrest and 2 structural cushions cm 60×45 in fabric or leather from the collection.

Optional logo on the 2 structural cushions.







MALCOLM SOFAS/ARMCHAIRS



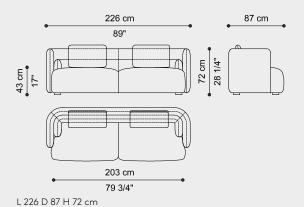
DIMENSIONS

2-SEATER SOFA EXTERNAL BACKREST + SEAT (A)

F.MCM.211.A

INTERNAL BACKREST + 2 CUSHIONS cm 60 x 45 (B)

F.MCM.217.A



IMPORTANT NOTE

SOFA COMPOSED BY TWO ELEMENTS:
(A) EXTERNAL BACKREST + SEAT
(B) INTERNAL BACKREST + 2 CUSHIONS cm 60 x 45.
BOTH ELEMENTS SHALL BE SELECTED TOGETHER
TO COMPOSE ONE FULL SOFA.

UPHOLSTERY	(see the complete collections at the end of catalogue)	
FABRIC	→	
LEATHER	→	

ACCESSORIES

(see the complete collections at the end of catalogue)

DECORATIVE CUSHIONS →







DESCRIPTION

Structure in iron and multilayer poplar wood.

Seat in expansive polyurethane foam and Dacron. Upholstery in fabric or leather from the collection.

Backrest and armrests with laser-cut oval inclined section in expansive polyurethane foam and Dacron, with metal joints fixed to the structure. Upholstery in fabric or leather from the collection. Decorative belts in Saddle leather from the collection and metal buckles with Black Chrome or Gold finishing.

Base in round section tubular aluminium with Black Chrome finishing.

Decorative cushions not included.

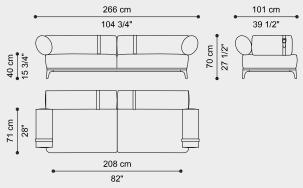




DIMENSIONS

3-SEATER SOFA

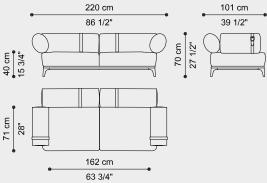
F.PHO.211.A



L 266 D 101 H 70 cm

2-SEATER SOFA

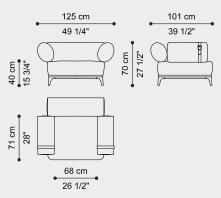
F.PHO.211.B



L 220 D 101 H 70 cm

ARMCHAIR

F.PHO.221.A



L 125 D 101 H 70 cm



BASE

METAL



Black Chrome

DECORATIVE BELTS

SADDLE LEATHER







BUCKLES





UPHOLSTERY

(see the complete collections at the end of catalogue)

ACCESSORIES

(see the complete collections at the end of catalogue)

FABRIC

Tan

Ţ

Dark Brown

LEATHER →

DECORATIVE CUSHIONS \rightarrow







DESCRIPTION

Structure in iron and multilayer poplar wood.

Seat in expansive polyurethane foam and Dacron. Upholstery in fabric or leather from the collection. Armrest with laser-cut oval inclined section in expansive polyurethane foam and Dacron, with metal joints fixed to the structure. Upholstery in fabric or leather from the collection. Decorative belt in Saddle leather from the collection and metal buckle with Black Chrome or Gold finishing.

Base in round section tubular aluminium with Black Chrome finishing.

Decorative cushion not included.



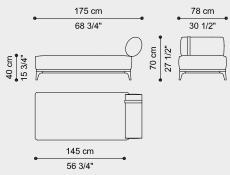






DAYBED

F.PHO.227.A



L 175 D 78 H 70 cm

BASE

METAL



Black Chrome

DECORATIVE BELT

SADDLE LEATHER







Black

BUCKLE METAL



UPHOLSTERY

Tan

(see the complete collections at the end of catalogue)

ACCESSORIES

(see the complete collections at the end of catalogue)

FABRIC -

→D

Dark Brown

DECORATIVE CUSHIONS →

LEATHER +





SEATTLE SOFAS/ARMCHAIRS



DESCRIPTION

Structure in solid fir wood and multilayer poplar wood. Padding in variable thickness high density expansive polyurethane foam and resin. Armrest in micromax. Upholstery in fabric or leather from the collection.

Armrest support for attachment to the seat in calendered iron sheet with Black (matt) finishing or covered in Saddle leather from the collection.

Optional shelf behind the backrest in aluminium sheet with Black (matt) finishing or covered in Saddle leather from the collection.

Decorative cushions not included.



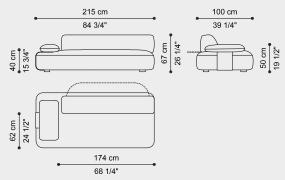
SEATTLE SOFAS/ARMCHAIRS



DIMENSIONS

SECTIONAL SOFA END ELEMENT - LEFT BACKREST AND ARMREST CUSHION

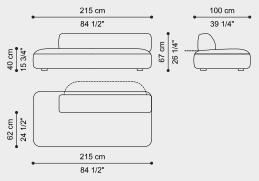
F.SEA.213.A



L 215 D 100 H 67 cm

SECTIONAL SOFA CHAISE-LONGUE ELEMENT - LEFT WITH BACKREST

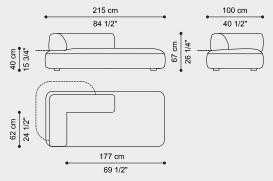
F.SEA.213.P



L 215 D 100 H 67 cm

SECTIONAL SOFA CORNER ELEMENT - LEFT CORNER BACKREST

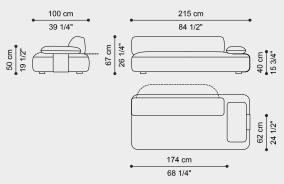
F.SEA.213.J



L 215 D 100 H 67 cm

SECTIONAL SOFA END ELEMENT - RIGHT BACKREST AND ARMREST CUSHION

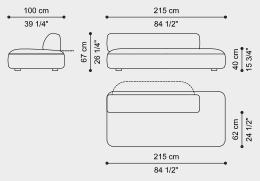
F.SEA.213.B



L 215 D 100 H 67 cm

SECTIONAL SOFA CHAISE-LONGUE ELEMENT - RIGHT WITH BACKREST

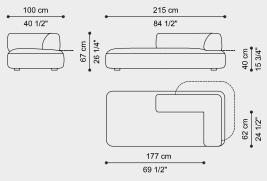
F.SEA.213.Q



L 215 D 100 H 67 cm

SECTIONAL SOFA CORNER ELEMENT - RIGHT CORNER BACKREST

F.SEA.213.K



L 215 D 100 H 67 cm

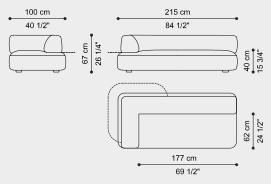
SEATTLE SOFAS/ARMCHAIRS



DIMENSIONS

SECTIONAL SOFA CORNER ELEMENT - LEFT LONG BACKREST

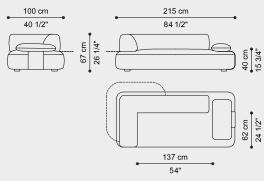
F.SEA.213.L



L 215 D 100 H 67 cm

SECTIONAL SOFA CORNER ELEMENT - LEFT SHORT BACKREST AND ARMREST CUSHION

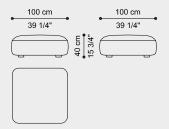
F.SEA.213.N



L 215 D 100 H 67 cm

SECTIONAL SOFA POUF

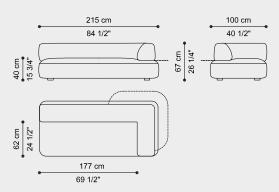
F.SEA.213.X



L 100 D 100 H 40 cm

SECTIONAL SOFA CORNER ELEMENT - RIGHT LONG BACKREST

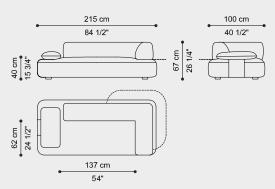
F.SEA.213.M



L 215 D 100 H 67 cm

SECTIONAL SOFA CORNER ELEMENT - RIGHT SHORT BACKREST AND ARMREST CUSHION

F.SEA.213.O

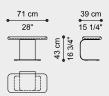


L 215 D 100 H 67 cm

SIDE TABLE

F.SEA.231.A

Frame in calendered iron sheet with matt Black finishing or covered in Saddle Leather from the collection. Shaped toulipier solid wood tray dyed Smokey Grey.



L 71 D 39 H 43 cm

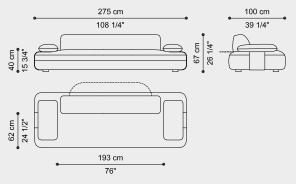
SEATTLE SOFAS / ARMCHAIRS



DIMENSIONS

3-SEATER SOFA

F.SEA.211.B



L 275 D 100 H 67 cm

SECTIONAL SOFA ARMREST SUPPORT ELEMENT

F.SEA.212.A

Support for armrest attachment to the seat in calendered iron plate with Black (matt) finishing or covered in Saddle Leather from the collection.



L 28 D 32 H 33 cm

SECTIONAL SOFA LINEAR BACK SHELF ELEMENT

F.SEA.212.C

Linear shelf behind the backrest in iron sheet with matt Black finishing or covered in Saddle Leather from the collection.



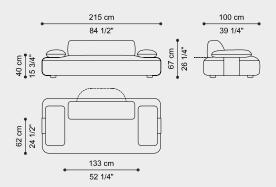
L 150 D 24 H 1 cm

ONLY FOR ELEMENTS:

F.SEA.213.A - F.SEA.213.B - F.SEA.213.P F.SEA.213.Q - F.SEA.211.B

2-SEATER SOFA

F.SEA.211.A

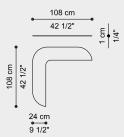


L 215 D 100 H 67 cm

SECTIONAL SOFA ANGULAR BACK SHELF ELEMENT

F.SEA.212.E

Angular shelf behind the backrest in iron sheet with matt Black finishing or covered in Saddle Leather from the collection.



L 108 D 108 H 1 cm

ONLY FOR ELEMENTS:

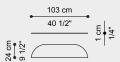
F.SEA.213.J - F.SEA.213.K - F.SEA.213.L F.SEA.213.M - F.SEA.213.N - F.SEA.213.O

SECTIONAL SOFA

LINEAR BACK SHELF ELEMENT

F.SEA.212.D

Linear shelf behind the backrest in iron sheet with matt Black finishing or covered in Saddle Leather from the collection.



L 103 D 24 H 1 cm

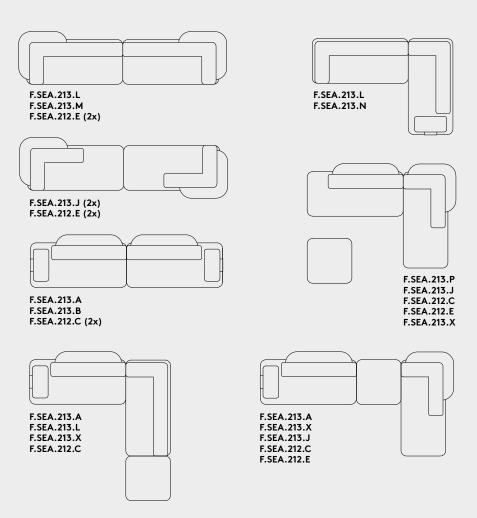
ONLY FOR ELEMENTS:

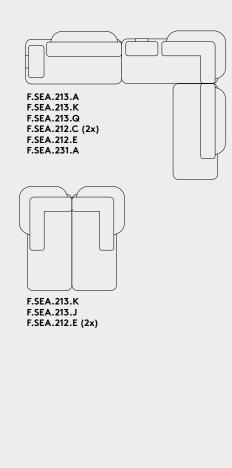
F.SEA.211.A

SEATTLE SOFAS/ARMCHAIRS



SUGGESTED COMPOSITIONS





ARMREST SUPPORT / SHELVES

METAL



Black (matt)


(see the complete collections at the end of catalogue) **UPHOLSTERY**

 $\frac{1}{2}$ **FABRIC** $\stackrel{\frown}{\rightarrow}$ **LEATHER**

SADDLE LEATHER







ACCESSORIES

Tan

(see the complete collections at the end of catalogue)

DECORATIVE CUSHIONS 🕹





SOHO SOFAS/ARMCHAIRS



DESCRIPTION

Structure in beech wood and foam. Upholstery in fabric or leather from the collection. Feet in metal with Black Chrome finishing.

Decorative cushions not included.





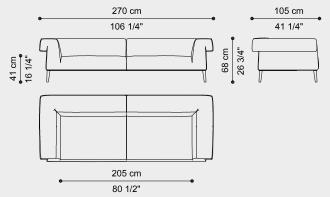
SOHO SOFAS/ARMCHAIRS



DIMENSIONS

3-SEATER SOFA

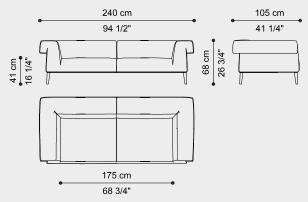
F.SOH.211.A



L 270 D 105 H 68 cm

2-SEATER SOFA

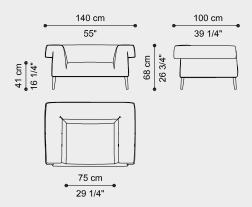
F.SOH.211.B



L 240 D 105 H 68 cm

ARMCHAIR

F.SOH.221.A



L 140 D 100 H 68 cm

FEET

METAL



Black Chrome

UPHOLSTERY

(see the complete collections at the end of catalogue)

FABRIC

LEATHER

 $\stackrel{}{\rightarrow}$ Ð

ACCESSORIES

(see the complete collections at the end of catalogue)

DECORATIVE CUSHIONS →





YORK SOFAS/ARMCHAIRS



DESCRIPTION

Structure in multilayer wood. Seat and backrest in high density expansive polyurethane foam. Upholstery in fabric or leather from the collection.

Armrests in multilayer wood and high density expansive polyurethane foam. Upholstery in fabric or leather from the collection. Decorative insert on the external side of the armrests in Saddle leather from the collection.

Feet in cylindrical steel tubing with Black Chrome finishing.

Decorative cushions not included..





YORK SOFAS/ARMCHAIRS



DIMENSIONS

3-SEATER SOFA F.YOR.211.A

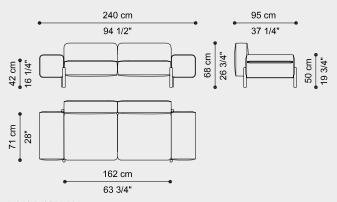
275 cm 95 cm 37 1/4" 108 1/4" 71 cm 197 cm

77 1/2"

L 275 D 95 H 68 cm

2-SEATER SOFA

F.YOR.211.B



L 240 D 95 H 68 cm

FEET

METAL




Black Chrome

DECORATIVE INSERTS

SADDLE LEATHER



Dark Brown



Black

UPHOLSTERY

(see the complete collections at the end of catalogue)

Ð

FABRIC

Ð **LEATHER**

ACCESSORIES

Tan

(see the complete collections at the end of catalogue)

DECORATIVE CUSHIONS →





WYNWOOD SOFAS/ARMCHAIRS



DESCRIPTION

Structure in solid beech wood dyed Smokey Grey, shaped in variable section, with irregular curves and finger joints, joined to the seat with concealed pins. Support beam in solid beech wood dyed Smokey Grey, shaped in variable section, joined to the structure with finger joints.

Seat with frame in curved multilayer poplar wood. Padding in expansive polyurethane foam and Dacron. Upholstery in fabric or leather from the collection.

Cushion in variable thickness expansive polyurethane foam and goose down. Upholstery in fabric or leather from the collection.





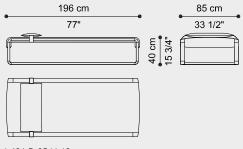
WYNWOOD SOFAS/ARMCHAIRS



DIMENSIONS

DAYBED


F.WYN.371.A



L 196 D 85 H 40 cm

STRUCTURE

WOOD



Beech Wood Dyed Smokey Grey

UPHOLSTERY	(see the complete collections at the end of catalogue)	ACCESSORIES	(see the complete collections at the end of catalogue)
FABRIC	→	DECORATIVE CUSHIONS	
LEATHER	₽		

WYNWOOD SOFAS/ARMCHAIRS



RELATED PRODUCTS





WYNWOOD DINING TABLES

WYNWOOD CHAIRS





BONNIE_2.0 ARMCHAIRS



DESCRIPTION

Structure in beech wood and foam. Upholstery in fabric or leather from the collection. Back feet in wood with Black lacquered finishing and tips in Brushed Bronze lacquered finishing. Front base in metal with Brushed Bronze finishing.







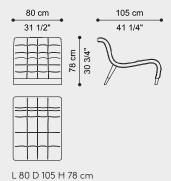
BONNIE_2.0 ARMCHAIRS



DIMENSIONS


ARMCHAIR

F.BN2.221.A



FEET

WOOD



Black Lacquered

UPHOLSTERY

(see the complete collections at the end of catalogue)

FABRIC 🞝

LEATHER →

BASE

METAL



Brushed Bronze

ACCESSORIES

(see the complete collections at the end of catalogue)

DECORATIVE CUSHIONS →







COLUMBUS ARMCHAIRS



DESCRIPTION

Structure in metal, with Black (matt) or Black Chrome finishing. Upholstery in fabric or leather from the collection.



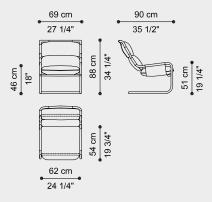
COLUMBUS ARMCHAIRS



DIMENSIONS

ARMCHAIR


F.COU.221.A



L 69 D 90 H 88 cm

STRUCTURE

METAL



UPHOLSTERY

(see the complete collections at the end of catalogue)

ACCESSORIES

(see the complete collections at the end of catalogue)

FABRIC

₹

LEATHER →

DECORATIVE CUSHIONS →







FRANKLIN ARMCHAIRS



DESCRIPTION

Structure in solid beech wood dyed Smokey Grey, in variable sections.

Seat with frame in solid beech wood dyed Smokey Grey. Backrest in solid beech wood with elastic support cord. Seat and backrest with padding in polyurethane foam, covered in fabric or leather from the collection.

Buttons on back covered in the same fabric or leather from the collection.





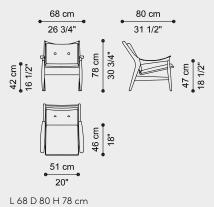
FRANKLIN ARMCHAIRS



DIMENSIONS

ARMCHAIR

F.FRA.221.A



STRUCTURE

WOOD



Beech Wood Dyed Smokey Grey

 UPHOLSTERY
 (see the complete collections at the end of catalogue)
 ACCESSORIES
 (see the complete collections at the end of catalogue)

 FABRIC
 →□
 DECORATIVE CUSHIONS
 →□

 LEATHER
 →□







JFK ARMCHAIRS



DESCRIPTION

Structure in multilayer pine wood, multilayer fire wood and Masonite. Padding in variable thickness high density expansive polyurethane foam.

Upholstery in fabric or leather from the collection.

Swivel base in aluminium and iron in Black Chrome or Black (matt) finishing.







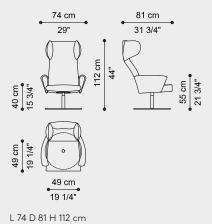
JFK ARMCHAIRS



DIMENSIONS


ARMCHAIR

F.JFK.221.A



SWIVEL BASE

METAL



Black (matt)

Black Chrome

UPHOLSTERY	(see the complete collections at the end of catalogue)	
FABRIC	♪	
LEATHER	→	

ACCESSORIES

(see the complete collections at the end of catalogue)







KALAMAJA ARMCHAIRS



DESCRIPTION

Structure in solid beech wood dyed Smokey Grey, shaped with variable section irregular curves and finger joints.

Seat and backrest in Saddle leather, with decorative stitching in nylon thread, fixed to the structure with metal buckles. Seat and headrest cushion padded in foam and goose down. Upholstery in Nabuk leather from the collection, with embroidered logo in contrasting colour on the headrest cushion.



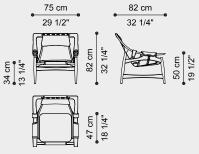




DIMENSIONS

ARMCHAIR

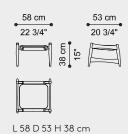
F.KAA.221.A



L 75 D 82 H 82 cm

FOOT REST

F.KAA.561.A



STRUCTURE

WOOD



Beech Wood Dyed **Smokey Grey**

SEAT / BACKREST

SADDLE LEATHER



UPHOLSTERY

(see the complete collections at the end of catalogue)

NABUK LEATHER

Ţ

ACCESSORIES

(see the complete collections at the end of catalogue)







KALLIO ARMCHAIRS



DESCRIPTION

Structure in beech wood and foam. Upholstery in fabric or leather from the collection. Base in wood covered in the same fabric or leather.







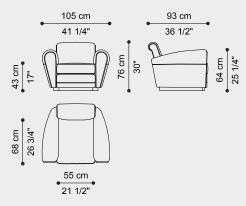




DIMENSIONS

ARMCHAIR

F.KAO.221.A



L 105 D 93 H 76 cm

UPHOLSTERY	(see the complete collections at the end of catalogue)	ACCESSORIES (see the complete collections at the end of catalogue)
FABRIC	→	DECORATIVE CUSHIONS →
LEATHER	Ð	







LEITH ARMCHAIRS



DESCRIPTION

Structure in beech wood and foam. Upholstery in fabric or leather from the collection. Structural element in metal with Brushed Bronze/Brushed Dark Bronze/Black Chrome/Black (matt) finishing.



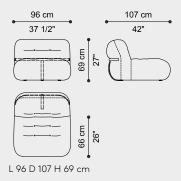




DIMENSIONS

ARMCHAIR

F.LEI.221.A



STRUCTURE

METAL



(see the complete collections

	at the end of catalogue)
FABRIC	> D
LEATHER	→D

UPHOLSTERY

ACCESSORIES

(see the complete collections at the end of catalogue)







LOOP ARMCHAIRS



DESCRIPTION

Structure in beech wood and foam. Upholstery in fabric or leather from the collection. Arms and front legs in rope, col. Black or Champagne. Back legs in wood with Black lacquered finishing.





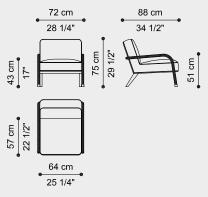




DIMENSIONS

ARMCHAIR

F.LOO.221.A



L 72 D 88 H 75 cm

FRONT LEGS

ROPES





Black

Champagne

UPHOLSTERY

(see the complete collections at the end of catalogue)

FABRIC


♪

LEATHER

Ţ

BACK LEGS

WOOD



Black Lacquered

ACCESSORIES

(see the complete collections at the end of catalogue)







MADISON ARMCHAIRS



DESCRIPTION

Structure in solid beech wood dyed Smokey Grey, shaped in variable section.

Seat and backrest in variable thickness high density expansive polyurethane foam. Upholstery in fabric or leather from the collection, with decorative tone-on-tone stitching.

The padding is secured to the structure by means of lateral straps.







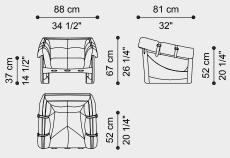
MADISON ARMCHAIRS



DIMENSIONS

ARMCHAIR

F.MAI.221.A



L 88 D 81 H 67 cm

STRUCTURE

WOOD



Beech Wood Dyed Smokey Grey

UPHOLSTERY	(see the complete collections at the end of catalogue)	ACCESSORIES	(see the complete collections at the end of catalogue)
FABRIC	- ∑	DECORATIVE CUSHIONS	
LEATHER	₽		







MARVILA ARMCHAIRS



DESCRIPTION

Structure in shaped solid beech wood and multilayer wood. Padding in expansive polyurethane foam and Dacron. Upholstery in fabric or leather from the collection.

Base in solid beech wood with Brushed Bronze lacquered finishing.

Optional swivel base.





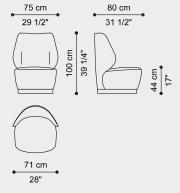
MARVILA ARMCHAIRS



DIMENSIONS

ARMCHAIR

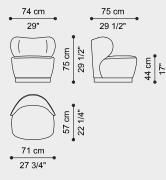
F.MAV.221.A



L 75 D 80 H 100 cm

ARMCHAIR

F.MAV.221.B



L 74 D 75 H 75 cm

OPTIONAL

SWIVEL BASE

F.MAV.801.AXX

BASE

WOOD



Brushed Bronze Lacquered

LEATHER

UPHOLSTERY

(see the complete collections at the end of catalogue)

7 **FABRIC** $\stackrel{\frown}{\Box}$ **ACCESSORIES**

(see the complete collections at the end of catalogue)





PEARL ARMCHAIRS



DESCRIPTION

Structure in aluminium with Black Chrome or Black (matt) finishing. Seat in poplar multilayer wood with external ring in aluminium. Seat and small backrest padding in foam. Upholstery in fabric or leather from the collection.







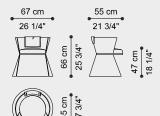
PEARL ARMCHAIRS



DIMENSIONS

ARMCHAIR

F.PEA.221.A



L 67 D 55 H 66 cm

STRUCTURE

METAL



Black Chrome Black (matt)

UPHOLSTERY (see the complete collections

at the end of catalogue)

ACCESSORIES

(see the complete collections at the end of catalogue)

♪ **FABRIC**

♪ **LEATHER**





PEARL_2.0 ARMCHAIRS



DESCRIPTION

Structure in aluminium with Black Chrome or Black (matt) finishing. Seat in poplar multilayer wood with external ring in aluminium. Seat and backrest padding in foam. Upholstery in fabric or leather from the collection.







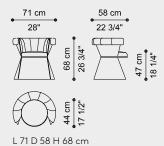
PEARL_2.0 ARMCHAIRS



DIMENSIONS


ARMCHAIR

F.PL2.221.A



STRUCTURE

METAL



UPHOLSTERY

(see the complete collections at the end of catalogue) ACCESSORIES

(see the complete collections at the end of catalogue)

FABRIC → LEATHER → D





SHERLOCK_2.0 ARMCHAIRS



DESCRIPTION

Structure in beech wood and foam. Upholstery in fabric or leather from the collection. Swivel base in metal with Black Chrome finishing.







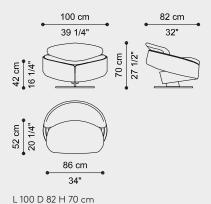
SHERLOCK_2.0 ARMCHAIRS



DIMENSIONS

ARMCHAIR

F.SH2.221.A



BASE

METAL



Black Chrome

UPHOLSTERY (see the complete collections at the end of catalogue)

ACCESSORIES

(see the complete collections at the end of catalogue)

FABRIC 🕹

LEATHER →





WALL STREET ARMCHAIRS



DESCRIPTION

Structure in metal with Black (matt) finishing. Seat in multilayer wood and variable thickness high density polyurethane foam. Upholstery in fabrics or leather from the collection.





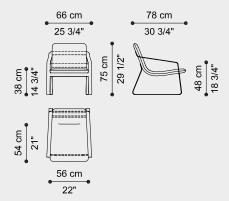
WALL STREET ARMCHAIRS



DIMENSIONS

ARMCHAIR

F.WAL.221.A



L 66 D 78 H 75 cm

BASE

METAL



Black (matt)

UPHOLSTERY (see the complete collections at the end of catalogue)

ACCESSORIES (see the complete collections at the end of catalogue)

FABRIC → DECORATIVE CUSHIONS → DECORATIV





BROOKLYN POUFS



DESCRIPTION

Structure in MDF, variable thickness high density expansive polyurethane foam and Dacron. Upholstery in fabric or leather from the collection.

Decorative belts in Saddle leather from the collection, with decorative stitching in matching thread.

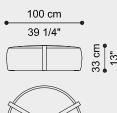


BROOKLYN POUFS



DIMENSIONS

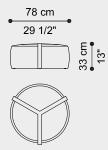
POUF F.BRY.561.C



Ø 100 H 33 cm

POUF

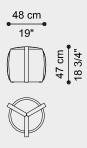
F.BRY.561.B



Ø 78 H 33 cm

POUF

F.BRY.561.A



Ø 48 H 47 cm

UPHOLSTERY

(see the complete collections at the end of catalogue)

FABRIC → LEATHER → D

DECORATIVE BELTS

SADDLE LEATHER







CAMBERWELL POUFS




DESCRIPTION

Seat frame in multilayer poplar wood and padding in expansive polyurethane foam and Dacron. Upholstery in fabric or leather from the collection.

Profile in MDF with Brushed Bronze lacquered finishing.

Conical legs in solid beech wood with Black lacquered finishing and tips with Brushed Bronze lacquered finishing.



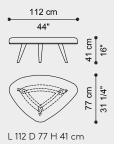
CAMBERWELL POUFS



DIMENSIONS

POUF

F.CAM.561.A



LEGS



Black Lacquered

PROFILE / TIPS

WOOD



Brushed Bronze Lacquered

UPHOLSTERY

(see the complete collections at the end of catalogue)

♪

FABRIC

LEATHER →

CAMBERWELL POUFS



RELATED PRODUCTS



CAMBERWELL LOW TABLES





KING'S CROSS **POUFS**



DESCRIPTION

Structure in beech wood and foam. Upholstery in fabric or leather from the collection. Base in wood with Black Lacquered finishing.



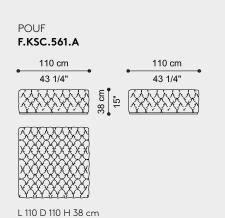


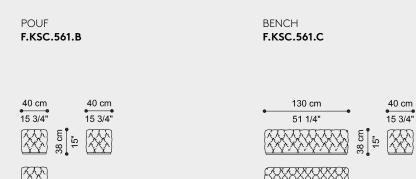


KING'S CROSS POUFS



DIMENSIONS





L 130 D 40 H 38 cm

L 40 D 40 H 38 cm

BASE

WOOD



Black Lacquered

UPHOLSTERY	(see the complete collections at the end of catalogue)
FABRIC	-
LEATHER	÷

KING'S CROSS POUFS



RELATED PRODUCTS



KING'S CROSS SOFA







MINI POUFS



DESCRIPTION

Structure in shaped multilayer wood panels, padded in polyurethane foam and Dacron. Legs in solid beech wood with retractable pins.

Seat and legs upholstered in fabric or leather from the collection.

Seat with decorative stitching.







DIMENSIONS

BENCH

F.MIN.561.C

121 cm
45 cm
17 3/4"

40 cm
15 3/4"

15 3/4"

15 3/4"

L 121 D 45 H 41 cm

UPHOLSTERY (see the complete collections at the end of catalogue)

FABRIC
LEATHER








ROWE POUFS



DESCRIPTION

Structure in beech wood and foam. Upholstery in fabric or leather from the collection. Legs in metal with Brushed Bronze finishing.



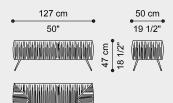




DIMENSIONS

BENCH

F.ROW.561.B



L 127 D 50 H 47 cm

LEGS

METAL



Brushed Bronze

UPHOLSTERY	(see the complete collections at the end of catalogue)

FABRIC	♪
LEATHER	♪





ROWE_2.0 POUFS



DESCRIPTION

Structure in beech wood and foam. Upholstery in fabric or leather from the collection. Legs in metal with Brushed Bronze finishing.





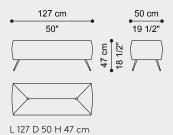
ROWE_2.0 POUES



DIMENSIONS

BENCH

F.RO2.561.B



LEGS

METAL



Brushed Bronze

UPHOLSTERY (see the complete collections at the end of catalogue)

FABRIC →

LEATHER →





CAMBERWELL LOW TABLES



DESCRIPTION

Curved top in Tay wood Veneered dyed Smokey Grey, marble or onyx from the collection. Profile in MDF with Brushed Bronze lacquered finishing.

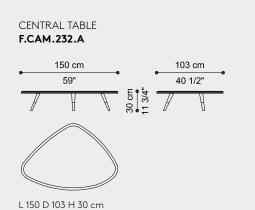
Conical legs in solid beech wood with Black lacquered finishing and tips with Brushed Bronze lacquered finishing.

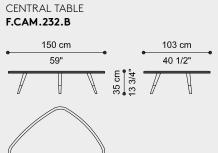


CAMBERWELL LOW TABLES

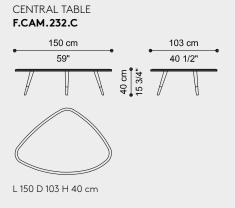


DIMENSIONS






L 150 D 103 H 35 cm



LEGS PROFILE / TIPS



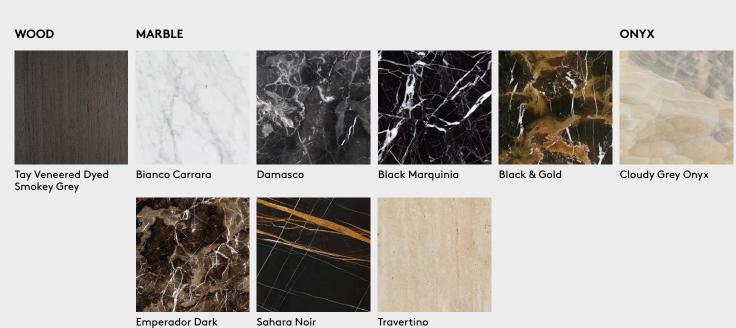






Lacquered

TOP



CAMBERWELL LOW TABLES



RELATED PRODUCTS



CAMBERWELL POUFS





CHAMBERSLOW TABLES



DESCRIPTION

Structure in solid beech wood dyed Smokey Grey.

Top in multilayer poplar wood covered in Saddle Leather from the collection.



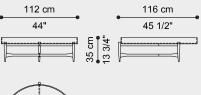
CHAMBERS LOW TABLES



DIMENSIONS

CENTRAL TABLE

F.CHB.232.A

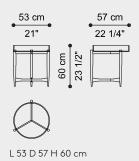




L 112 D 116 H 35 cm

SIDE TABLE

F.CHB.231.A



STRUCTURE

WOOD



Beech Wood Dyed Smokey Grey

TOP COVERING

SADDLE LEATHER







Tan Dark Brown

Black







DOPPLER LOW TABLES



DESCRIPTION

Structure in metal with Black (matt) finishing.

Top in multilayer wood with Tay Veneered dyed Smokey Grey finishing.



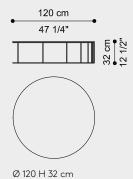
DOPPLER LOW TABLES



DIMENSIONS

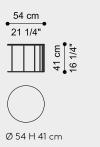
CENTRAL TABLE

F.DOP.232.A



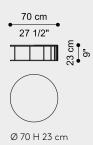
CENTRAL TABLE

F.DOP.232.C



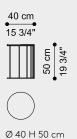
CENTRAL TABLE

F.DOP.232.B



SIDE TABLE

F.DOP.231.A



STRUCTURE


METAL



Black (matt)

TOP

WOOD



Tay Veneered Dyed Smokey Grey

DOPPLER LOW TABLES



RELATED PRODUCTS



DOPPLER CONSOLES





DOYLELOW TABLES



DESCRIPTION

Metal structure with articulated arms in Brushed Bronze finishing. Tops in metal with different finishings from the collection.



DOYLE LOW TABLES

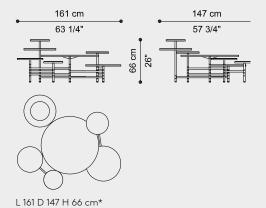


DIMENSIONS

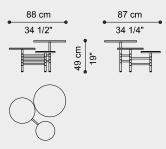
*Dimensions vary according to the degree of opening.

CENTRAL TABLE

F.DOE.232.A

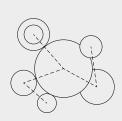


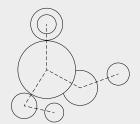
SIDE TABLE **F.DOE.231.A**

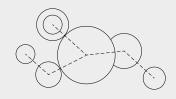


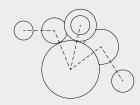
L 88 D 87 H 49 cm*

CENTRAL TABLE POSITIONING EXAMPLES









STRUCTURE

METAL



Brushed Bronze

TOP

METAL







Black Chrome



Chrome



Gold



Bronzed Brass



Brushed Bronze



Brushed Dark Bronze








ECHO PARK LOW TABLES



DESCRIPTION

Structure in extra clear glass. Top and sides with Pied De Poule decoration. Base in metal with Brushed Bronze finishing.



ECHO PARK LOW TABLES


Extra Clear Glass



DIMENSIONS		
SIDE TABLE F.ECP.231.A		
40 cm 15 3/4" 15 3/4" 15 3/4"		
L 40 D 40 H 50 cm		
L 40 D 40 H 30 CH		
STRUCTURE	BASE	
GLASS	METAL	

Brushed Bronze





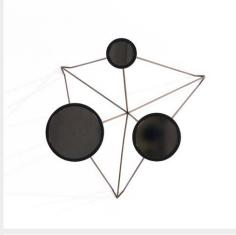
EFFIEL LOW TABLES



DESCRIPTION

Structure in metal with Brushed Bronze finishing. Tops in wood with Black lacquered finishing and Bronzed or Smoked mirror.







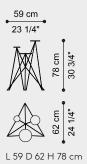
EFFIEL LOW TABLES



DIMENSIONS

SIDE TABLE

F.EFF.231.A



STRUCTURE

METAL



Brushed Bronze

TOP

WOOD



Black Lacquered

MIRROR







Smoked Mirror






FITZROY LOW TABLES



DESCRIPTION

Structure in open-pore Travertino marble or Sahara Noir marble. Structural bars in matt brass. Coupled glass tops (Clear + Smoked) with GF logo.

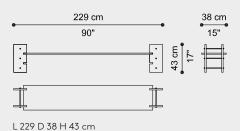


FITZROY LOW TABLES



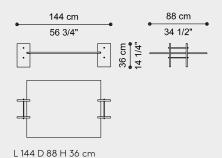
DIMENSIONS

CENTRAL TABLE F.FIT.232.B



CENTRAL TABLE

F.FIT.232.A



STRUCTURE

MARBLE

Travertino





Sahara Noir

SHELVES

COUPLED GLASS



Clear Glass Smoked Glass

RELATED PRODUCTS



FITZROY BOOKCASES





FLAIR LOW TABLES



DESCRIPTION

Structure in wood covered in porcelain gres, Travertino or Calacatta Maximum finishing. Wooden base with Black lacquered finishing.



FLAIR LOW TABLES

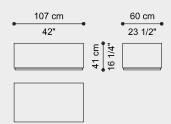


DIMENSIONS

CENTRAL TABLE F.FLA.232.A 180 cm 70 3/4" 120 cm 47 1/4"

L 180 D 120 H 34 cm

SIDE TABLE F.FLA.231.A



L 107 D 60 H 41 cm

STRUCTURE

PORCELAIN GRES






Travertino

Calacatta Maximum

BASE

WOOD



Black Lacquered





GRACIALOW TABLES



DESCRIPTION

Structure in metal with Brushed Bronze finishing. Base in wood with Black lacquered finishing.



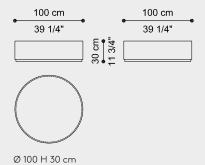
GRACIALOW TABLES



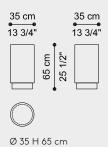
DIMENSIONS

CENTRAL TABLE

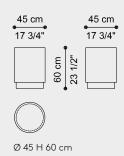
F.GRA.232.A



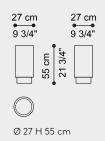
SIDE TABLE **F.GRA.231.B**



SIDE TABLE **F.GRA.231.C**



SIDE TABLE **F.GRA.231.A**



BASE

WOOD



Black Lacquered

STRUCTURE

METAL



Brushed Bronze






JENGALOW TABLES



DESCRIPTION

Structure in Bronzed and Clear glass or Smoked and Satin glass. Tips in Brushed Bronze finishing.



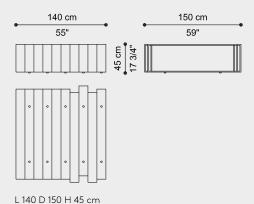
JENGA LOW TABLES



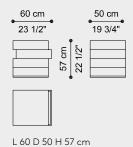
DIMENSIONS

CENTRAL TABLE

F.JEN.232.A



SIDE TABLE F.JEN.231.A



STRUCTURE

GLASS



Glass



Smoked Glass

Glass

TIPS

METAL



Brushed Bronze

JENGALOW TABLES



RELATED PRODUCTS



JENGACONSOLES





KENSINGTON_2.0 LOW TABLES



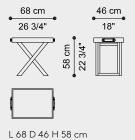
DESCRIPTION

Structure in beech wood covered in leather from the collection. Tray in multilayer poplar covered in Saddle leather from the collection. Two handles in matching Saddle leather.

DIMENSIONS

SIDE TABLE

F.KE2.231.A



STRUCTURE COVERING

(see the complete collections at the end of catalogue)

LEATHER




TOP COVERING / HANDLES

SADDLE LEATHER







Dark Brown

Black








LOWERYLOW TABLES



DESCRIPTION

Structure and upper top in iron with Black (glossy) finishing. Lower top in iron in the finishings from the collection (as indicated).



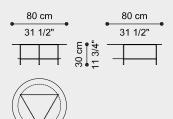
LOWERY LOW TABLES



DIMENSIONS

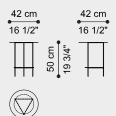
CENTRAL TABLE

F.LOW.232.A



Ø 80 H 30 cm

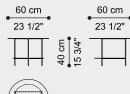
SIDE TABLE **F.LOW.231.B**



Ø 42 H 50 cm

SIDE TABLE

F.LOW.231.C

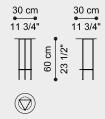




Ø 60 H 40 cm

SIDE TABLE

F.LOW.231.A



Ø 30 H 60 cm

LOWERY LOW TABLES



STRUCTURE / UPPER TOP

METAL




Black (glossy)

LOWER TOP

METAL







MATRIX LOW TABLES



DESCRIPTION

Varnished steel square tubular structure, welded and joined with retractable pins, in Black Chrome finishing.

Moveable table tops in MDF, covered in Saddle leather from the collection, with visible tone on tone stitching in nylon thread, or finished in Tay Veneered dyed Smokey Grey.



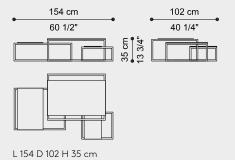
MATRIX LOW TABLES



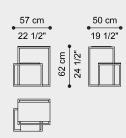
DIMENSIONS

CENTRAL TABLE

F.MTX.232.A



SIDE TABLE **F.MTX.231.A**



L 57 D 50 H 62 cm

STRUCTURE

METAL



Black Chrome

TOP


WOOD



Tay Veneered Dyed Smokey Grey

SADDLE LEATHER







Dark Brown Black

RELATED PRODUCTS



MATRIX BOOKCASES





MOSS LOW TABLES



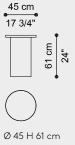
DESCRIPTION

Structure in metal with Black (matt) / Brushed Bronze / Brushed Dark Bronze / Black Chrome finishing.

DIMENSIONS

SIDE TABLE

F.MOS.231.A



STRUCTURE

METAL









NORREBRO LOW TABLES



DESCRIPTION

Structure in metal with Brushed Bronze, Black (matt) or Black Chrome finishing. Top in marble or onyx from the collection or in wood with Tay Veneered dyed Smokey Grey finishing.







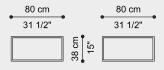
NORREBRO LOW TABLES



DIMENSIONS



F.NRR.232.B

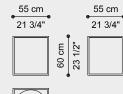




L 80 D 80 H 38 cm

SIDE TABLE

F.NRR.231.A






L 55 D 55 H 60 cm

STRUCTURE

METAL







Brushed Bronze Black (matt)

Black Chrome

TOP

WOOD



Tay Veneered Dyed Smokey Grey

MARBLE



Bianco Carrara



Damasco



Black Marquinia



nia Black & Gold



ONYX

Cloudy Grey Onyx



Emperador Dark



Sahara Noir



Travertino





QUEENSLOW TABLES



DESCRIPTION

Structure and top in metal with Brushed Bronze, Black Chrome or Black (matt) finishing. Base in Bianco Carrara marble, Black Marquinia marble or Travertino marble.



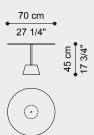
QUEENSLOW TABLES



DIMENSIONS

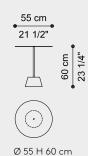
SIDE TABLE

F.QEE.231.C



SIDE TABLE

F.QEE.231.B



SIDE TABLE





STRUCTURE

Ø 70 H 45 cm

METAL







Brushed Bronze

Black Chrome

Black (matt)

BASE

MARBLE







Bianco Carrara

Black Marquinia

Travertino





SANDLOW TABLES



DESCRIPTION

Structure in metal with Brushed Bronze or Black Chrome finishing.





SANDLOW TABLES



DIMENSIONS

SIDE TABLE

F.SAD.231.A







Ø 46 H 53 cm

STRUCTURE

METAL





Brushed Bronze

Black Chrome







SEATTLELOW TABLES



DESCRIPTION

Frame in calendered sheet iron with Black (matt) finishing or covered in Saddle leather from the collection. Shaped toulipier solid wood tray dyed Smokey Grey.



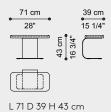




DIMENSIONS

SIDE TABLE

F.SEA.231.A



FRAME TRAY

METAL SADDLE LEATHER





Dark Brown





RELATED PRODUCTS



SEATTLE SOFAS/ARMCHAIRS





TIMES SQUARE LOW TABLES



DESCRIPTION

Structure in iron with Brushed Bronze or Black (matt) finishing.

Square or triangular top in brass with Bronzed Brass finishing, or in iron with Black (matt) finishing.



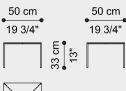
TIMES SQUARE LOW TABLES



DIMENSIONS

CENTRAL TABLE MODULAR - SQUARE

F.TIM.232.A

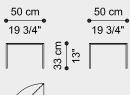


X

L 50 D 50 H 33 cm

CENTRAL TABLE MODULAR - TRIANGULAR

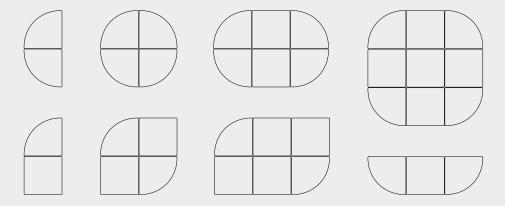
F.TIM.232.B





L 50 D 50 H 33 cm

SUGGESTED COMBINATIONS



STRUCTURE / TOP

METAL









DOPPLER CONSOLES



DESCRIPTION

Structure in metal with Black (matt) finishing.

Top in multilayer wood with Tay Veneered dyed Smokey Grey finishing.



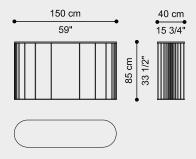
DOPPLERCONSOLES



DIMENSIONS

CONSOLE

F.DOP.541.A



L 150 D 40 H 85 cm

STRUCTURE

METAL



Black (matt)

TOP

WOOD



Tay Veneered Dyed Smokey Grey

RELATED PRODUCTS



DOPPLER LOW TABLES







JENGACONSOLES



DESCRIPTION

Structure in Bronzed and Clear glass or Smoked and Satin glass. Tips in Brushed Bronze finishing.





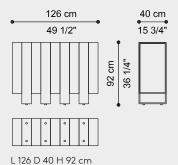




DIMENSIONS

CONSOLE

F.JEN.541.A



STRUCTURE

GLASS



TIPS

METAL



Brushed Bronze





RELATED PRODUCTS



JENGA LOW TABLES







MAYFAIR CONSOLES



DESCRIPTION

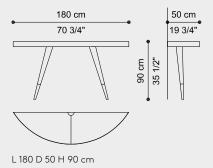
Structure in beech wood. Top in marble from the collection or in wood with Tay Veneered dyed Smokey Grey finishing with metal profile in Brushed Bronze finishing.

Legs in Black lacquered finishing with tips in Brushed Bronze lacquered finishing.

DIMENSIONS

CONSOLE

F.MAF.541.A



TOP **TOP PROFILE**

MARBLE










Smokey Grey

WOOD

WOOD



METAL





LEGS

TIPS

WOOD

Sahara Noir* Travertino





*OPTIONAL FOR SAHARA NOIR MARBLE TOP

POLYESTER FINISH F.MAF.802.AXX

Emperador Dark

Black Lacquered

Lacquered

MAYFAIR CONSOLES



RELATED PRODUCTS



MAYFAIR DINING TABLES





GLASGOWDINING TABLES




DESCRIPTION

Structure in aluminium with Brushed Bronze finishing.

Coupled glass top (Clear + Smoked) and decorative ropes (Black or Champagne colour). Details in Brushed Bronze finishing.

Optional Lazy Susan in aluminium with Brushed Bronze finishing for the round model.



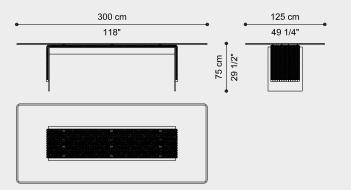
GLASGOWDINING TABLES



DIMENSIONS



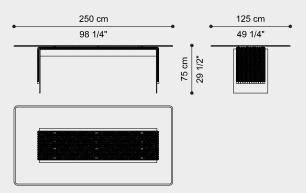
F.GLA.124.A



L 300 D 125 H 75 cm

DINING TABLE

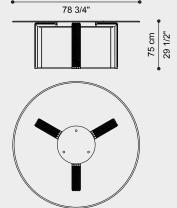
F.GLA.124.B



L 250 D 125 H 75 cm



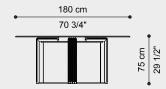
F.GLA.121.A



200 cm

Ø 200 H 75 cm

DINING TABLE F.GLA.121.B

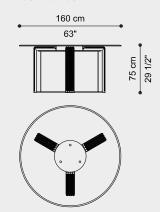




Ø 180 H 75 cm

DINING TABLE

F.GLA.121.C

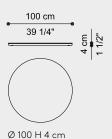


Ø 160 H 75 cm

OPTIONAL FOR ROUND MODEL

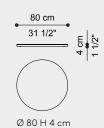
LAZY SUSAN

F.LZS.851.ALX



LAZY SUSAN

F.LZS.851.BLX



LAZY SUSAN

F.LZS.851.CLX



GLASGOWDINING TABLES



STRUCTURE / DETAILS

TOP

METAL



Brushed Bronze

COUPLED GLASS



Clear Smoked Glass Glass

ROPES





Black

Champagne






MAYFAIR DINING TABLES



DESCRIPTION

Structure in beech wood with top in marble from the collection or in wood with Tay Veneered dyed Smokey Grey finishing with profile in metal in Brushed Bronze finishing. Legs in Black lacquered finishing with tips in Brushed Bronze lacquered finishing. Optional Lazy Susan in aluminium with Brushed Bronze finishing for the round model.



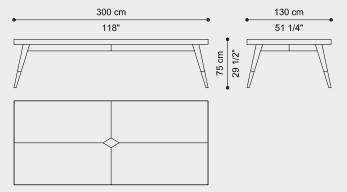
MAYFAIR DINING TABLES



DIMENSIONS



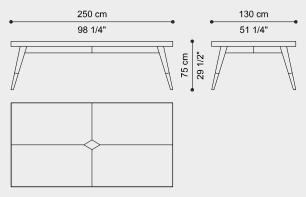
F.MAF.121.B



L 300 D 130 H 75 cm

DINING TABLE

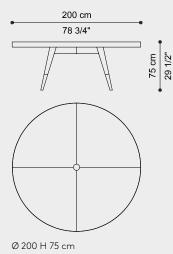
F.MAF.121.C



L 250 D 130 H 75 cm

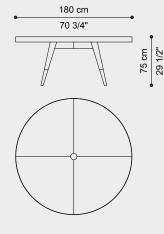
DINING TABLE

F.MAF.124.A





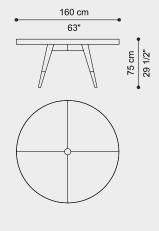
F.MAF.124.B



Ø 180 H 75 cm

DINING TABLE

F.MAF.121.A

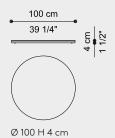


Ø 160 H 75 cm

OPTIONAL FOR ROUND MODEL

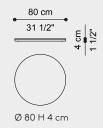
LAZY SUSAN

F.LZS.851.ALX



LAZY SUSAN

F.LZS.851.BLX



LAZY SUSAN

F.LZS.851.CLX



MAYFAIR DINING TABLES



TOP

TOP PROFILE LAZY SUSAN

MARBLE



Bianco Carrara



Damasco



Black Marquinia



Black & Gold



Tay Veneered Dyed Smokey Grey



Brushed Bronze



Emperador Dark



Sahara Noir*



Travertino

LEGS

WOOD

TIPS

WOOD





Black Lacquered



Brushed Bronze Lacquered

* OPTIONAL FOR SAHARA NOIR MARBLE TOP

POLYESTER FINISH MODEL L 300 cm **F.MAF.801.AXX**

POLYESTER FINISH MODEL L 250 cm **F.MAF.801.BXX**

POLYESTER FINISH MODEL Ø 200 cm **F.MAF.801.AXX**

POLYESTER FINISH MODEL Ø 180 cm **F.MAF.801.BXX**

POLYESTER FINISH MODEL Ø 160 cm **F.MAF.801.CXX**

RELATED PRODUCTS



MAYFAIR CONSOLES





ROCKEFELLER DINING TABLES



DESCRIPTION

Honeycomb top in solid fir wood and MDF with internal reinforcement made of corrugated cardboard in rigid honeycomb and tubular iron reinforcements.

Upper part of the top in Tay Veneered dyed Smokey Grey finishing with 4/4 inlay. Lower part of the top with matt Black lacquered finishing. Iron spacers supporting the top in the finishings from the collection.

Legs in marble Travertino or Sahara Noir.



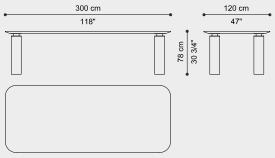
ROCKEFELLER DINING TABLES



DIMENSIONS

DINING TABLE

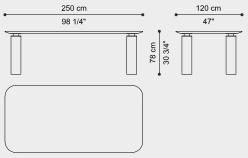
F.ROC.124.A



L 300 D 120 H 78 cm

DINING TABLE

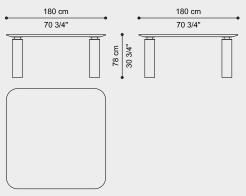
F.ROC.124.B



L 250 D 120 H 78 cm

DINING TABLE

F.ROC.122.A



L 180 D 180 H 78 cm

ROCKEFELLER DINING TABLES



UPPER TOP

LOWER TOP

WOOD



Tay Veneered Dyed Smokey Grey

WOOD



Black Lacquered

TOP SPACERS

METAL



Black



Black Chrome



Chrome



Gold



Bronzed Brass



Brushed Bronze



Brushed Dark Bronze

LEGS

MARBLE





Travertino

Sahara Noir





WYNWOOD DINING TABLES




DESCRIPTION

Structure in solid beech wood dyed Smokey Grey, shaped with variable section by CNC technology, with irregular curves and finger joints, assembled with retractable pins.

Base and top with inserts in laser-cut mirror in any color from the collection or in leather or eco-leather from the collection, fixed to a reticulated structure with concealed hooks.

Central part of the top in multilayer wood, finished in Tay Veneered dyed Smokey Grey with 4/4 inlay only for round version.



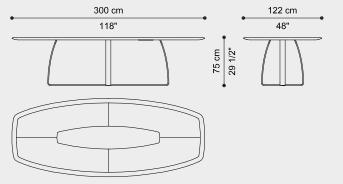
WYNWOOD DINING TABLES



DIMENSIONS

DINING TABLE

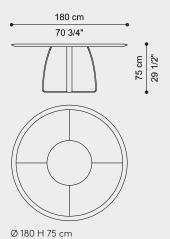
F.WYN.123.B



L 300 D 122 H 75 cm

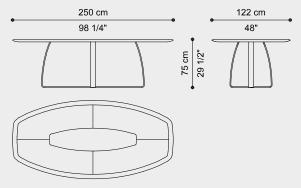
DINING TABLE

F.WYN.121.B



DINING TABLE

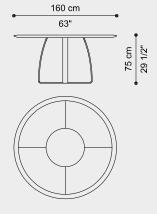
F.WYN.123.C



L 250 D 122 H 75 cm

DINING TABLE

F.WYN.121.C



Ø 160 H 75 cm

WYNWOOD DINING TABLES



STRUCTURE / TOP CENTRAL PART

WOOD



Beech Wood Dyed Smokey Grey

TOP / BASE INSERTS

MIRROR





LEATHER / ECO-LEATHER

Ð

(see the complete collections at the end of catalogue)

Natural Mirror

Bronzed Mirror

Smoked Mirror

RELATED PRODUCTS







WYNWOOD MIRRORS





EFFIMERA CHAIRS



DESCRIPTION

Structure in metal and foam, with Black (matt), Brushed Bronze or Black Chrome finishing. Upholstery in fabric or leather from the collection.



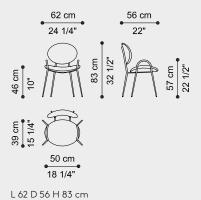
EFFIMERA CHAIRS



DIMENSIONS

CHAIR

F.EFE.132.A



STRUCTURE

METAL







Brushed Bronze

Black Chrome

Black (matt)

UPHOLSTERY

(see the complete collections at the end of catalogue)

FABRIC

Ð

LEATHER

 \Rightarrow






HARLEM CHAIRS



DESCRIPTION

Structure in solid beech wood dyed Smokey Grey, with turned legs that connect the seat to the backrest with concealed pins.

Seat and backrest in expansive polyurethane foam. Upholstery in fabric or leather from the collection.





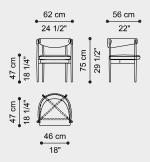
HARLEM CHAIRS



DIMENSIONS

CHAIR

F.HAL.132.A



L 62 D 56 H 75 cm

STRUCTURE

WOOD



Beech Wood Dyed Smokey Grey

UPHOLSTERY	(see the complete collections
	at the end of catalogue)

FABRIC →

LEATHER →







LOOP **CHAIRS**



DESCRIPTION

Structure in beech wood and foam. Upholstery in fabric or leather from the collection. Frame in metal. Arms and front legs in rope, col. Black or Champagne. Back legs in wood with Black lacquered finishing.







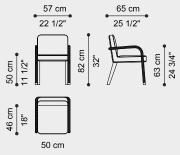




DIMENSIONS

CHAIR WITH ARMRESTS

F.LOO.132.A



L 57 D 65 H 82 cm

FRONT LEGS

ROPES





Black

Champagne

BACK LEGS

WOOD



Black Lacquered

UPHOLSTERY

(see the complete collections at the end of catalogue)

FABRIC



LEATHER

 \rightarrow







RIO CHAIRS



DESCRIPTION

Structure in solid beech wood and foam. Upholstery in fabrics or leather from the collection. Embroidered GF logo in contrasting colour on the rear back included.

Legs in beech wood dyed Smokey Grey. Decorative elements in Black Chrome finishing.



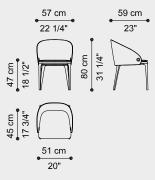
RIO CHAIRS



DIMENSIONS

CHAIR

F.RIO.132.A



L 57 D 59 H 80 cm

LEGS

WOOD



Beech Wood Dyed Smokey Grey

DECORATIVE ELEMENTS

METAL



Black Chrome

UPHOLSTERY (see the complete collections at the end of catalogue)

FABRIC →

LEATHER →





WYNWOOD CHAIRS



DESCRIPTION

Structure in solid beech wood dyed Smokey Grey, shaped with variable section, irregular curves and finger joints with CNC technology, installed onto a panel with retractable pins.

Seat frame with panels in curved multilayer wood and interwoven elastic belts, padded with polyurethane foam and dacron, covered in fabric or leather from the collection. Back panel in curved multilayer wood, padded with polyurethane foam and covered in fabric or leather from the collection.

For version with arms, armrests in solid beech wood dyed Smokey Grey, shaped with variable section and irregular curves with CNC technology, installed onto a structure with shaped finger joint.







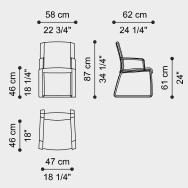
WYNWOOD CHAIRS



DIMENSIONS

CHAIR WITH ARMRESTS

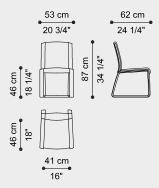
F.WYN.132.A



L 58 D 62 H 87 cm

CHAIR


F.WYN.131.A



L 53 D 62 H 87 cm

STRUCTURE

WOOD



Beech Wood Dyed Smokey Grey

UPHOLSTERY (see the complete collections at the end of catalogue)

FABRIC →

LEATHER →

WYNWOOD CHAIRS











DESCRIPTION

Structure in wood, Tay Veneered dyed Smokey Grey. Front doors in wood, Tay Veneered dyed Smokey Grey. Optional element of left door in marble.

Internal structure in wood, Tay Veneered dyed Smokey Grey and anthracite microfiber. Shelves in glass, inner back in Natural mirror. Led lighting included on the sides.

Base in metal with Brushed Bronze or Black Chrome finishing. Handles in Black metal and Dark Brown saddle leather.



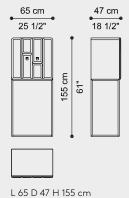




DIMENSIONS

BAR CABINET

F.FIV.115.A



2 00 2 17 11 100 011

OPTIONAL

FRONT PANEL IN MARBLE FROM THE COLLECTION UPPER RIGHT ELEMENT OF LEFT DOOR

F.FIV.801.CXX





STRUCTURE / DOORS

WOOD



Tay Veneered Dyed Smokey Grey

BASE

METAL



Brushed Bronze Black Chrome

OPTIONAL UPPER RIGHT ELEMENT OF LEFT DOOR

MARBLE



Bianco Carrara



Damasco



Black Marquinia



Black and Gold



Emperador Dark




Sahara Noir



Travertino

HANDLES

METAL + SADDLE LEATHER



Black

Dark Brown

INNER BACK

MIRROR



Natural Mirror







FIVE POINTS
DAY STORAGE UNITS

FIVE POINTS DAY STORAGE UNITS







DESCRIPTION

Structure in wood, Tay Veneered dyed Smokey Grey. Front drawers and curved doors in wood, Tay Veneered dyed Smokey Grey. Optional front drawers in marble.

Internal structure and shelves covered with anthracite microfiber.

Base in metal with Brushed Bronze or Black Chrome finishing. Handles in Black metal and Dark Brown Saddle leather.





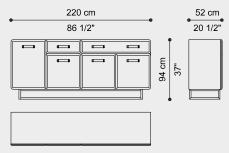




DIMENSIONS

SIDEBOARD

F.FIV.114.B



L 220 D 52 H 94 cm

OPTIONAL

FRONT PANEL IN MARBLE FROM THE COLLECTION SET OF TWO FRONTS (SMALL + LARGE DRAWERS)

F.FIV.801.AXX





STRUCTURE / DOORS

WOOD




Tay Veneered Dyed Smokey Grey

BASE

METAL



Brushed Bronze



Black Chrome

OPTIONAL DRAWERS FRONT

MARBLE



Bianco Carrara



Damasco



Black Marquinia



Black and Gold



Emperador Dark




Sahara Noir



Travertino

HANDLES

METAL + SADDLE LEATHER



Black

Dark Brown







FIVE POINTS
DAY STORAGE UNITS

FIVE POINTS DAY STORAGE UNITS








DESCRIPTION

Structure in wood, Tay Veneered dyed Smokey Grey. Front drawers in wood, Tay Veneered dyed Smokey Grey. Shelf in smoked glass.

Optional front small drawer in marble.

Internal structure covered with anthracite microfiber.

Base in metal with Brushed Bronze or Black Chrome finishing. Handles in Black metal and Dark Brown saddle leather.

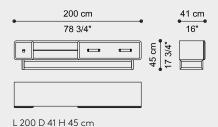




DIMENSIONS

TV HOLDER

F.FIV.242.A



OPTIONAL

FRONT PANEL IN MARBLE FROM THE COLLECTION ONE FRONT (SMALL LEFT DOOR)

F.FIV.801.BXX





STRUCTURE / DOOR / DRAWER

BASE

WOOD




Tay Veneered Dyed Smokey Grey

METAL







Black Chrome

OPTIONAL DOOR FRONT

MARBLE



Bianco Carrara



Damasco



Black Marquinia



Black and Gold



Emperador Dark



Sahara Noir




Travertino

HANDLES

SHELF

GLASS

METAL + SADDLE LEATHER



Black

Dark Brown



Smoked Glass







FIVE POINTS
DAY STORAGE UNITS

FIVE POINTS DAY STORAGE UNITS








DESCRIPTION

Structure in multilayer wood with Tay Veneered dyed Smokey Grey finishing, assembled at 45° with 25 x 10 mm tubular insert in aluminium varnished with Black Chrome or Brushed Bronze finishing, with retractable handles and pins.

Drawers in multilayer wood with Tay Veneered dyed Smokey Grey. Drawers rails with soft closing. Handles in aluminium varnished with Black Chrome or Brushed Bronze finishing.

Back in multilayer wood, covered in anthracite microfibre.

Base in matt Black lacquered multilayer wood.

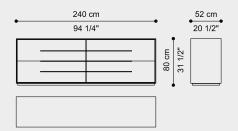




DIMENSIONS

SIDEBOARD

F.NOS.114.A



L 240 D 52 H 80 cm

STRUCTURE

WOOD



Tay Veneered Dyed Smokey Grey **BASE**

WOOD



Black Lacquered (matt)

INSERTS / HANDLES

METAL



Brushed Bronze



Black Chrome



NEW ORLEANSDAY STORAGE UNITS







DESCRIPTION

Structure in multilayer wood with Tay Veneered dyed Smokey Grey finishing, assembled at 45° with 25 x 10 mm tubular insert in aluminium varnished with Black Chrome or Brushed Bronze finishing, with retractable handles and pins.

Doors in 8 mm thick Smoked or Bronzed tempered glass. Handles in aluminium with Black Chrome or Brushed Bronze finishing.

Backrest in multilayer wood. Internal covering in Calacatta Maximum or Travertino porcelain gres or Bronzed / Smoked mirror and back in anthracite microfibre.

Internal lighting system with activation through motion sensor located on the left side of the base controlling the switching on of natural LED lighting.

Base in matt Black lacquered multilayer wood.



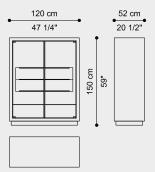




DIMENSIONS

SHOWCASE

F.NOS.112.A



L 120 D 52 H 150 cm

STRUCTURE


BASE

INSERTS / HANDLES

WOOD



Tay Veneered Dyed Smokey Grey WOOD



Black Lacquered (matt)

METAL



Brushed Bronze

MIRROR




Black Chrome

DOORS

INTERNAL COVERING

GLASS

Bronzed Glass



Smoked Glass

PORCELAIN GRES

Calacatta Maximum



Travertino



Bronzed Mirror



Smoked Mirror





NEW ORLEANSDAY STORAGE UNITS







DESCRIPTION

Structure in multilayer wood with Tay Veneered dyed Smokey Grey finishing. Wooden handles. Inside covered in mirror and metal profiles with Gold finishing.

Central band in wood with Brushed Bronze lacquered finishing. Internal LED light on opening.

Legs in Black lacquered finishing with tips in Brushed Bronze lacquered finishing.





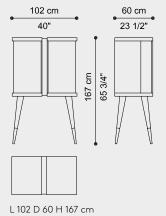




DIMENSIONS

BAR CABINET

F.SEN.115.A



STRUCTURE

WOOD



Tay Veneered Dyed Smokey Grey




CENTRAL BAND / TIPS

Brushed Bronze Lacquered

LEGS

WOOD



Black Lacquered



Brushed Bronze Lacquered

INTERNAL COVERING

MIRROR



Natural Mirror





SEANDAY STORAGE UNITS







DESCRIPTION

Structure in multilayer wood with Tay Veneered dyed Smokey Grey finishing. Doors and shelves in Smoked glass. Wooden handles. Back covered in Calacatta Maximum porcelain gres.

Base and central band in wood with Brushed Bronze lacquered finishing. Internal LED spotlights.



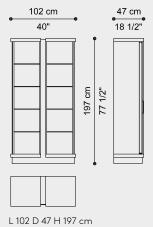




DIMENSIONS

SHOWCASE

F.SEN.112.A



STRUCTURE

WOOD



Tay Veneered Dyed Smokey Grey

DOORS / SHELVES

GLASS



Smoked Glass

CENTRAL BAND / BASE

WOOD



Brushed Bronze Lacquered

BACKREST

PORCELAIN GRES



Calacatta Maximum

SEANDAY STORAGE UNITS



RELATED PRODUCTS



SEANDAY STORAGE UNITS





FITZROY BOOKCASES



DESCRIPTION

Structure in open-pore Travertino marble or Sahara Noir marble. Structural bars in matt brass. Coupled glass shelves (Clear + Smoked) with GF logo.







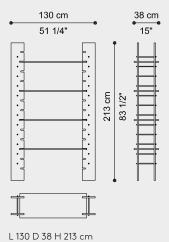
FITZROY BOOKCASES



DIMENSIONS

BOOKCASE

F.FIT.241.A



STRUCTURE

MARBLE



Travertino

Sahara Noir

SHELVES

COUPLED GLASS



Clear Glass Smoked Glass

RELATED PRODUCTS



FITZROY LOW TABLES





MACKINTOSH BOOKCASES



DESCRIPTION

Bookcase with 25 \times 25 mm square tubular structure in metal with Brushed Bronze or Black Chrome finishing.

Base in multilayer wood with Tay Veneered dyed Smokey Grey finishing.

Cubes in multilayer wood with Tay Veneered dyed Smokey Grey finishing, with different dimensions and distances.



MACKINTOSH BOOKCASES



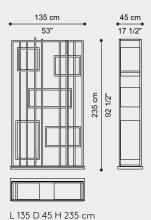
DIMENSIONS

BOOKCASE STRUCTURE (A)

F.MKT.241.A

SET OF 5 CUBIC SHELVES + BASE (B)

F.MKT.243.A



IMPORTANT NOTE

BOOKCASE COMPOSED BY TWO ELEMENTS:

- (A) STRUCTURE
- (B) 5 CUBIC SHELVES + BASE

BOTH ELEMENTS SHALL BE SELECTED TOGETHER TO COMPOSE ONE FULL BOOKCASE.

STRUCTURE

METAL



Black Chrome



Brushed Bronze

CUBIC SHELVES / BASE

WOOD



Tay Veneered Dyed Smokey Grey





MATRIX BOOKCASES



DESCRIPTION

Structure in iron with Brushed Bronze or Black Chrome finishing.

Shelves in Tay Veneered Dyed Smokey Grey finishing or covered in Saddle Leather from the collection.



MATRIX BOOKCASES



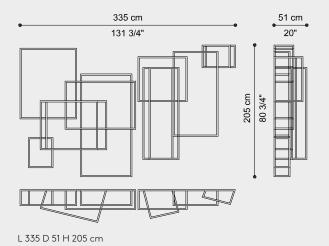
DIMENSIONS

BOOKCASE STRUCTURE (A)

F.MTX.241.A

17 SHELVES SET (B)

F.MTX.243.A



IMPORTANT NOTE

BOOKCASE COMPOSED BY TWO ELEMENTS:

- (A) STRUCTURE
- (B) 17 SHELVES SET

BOTH ELEMENTS SHALL BE SELECTED TOGETHER TO COMPOSE ONE FULL BOOKCASE.

STRUCTURE

METAL



Black Chrome

Brushed Bronze

SHELVES

WOOD

SADDLE LEATHER



Tay Veneered Dyed Smokey Grey



Tan



Dark Brown



Black



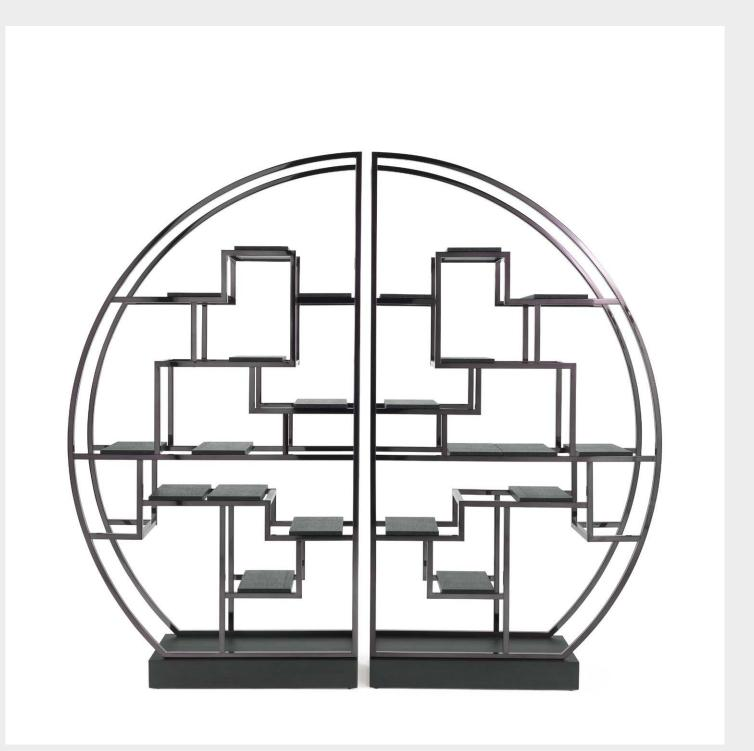


RELATED PRODUCTS



MATRIX LOW TABLES





PSYCOBOOKCASES




DESCRIPTION

Structure in iron with Brushed Bronze or Black Chrome finishing.

Shelves in Tay Veneered dyed Smokey Grey finishing or covered in Saddle leather from the collection.

Base in Tay Veneered dyed Smokey Grey finishing.







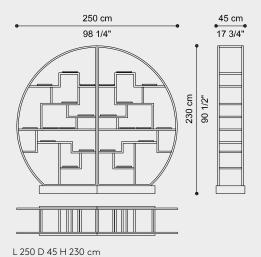
DIMENSIONS

BOOKCASE STRUCTURE (A)

F.PSY.241.A

SET OF 22 SHELVES + BASE (B)

F.PSY.243.A



IMPORTANT NOTE

BOOKCASE COMPOSED BY TWO ELEMENTS:

- (A) STRUCTURE
- (B) 22 SHELVES + BASE

BOTH ELEMENTS SHALL BE SELECTED TOGETHER

TO COMPOSE ONE FULL BOOKCASE.

STRUCTURE

METAL



Black Chrome



Brushed Bronze

BASE

WOOD



Tay Veneered Dyed Smokey Grey

SHELVES

WOOD

SADDLE LEATHER



Tay Veneered Dyed Smokey Grey



Tan



Dark Brown



Black





BROADWAYBEDS



DESCRIPTION

Headboard in solid fir wood, curved multilayer poplar wood and padding in expansive polyurethane foam. Upholstery in fabric or leather from the collection with capitonné. Buttons covered in the same fabric or leather as the headboard.

Structural beams supporting the headboard in solid wood covered in fabric or leather from the collection.

Bed frame in solid fir wood and expansive polyurethane foam. Upholstery in fabric or leather from the collection.

Square section feet in steel, inclined and tapered, with Black Chrome finishing.







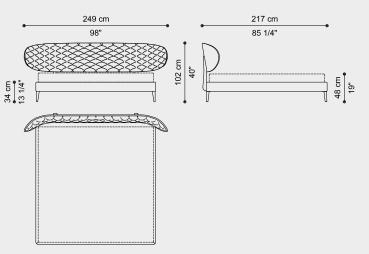
BROADWAYBEDS



DIMENSIONS

BED FOR MATTRESS 200 x 200 cm

F.BRO.312.B



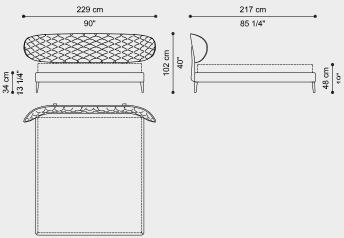
L 249 D 217 H 102 cm

KING SIZE BED FOR MATTRESS 193 x 203 cm

F.BRO.312.K

BED FOR MATTRESS 180 x 200 cm

F.BRO.312.A



L 229 D 217 H 102 cm

QUEEN SIZE BED FOR MATTRESS 153 x 203 cm

F.BRO.312.Q

FEET

METAL



Black Chrome

UPHOLSTERY (see the complete collections at the end of catalogue)

FABRIC → LEATHER → LEATHER

ACCESSORIES

(see the complete collections at the end of catalogue)

Ð

BEDCOVER SETS

DECORATIVE CUSHIONS →





CLAPTONBEDS



DESCRIPTION

Structure in beech wood and foam. Upholstery in fabric or leather from the collection. Feet in metal with Black Chrome finishing. Slatted bed base included. Mattress not included.







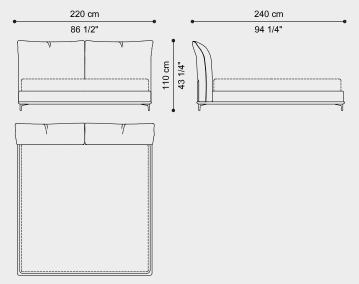
CLAPTON



DIMENSIONS

BED FOR MATTRESS 200 x 200 cm

F.CLP.312.B



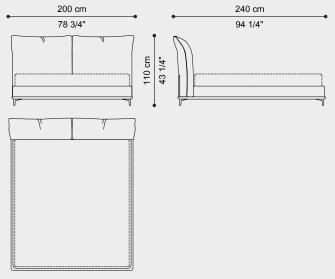
L 220 D 240 H 110 cm

KING SIZE BED FOR MATTRESS 193 x 203 cm

F.CLP.312.K

BED FOR MATTRESS 180 x 200 cm

F.CLP.312.A




L 200 D 240 H 110 cm

QUEEN SIZE BED FOR MATTRESS 153 x 203 cm

F.CLP.312.Q

FEET

METAL



Black Chrome

UPHOLSTERY (see the complete collections

FABRIC

ACCESSORIES (see the complete collections at the end of catalogue) at the end of catalogue) Ð Þ **BEDCOVER SETS** Ţ DECORATIVE CUSHIONS 🖒 **LEATHER**





HIGHLANDER BEDS



DESCRIPTION

Structure in beech wood and foam. Upholstery in fabric or leather from the collection. Feet in wood with Black lacquered finishing and tips in Brushed Bronze lacquered finishing. Mattress not included.







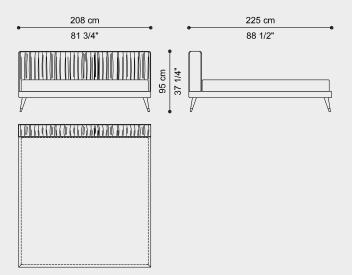
HIGHLANDER BFDS



DIMENSIONS

BED FOR MATTRESS 200 x 200 cm

F.HIG.312.B



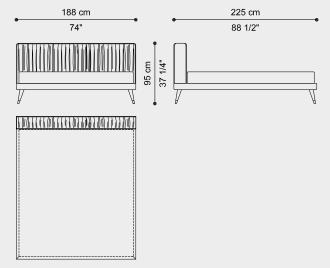
L 208 D 225 H 95 cm

KING SIZE BED FOR MATTRESS 193 x 203 cm

F.HIG.312.K

BED FOR MATTRESS 180 x 200 cm

F.HIG.312.A



L 188 D 225 H 95 cm

QUEEN SIZE BED FOR MATTRESS 153 x 203 cm

F.HIG.312.Q

FEET

WOOD



Black Lacquered

UPHOLSTERY (see the complete collections at the end of catalogue)

Þ **FABRIC** \Rightarrow **LEATHER**

TIPS

WOOD



Brushed Bronze Lacquered

ACCESSORIES

(see the complete collections at the end of catalogue)

BEDCOVER SETS

 $\stackrel{\frown}{\Box}$

DECORATIVE CUSHIONS →





MALCOLM BFDS



DESCRIPTION

Headboard composed of two volumes at different heights in solid fir wood, multilayer poplar wood and expansive polyurethane foam. External part upholstered in leather from the collection. Internal part upholstered in fabric or leather from the collection.

Bed frame in solid fir wood, Masonite, and expansive polyurethane foam. Upholstery in fabric or leather from the collection.

Optional underbed container with lifting mechanism.



MALCOLM BEDS



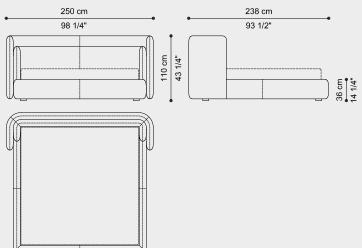
DIMENSIONS

BED FOR MATTRESS 200 x 200 cm EXTERNAL HEADBOARD (A)

F.MCM.315.B

BED FOR MATTRESS 200 x 200 cm INTERNAL HEADBOARD + BED FRAME (B)

F.MCM.316.B



L 250 D 238 H 110 cm

KING SIZE BED FOR MATTRESS 193 x 203 cm EXTERNAL HEADBOARD (A)

F.MCM.315.K

KING SIZE BED FOR MATTRESS 193 x 203 cm INTERNAL HEADBOARD + BED FRAME (B)

F.MCM.316.K

IMPORTANT NOTE

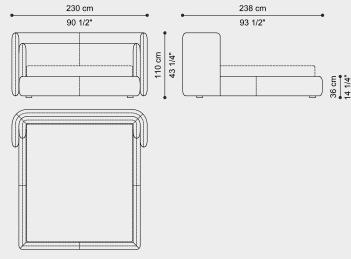
BED COMPOSED BY TWO ELEMENTS:
(A) EXTERNAL HEADBOARD
(B) INTERNAL HEADBOARD + BED FRAME
BOTH ELEMENTS SHALL BE SELECTED TOGETHER
TO COMPOSE ONE FULL BED.

BED FOR MATTRESS 180 x 200 cm EXTERNAL HEADBOARD (A)

F.MCM.315.A

BED FOR MATTRESS 180 x 200 cm INTERNAL HEADBOARD + BED FRAME (B)

F.MCM.316.A



L 230 D 238 H 110 cm

QUEEN SIZE BED FOR MATTRESS 153 x 203 cm EXTERNAL HEADBOARD (A)

F.MCM.315.Q

QUEEN SIZE BED FOR MATTRESS 153 x 203 cm INTERNAL HEADBOARD + BED FRAME (B)

F.MCM.316.Q

OPTIONAL

GF LOGO FOR BED

F.ACC.889.AXX

UNDERBED CONTAINER

F.ACC.891.AXX

UPHOLSTERY (see the complete collections at the end of catalogue)

FABRIC →

LEATHER →

ACCESSORIES

(see the complete collections at the end of catalogue)

BEDCOVER SETS

÷

DECORATIVE CUSHIONS →





WYNWOOD BEDS



DESCRIPTION

Headboard external structure in solid Beech Wood dyed Smokey Grey, shaped with variable section, irregular curves and finger joints, installed onto a panel with retractable pins. Headboard panel in curved multilayer wood padded with polyurethane foam and covered in fabric or leather from the collection.

Bed frame external structure in solid Beech Wood dyed Smokey Grey, shaped with variable section, irregular curves and finger joints, installed onto panels with retractable pins.

Bedframe panels in curved multilayer wood covered in dacron and fabric or leather from the collection. Lateral storage compartments entirely covered in fabric or leather from the collection.





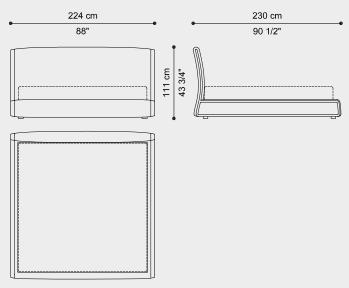
WYNWOOD BEDS



DIMENSIONS

BED FOR MATTRESS 200 x 200 cm

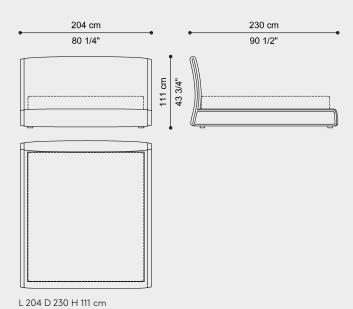
F.WYN.312.B



L 224 D 230 H 111 cm

BED FOR MATTRESS 180 x 200 cm

F.WYN.312.A



OPTIONAL

GF LOGO FOR BED

F.ACC.889.AXX

WYNWOOD BEDS



STRUCTURE

WOOD



Beech Wood Dyed Smokey Grey

UPHOLSTERY	(see the complete collections at the end of catalogue)	ACCESSORIES	(see the complete collections at the end of catalogue)
FABRIC	→	BEDCOVER SETS	♣
LEATHER	→	DECORATIVE CUSHIONS	→

RELATED PRODUCTS







FIVE POINTS NIGHT STORAGE UNITS



DESCRIPTION

Structure and drawers in wood, Tay Veneered Dyed Smokey Grey. One optional front drawer in marble. Internal structure covered with anthracite microfiber.

Base in metal with Brushed Bronze or Black Chrome finishing. Handles in Black metal and Dark Brown leather.



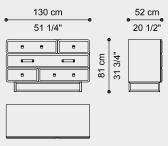
FIVE POINTS NIGHT STORAGE UNITS



DIMENSIONS

DRAWER UNIT

F.FIV.324.A



L 130 D 52 H 81 cm

OPTIONAL

FRONT PANEL IN MARBLE FROM THE COLLECTION ONE SMALL UPPER RIGHT DRAWER

F.FIV.801.DXX



FIVE POINTS NIGHT STORAGE UNITS



STRUCTURE / DOORS



Tay Veneered Dyed **Smokey Grey**

BASE

METAL





Black Chrome

OPTIONAL DRAWER FRONT

MARBLE



Bianco Carrara



Damasco



Black Marquinia



Black and Gold



Emperador Dark




Sahara Noir



Travertino

HANDLES

METAL + SADDLE LEATHER



Black

Dark Brown







DESCRIPTION

Structure in multilayer wood veneered in Tay dyed Smokey Grey, assembled at 45° . Internal perimeter of the aluminium structure varnished in Black Chrome finishing, with 25×10 mm decorative tubular insert.

Drawers with handles in 25×10 mm aluminium tubing, varnished in Black Chrome or Brushed Bronze finishing. Inner cover in anthracite microfibre.

Base in multilayer wood with matt Black lacquered finishing.

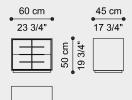




DIMENSIONS

NIGHT TABLE

F.NOS.331.A



L 60 D 45 H 50 cm

STRUCTURE

WOOD



Tay Veneered Dyed Smokey Grey

BASE

WOOD



Black Lacquered (matt)

INSERTS / HANDLES

METAL



Brushed Bronze



Black Chrome



NEW ORLEANSNIGHT STORAGE UNITS








DESCRIPTION

Structure in multilayer wood veneered in Tay dyed Smokey Grey, assembled at 45° . Internal perimeter of the aluminium structure varnished in Black Chrome finishing, with 25×10 mm decorative tubular insert.

Drawers with handles in 25×10 mm aluminium tubing, varnished in Black Chrome or Brushed Bronze finishing. Inner cover in anthracite microfibre.

Base in multilayer wood with matt Black lacquered finishing.





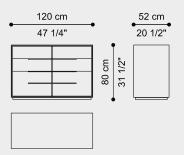




DIMENSIONS

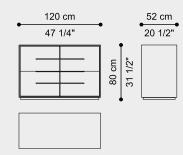
DRAWER UNIT - 3 DRAWERS

F.NOS.322.A



DRAWER UNIT - 2 DRAWERS

F.NOS.321.A



L 120 D 52 H 80 cm

STRUCTURE

L 120 D 52 H 80 cm

WOOD



Tay Veneered Dyed Smokey Grey

BASE

WOOD




Black Lacquered (matt)

INSERTS / HANDLES

METAL



Brushed Bronze



Black Chrome



NEW ORLEANSNIGHT STORAGE UNITS







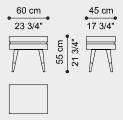
DESCRIPTION

Structure in beech wood with Tay Veneered dyed Smokey Grey. Legs in Black lacquered finishing. Details in Brushed Bronze lacquered wood.

DIMENSIONS

NIGHT TABLE

F.SEN.331.A



L 60 D 45 H 55 cm

STRUCTURE


WOOD



Tay Veneered Dyed Smokey Grey

LEGS

WOOD



Black Lacquered

TIPS

WOOD



Brushed Bronze Lacquered





SEAN NIGHT STORAGE UNITS







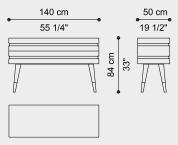
DESCRIPTION

Structure in beech wood with Tay Veneered dyed Smokey Grey. Legs in Black lacquered finishing. Details in Brushed Bronze lacquered wood.

DIMENSIONS

DRAWER UNIT

F.SEN.321.A



L 140 D 50 H 84 cm

STRUCTURE


WOOD



Tay Veneered Dyed Smokey Grey

LEGS

WOOD



Black Lacquered

TIPS

WOOD



Brushed Bronze Lacquered





SEAN NIGHT STORAGE UNITS








DESCRIPTION

External structure in solid Beech Wood dyed Smokey Grey, shaped with variable section, irregular curves and finger joints with CNC technology.

Top panel in curved multilayer wood with retractable pins, covered in leather from the collection.

Drawer's front panel in curved multilayer wood covered in leather from the collection. Internal structure with multilayer wood panels covered in beige or anthracite microfiber and quilted bottom. Opening with shaped lower groove handle and drawer rails with soft closing.



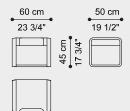




DIMENSIONS

NIGHT TABLE

F.WYN.331.A



L 60 D 50 H 45 cm

STRUCTURE

WOOD



Beech Wood Dyed Smokey Grey PANELS COVERING

LEATHER



(see the complete collections at the end of catalogue)









WYNWOOD BEDS

WYNWOOD NIGHT STORAGE UNITS

WYNWOOD MIRRORS







DESCRIPTION

External structure in solid Beech Wood dyed Smokey Grey, shaped with variable section, regular curves and finger joints, installed onto panels in curved multilayer wood with retractable pins, covered in leather from the collection.

Side panels in shaped multilayer wood covered in leather from the collection or in mirror in any colour from the collection.

Back panel in shaped multilayer wood covered in microfiber.

Drawers' front panel in multilayer wood covered in leather from the collection. Internal structure with multilayer wood panels covered in beige or anthracite microfiber.

Opening with shaped handle in solid beech wood and drawer rails with soft closing.





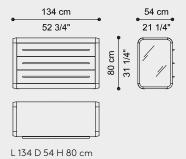




DIMENSIONS

DRAWER UNIT

F.WYN.322.A



STRUCTURE

WOOD



Beech Wood Dyed Smokey Grey

PANELS COVERING

LEATHER



(see the complete collections at the end of catalogue)

SIDES

MIRROR





SIDES COVERING

LEATHER



(see the complete collections at the end of catalogue)



RELATED PRODUCTS





BEDS



WYNWOOD NIGHT STORAGE UNITS



WYNWOOD MIRRORS





KURGAN HOME OFFICE



DESCRIPTION

Structure in beech wood and foam. Upholstery in fabric or leather from the collection. Swivel base in metal with Brushed Bronze finishing.



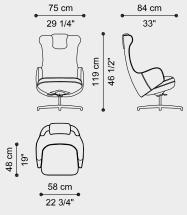
KURGAN HOME OFFICE



DIMENSIONS

EXECUTIVE CHAIR

F.KGN.221.A



L 75 D 84 H 119 cm

BASE

METAL



Brushed Bronze

UPHOLSTERY (see the complete collections at the end of catalogue)

FABRIC +

LEATHER →





SEANHOME OFFICE



DESCRIPTION

Structure and drawers in Tay Veneered dyed Smokey Grey. Inserts with Brushed Bronze finishing. Wooden base with Black lacquered finishing. Top covered in leather from the collection.







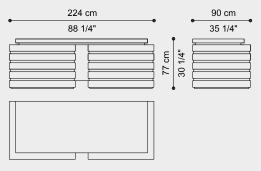
SEAN HOME OFFICE



DIMENSIONS

DESK

F.SEN.413.A



L 224 D 90 H 77 cm

STRUCTURE


WOOD



Tay Veneered Dyed Smokey Grey

BASE

WOOD



Black Lacquered

INSERTS

TOP COVERING

(see the complete collections at the end of catalogue)

LEATHER

 $\stackrel{\leftarrow}{\rightarrow}$

WOOD



Brushed Bronze Lacquered







WYNWOOD HOME OFFICE



DESCRIPTION

External structure in solid beech wood dyed Smokey Grey, shaped with variable section, irregular curves and finger joints.

Top panel in curved multilayer wood with retractable pins, covered in leather from the collection.

Supporting beam in solid beech wood dyed Smokey Grey, shaped with variable section, installed onto a structure with retractable pins.

Drawer's front panel in curved multilayer wood covered in leather from the collection. Internal structure with multilayer wood panels covered in beige or anthracite microfiber. Opening with shaped lower groove handle and drawer rails with soft closing.





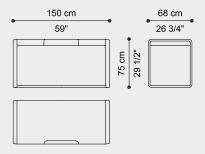




DIMENSIONS

DESK

F.WYN.351.A



L 150 D 68 H 75 cm

STRUCTURE

WOOD



Beech Wood Dyed Smokey Grey

COVER

(see the complete collections at the end of catalogue)

LEATHER

♪







BUBBLE LIGHTS



	ESC	· D I	רם	F1/	$\overline{}$	N I
U	- D(וא.		ш		IN

Structure in steel. Shade in opaline glass.

DIMENSIONS

TABLE LAMP

F.BLE.632.A



Ø 25 H 36 cm







BULB LIGHTS



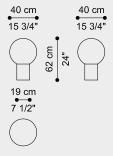
DESCRIPTION

Structure in metal. Chromed finishing with shade in glass.

DIMENSIONS

TABLE LAMP

F.BUL.632.A



Ø 40 H 62 cm





DOUGLAS LIGHTS



DESCRIPTION

Structure in brass with Bronzed Brass finishing. Shades in moulded glass.



DOUGLAS LIGHTS



DIMENSIONS

CHANDELIER F.DOU.615.A




L 61 H 123 cm

STRUCTURE

METAL



Bronzed Brass



HOPE LIGHTS



DESCRIPTION

Cylindrical rosette in aluminium varnished in the finishings from the collection.

Black plastic-covered wire supporting the weight of the light-generating body, which is composed of an aluminium cylinder varnished in the finishings from the collection.

Double height light generating bodies: 16 and 40 cm. Natural halogen light.

Adjustable for personalized installations.



HOPE LIGHTS



DIMENSIONS

STRUCTURE

Ø 6 H 40 cm

METAL



Ø 6 H 16 cm











DESCRIPTION

Brass and iron structure with Gold finishing

DIMENSIONS









STRUCTURE



Gola





KALLIOPE LIGHTS



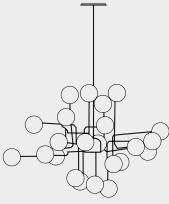
DESCRIPTION

24-light chandelier with brass structure with Gold finishing. Shade in opaline glass.

DIMENSIONS

CHANDELIER - 24-LIGHT

F.KAL.612.B



Ø 165 H 100 cm

STRUCTURE



Gola







LAPA LIGHTS



DESCRIPTION

Structure in metal with Black Chrome finishing and metal details with Gold finishing. Shade in white opaline glass with top in metal with Black Chrome finishing. LED light.



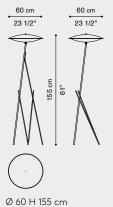
LAPA LIGHTS



DIMENSIONS

FLOOR LAMP

F.LAP.622.A



STRUCTURE

METAL



Black Chrome

DETAILS














DESCRIPTION

Structure with Bronzed brass finishing. Opaline plexiglass diffuser. LED lights.







DIMENSIONS

WALL LAMP F.LUT.641.A



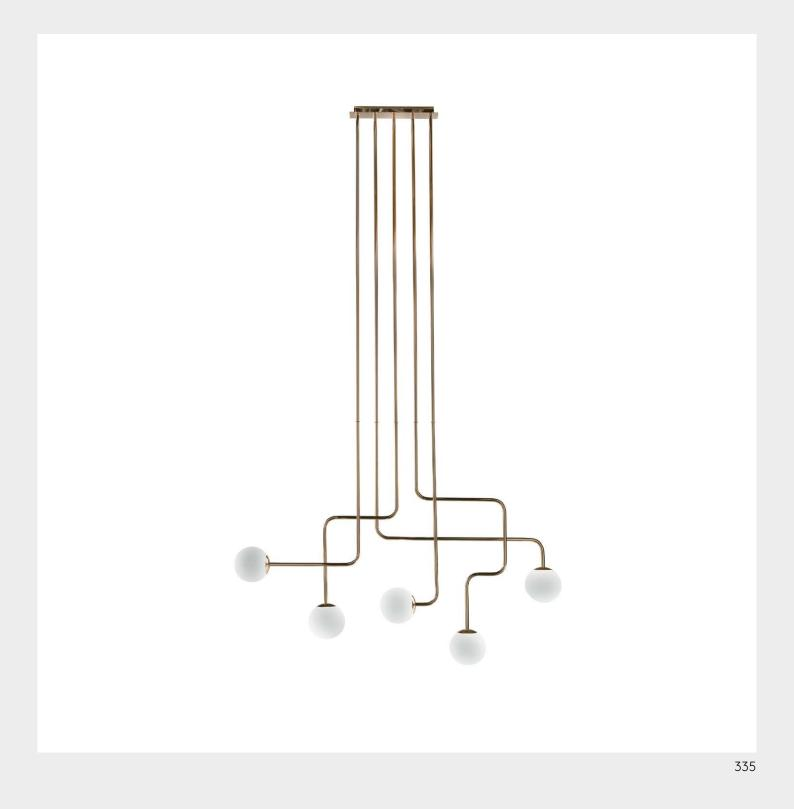
L 14 D 8 H 130 cm

STRUCTURE



Bronzed Brass









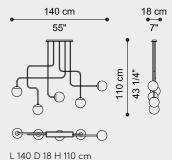
DESCRIPTION

Structure in cylindrical section iron rods with Gold or Black Chrome finishing. Shades in natural satin glass. Halogen light bulbs.

DIMENSIONS

CHANDELIER - 5 LIGHTS

F.MAL.615.A



STRUCTURE











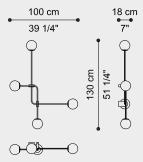
DESCRIPTION

Structure in cylindrical section iron rods. Wall anchoring system in iron. Gold or Black Chrome finishing. Shades in natural satin glass. Halogen light bulbs.

DIMENSIONS

WALL LAMP - 4 LIGHTS

F.MAL.614.A



L 100 D 18 H 130 cm

STRUCTURE







MILWAUKEE LIGHTS



DESCRIPTION

Structure in metal with matt black finishing and brass bar with Gold finishing. Shades in metal with black and white finishing with inserts in Gold finishing. Base in Statuario marble.

DIMENSIONS

FLOOR LAMP

F.MI2.622.A



L 152 H 117/230 cm

STRUCTURE / DETAILS



Pictures have an indicative value. The dimensions are approximate (with a tolerance of +/- 2%) and subject to change. The company preserves the right to change the technical features of the products shown in this item without notice as a result of technical updates. Copyright © ONIRO Group 2022. All rights reserved.







STUARDA LIGHTS



DESCRIPTION

Base in metal with Brushed Dark Bronze finishing. Shade in white fabric with metal bar with Gold finishing.



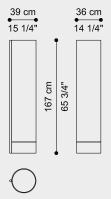
STUARDA LIGHTS



DIMENSIONS

FLOOR LAMP

F.STD.622.A



L 39 D 36 H 167 cm

BASE

METAL



Brushed Dark Bronze

DETAILS









DESCRIPTION

Floor lamp with lamp body in solid beech wood dyed Smokey Grey with variable section and regular curve. Adjustable lampshade in fabric and plexiglass and varnished metal details. Round base in Bronzed Brass finishing.

Warm LED light and direct power supply. 1.5-mt wire with foot switch.

Ultra slim transformer hidden in the base.





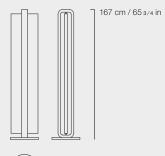


DIMENSIONS

FLOOR LAMP

F.WYN.621.A

ø 36 cm ø 14 11/64 in



Ø 36 H 167 cm

STRUCTURE

WOOD



Beech Wood Dyed Smokey Grey

BASE



Bronzed Brass







DESCRIPTION

Wall lamp with lamp body in solid beech wood dyed Smokey Grey with variable section and regular curve. Adjustable lampshade in fabric and plexiglass and varnished metal details.

Plate for wall fixing in Bronzed Brass finishing. Warm LED light and direct power supply. Ultra slim transformer hidden in the base.

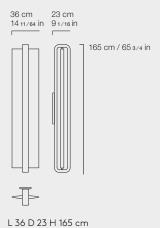




DIMENSIONS

WALL LAMP

F.WYN.641.A



STRUCTURE

WOOD



Beech Wood Dyed Smokey Grey

FIXING PLATE



Bronzed Brass







CARROLL MIRRORS



DESCRIPTION

Structure in multilayer poplar wood covered in leather from the collection. Frame in metal with Brushed Bronze finishing. Natural bevelled mirror.









DIMENSIONS

MIRROR F.CLL.521.B



MIRROR F.CLL.521.A



STRUCTURE COVERING

LEATHER

 $\stackrel{\sim}{\mathcal{D}}$

(see the complete collections at the end of catalogue)

FRAME

BEVELLED MIRROR

METAL



Brushed Bronze



Natural Mirror





CARROLL_2.0 MIRRORS



DESCRIPTION

Structure in multilayer poplar wood. Frame in metal with Brushed Bronze finishing. Natural bevelled mirrors.



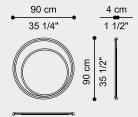
CARROLL_2.0 MIRRORS



DIMENSIONS

MIRROR

F.CR2.521.A



Ø 90 D 4 cm

FRAME





Brushed Bronze

MIRRORS



Natural Mirror







MOON MIRRORS



DESCRIPTION

Structure in multilayer poplar wood. Natural bevelled mirror. Base in white marble.







DIMENSIONS

TABLE MIRROR

F.MON.526.A



Ø 43 H 44 cm

MIRROR



Natural Mirror





ROOSEVELT MIRRORS



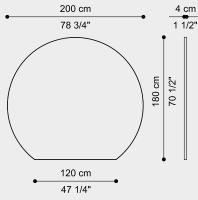
DESCRIPTION

Iron frame in the finishings from the collection.
MDF panel with wall hooks on the back. Natural mirror.

DIMENSIONS

STANDING MIRROR

F.ROV.524.A



L 200 D 4 H 180 cm

FRAME

METAL



MIRROR



Natural Mirror










DESCRIPTION

Frame in solid beech wood dyed Smokey Grey, shaped with variable section, installed onto a panel with retractable pins. Support panel in shaped MDF, with back covered in anthracite microfibre.

Mirror in the finishings from the collection.

Wall mounting with hook integrated in the frame.



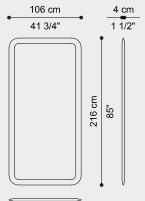
WYNWOOD MIRRORS



DIMENSIONS

STANDING MIRROR

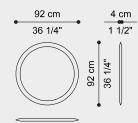
F.WYN.524.A



L 106 D 4 H 216 cm

MIRROR

F.WYN.521.A



Ø 92 D 4 cm

STRUCTURE

WOOD



Beech Wood Dyed Smokey Grey

MIRROR

Natural Mirror





Smoked Mirror





CALIPSO DECORATIVE ITEMS



DESCRIPTION

Blown Murano glass vases.



SAND
F.CAL.DPE.AXX
H 59 cm

TOPAZ
F.CAL.DPA.AXX
H 59 cm






CIRCE DECORATIVE ITEMS



DESCRIPTION

Blown Murano glass vases.



SAND
F.CIR.DOD.AXX
L 30/35 H 20 cm

F.CIR.DOE.AXX
L 30/35 H 20 cm







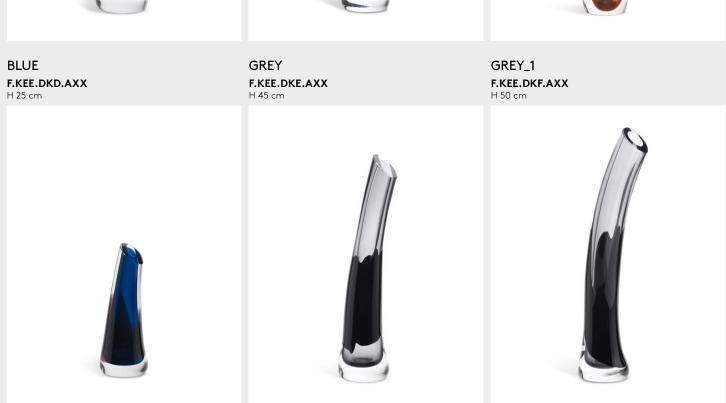
KEERDECORATIVE ITEMS



DESCRIPTION

Blown Murano glass vases.

GREEN
F.KEE.DKB.AXX
H 35 cm
F.KEE.DKB.AXX
H 45 cm
F.KEE.DKC.AXX
H 50 cm







TIOGA DECORATIVE ITEMS



DESCRIPTION

Blown Murano glass vases.



GIANFRANCO FERRE HOME

FABRICS COLLECTION

14.37 | cat. A PETROLEUM BLUE

93%CO 7%PL



COTTON



16.12 | cat. A FOREST GREEN

93%CO 7%PL

16.09 | cat. **A SMOKE**

93%CO 7%PL



WINTER



18.43 | cat. **B LOBSTER ORANGE** 100%CO



18.44 | cat. **B RED RUST** 100%CO



18.45 | cat. **B DARK BROWN** 100%CO



18.46 | cat. **B MOUSE GREY** 100%CO



18.47 | cat. **B GREIGE** 100%CO

EMBROIDERED



14.19 | cat. **C BLUE** 93%CO 7%PL



16.13 | cat. **C BROWN** 93%CO 7%PL



LIGHT




16.01 | cat. **A CLEAR GREY** 100%PL



17.06 | cat. **B AVIO** 100%PL



17.07 | cat. **A DARK AVIO** 100%PL



17.09 | cat. A DARK GREY 100%PL



17.17 | cat. A CLEAR OLIVE GREEN 100%PL



17.19 | cat. A OLIVE GREEN



17.20 | cat. B DARK GREEN 100%PI



17.24 | cat. **B DARK BLUE** 100%PL



17.27 | cat. **B BLUE** 70%CO 30%PL - PILE 100%VI

AUTUMN



17.05 | cat. **A SAND** 81%VI 14%CO 6%PL



17.21 | cat. **B SAGE** 90%CO 10%PL




17.22 | cat. **B MINT** 90%CO 10%PL



18.51 | cat. **D MARINE** 81%VA 14%CO 5%PL



ICONIC



14.03 | cat. **C SQUARES GREY** 80%WO 20%PL



14.09 | cat. C SQUARES BEIGE 80%WO 20%PL



14.11 | cat. **C SQUARES BLUE** 80%WO 20%PL



14.04 | cat. C PINSTRIPES GREY 80%WO 20%PL



14.10 | cat. C PINSTRIPES BEIGE 80%WO 20%PL



14.12 | cat. C PINSTRIPES BLUE 80%WO 20%PL

ICONIC COTTON



14.25 | cat. A GALLES GREY 100%PL



14.36 | cat. A GALLES BLUE 100%PL




ICONIC WINTER




18.17 | cat. **A TARTAN 6** 70%WO 25%PA 5%AF



18.18 | cat. **A TARTAN 7** 70%WO 25%PA 5%AF



19.07 | cat. **C TARTAN MOHAIR** 78%WO 16%PA 6%PA



18.42 | cat. B PIED DE POULE LIGHT GREY 100%PES

BOUCLE



22.08 | cat. **A WHITE** 28%WO 26%PL 24%PC 18%CO 4%PA



18.52 | cat. **D CREAM** 58%WO 27%CO 15%PA



18.53 | cat. **D BRONZE** 58%WO 27%CO 15%PA



18.54 | cat. **D MARINE** 58%WO 27%CO 15%PA



CHENILLE



17.10 | cat. A ANTHRACITE 100%PES



17.14 | cat. **A DARK DOVE** 100%PES



17.23 | cat. **A AVIO** 100%PES



16.04 | cat. **A ICE** 100%PES



16.15 | cat. **A NUT** 100%PES

HEAVY CHENILLE



16.02 | cat. **A GREY** 71%PAN 29%PES



16.03 | cat. **A BEIGE** 71%PAN 29%PES



16.07 | cat. **A NUT** 71%PAN 29%PES



WOVEN



22.02 | cat. **A DAMIER GREY**52%VI 26%CO 10%LI 9%PC 3%PL



22.03 | cat. A DAMIER IVORY 52%VI 26%CO 10%LI 9%PC 3%PL



22.04 | cat. A RED & OLIVE 46%CO 37%VI 17%PL



17.13 | cat. **A WHITE & OLIVE** 64%VI 15%CO 14%LI 7%PL



22.05 | cat. B FIFTIES BEIGE 87%PL 13%SE



22.07 | cat. **A BEIGE** 48%CO 30%PL 15%VI 7%LI



22.10 | cat. A RAW TAUPE




14.31 | cat. **B LIGHT BROWN** 54%WO 46%CO



14.24 | cat. **B BROWN** 54%WO 46%CO




14.32 | cat. **B GALLES BEIGE** 37%CO 29%LI 17%VI 17%PL



16.06 | cat. **B GALLES GREY**37%CO 29%LI 17%VI 17%PL



20.01 | cat. **A CHEVRON GREY** 45%CO 25%PL 15%VI 15%PL



14.23 | cat. **B CHEVRON BROWN** 45%CO 25%PL 15%VI 15%PL



14.34 | cat. **B CHEVRON BLUE** 30%WO 28%CO 25%VI 17%AF



WOVEN



19.10 | cat. **A PIED DE POULE GREY** 48%WO 42%CO 10%PA



19.11 | cat. **A PIED DE POULE PINK** 48%WO 42%CO 10%PA



19.12 | cat. **A PIED DE POULE BLUE** 48%WO 42%CO 10%PA



20.03 | cat. A PIED DE POULE BRONZE 59%PL 29%CO 8%PC 4%AF




18.24 | cat. **A CAMEL** 70%WO 20%PL 5%PA 5%PC



18.25 | cat. **A LIGHT BROWN** 70%W0 20%PL 5%PA 5%PC



18.35 | cat. **A CHEVRON LOBSTER** 91%PL 9%VI



19.20 | cat. **A DARK GREY** 43%VI 30%PL 20%CO 7%LI



HEAVY WINTER (WOVEN)



22.06 | cat. A TAUPE 69%PL 22%VI 9%LI



18.34 | cat. **A IRREGULAR BROWN** 70%WO 25%PA 5%AF



14.26 | cat. C GREY 75%VI 13%PL 12%CO



14.27 | cat. **B BLACK & WHITE** 66%VI 25%CO 6%LI 2%AF 1%PA



14.30 | cat. **B BEIGE** 70%VI 22%CO 6%LI 2%PL



14.29 | cat. **C BLACK & WHITE** 72%VI 28%CO



16.14 | cat. **C GREY & WHITE** 72%VI 28%CO



KNOTTED



22.01 | cat. A BEIGE 60%PC 40%PI



22.09 | cat. A CHAMPAGNE 100%PI



18.36 | cat. **A BRONZE** 100%PL



18.37 | cat. B **LIGHT BROWN** 46%CV 28%LI 11%CO 11%PES 4%PAN



18.38 | cat. A BLACK



18.39 | cat. A GREY 60%AC 40%PL



18.40 | cat. **A BLUE** 60%AC 40%PL



19.01 | cat. **C BROWN** 50%CO 25%PC 15%PA 10%PL



19.02 | cat. **C PIED DE POULE LAMÉ** 50%CO 25%PC 15%PA 10%PL



19.05 | cat. A PIED DE POULE BLACK & WHITE 96%CO 4%EL



20.02 | cat. A GALLES DARK 100%PL



19.19 | cat. **D SPRING STRIPE** 61%PL 39%VI


JACQUARD




14.07 | cat. **C BLACK & WHITE** 100%PL




14.33 | cat. **C BLUE & WHITE** 100%PL




14.06 | cat. **B GALLES BLACK & WHITE** 65%WV 35%PL



14.14 | cat. **B GALLES BLUE & WHITE** 60%VI 40%PL



20.04 | cat. B PIED DE POULE BLACK & WHITE 61%PL 39%WO



20.05 | cat. B PRINCE OF WALES BLACK & WHITE 40%PC 36%PL 24%WO

TECHNICAL FABRICS



SKIN



17.01 | cat. **A BLACK** 100%PL



17.02 | cat. **A BROWN** 100%PL



17.08 | cat. **A GREY** 100%PL



17.18 | cat. **A OLIVE GREEN** 45%PL 45%CO 10%PU

ELEPHANT



17.11 | cat. **A BLACK** 100%PL



17.12 | cat. **A NUT** 100%PL




17.15 | cat. **A AVIO** 100%PL

GIANFRANCO FERRE HOME

LEATHERS COLLECTION



RAZZA



CAVALLINO



GRUNGE ROUGH




L.13.01 | cat. B Antique dark brown



WILD



SAPPHIRE




DOGE



LEATHERS



VINTAGE



BLUSH



L.17.01 | cat. **B BROWN**

WARM





NABUK



YOUNG NABUK

ANTIQUE NABUK



L.18.01 | cat. A DARK DOVE



L.11.01 | cat. **B NUT**



L.11.02 | cat. **B BROWN**

PRINTED NABUK




L.15.01 | cat. B PIED DE POULE WHITE



L.15.02 | cat. B PIED DE POULE TAUPE



L.15.03 | cat. B PIED DE POULE BLUE



L.15.04 | cat. B PIED DE POULE GREY

RELIEF NABUK



L.16.01 | cat. **C GREY**

GLITTER



L.07.01 | cat. B BEIGE

MICROCOCCO



L.06.01 | cat. **B BLACK**

This catalogue is property of ONIRO Group and cannot be sold. You may not reproduce any part of this catalogue without written authorization of the publisher. There are no licenses, either implied or expressed, to reproduce any part of this catalogue unless the license is in writing and signed by ONIRO Group. Copyright Laws protect the content of this catalogue, including the photographs and furniture design.

Pictures have an indicative value. The dimensions are approximate (with a tolerance of +/- 2%) and subject to change. The company preserves the right to change the technical features of the products shown in this catalogue without notice as a result of technical updates.



www.gianfrancoferrehome.it

ONIRO GROUP

Via Montesolaro 14/B | 22063 Cantù (Co) Italy T. +39 031 70757 | F. +39 031 711540 info@onirogroup.it | www.onirogroup.it