RALPH LAUREN

TECHNICAL SHEETS

TABLE OF CONTENTS

SOFAS 3

ARMCHAIRS 18

STOOLS AND OTTOMANS 56

BEDS 61

BEDSIDE TABLES 70

BENCHES 80

TABLES AND DESKS 86

CHAIRS 101

BAR STOOLS AND BAR CARTS 117

COFFEE AND SIDE TABLES 121

SIDEBOARD AND CONSOLES 150

BOOKSHELVES 160

CABINETS 163

CHEST OF DRAWERS 167


MIRRORS 178

CUSHIONS 185

FINISHINGS 188







SOFAS

- ARAN ISLES 4
- BROOK STREET 5
 - CHAMBERS 6
- DESERT MODERN 7
 - JAMAICA 9
- MODERN METROPOLIS 10
 - PENTHOUSE SUITE 11
 - PRYCE 12
 - SHELTER POINT 14
 - SHERWOOD 16
 - SOMERVILLE 17







ARAN ISLES SOFA





WOODEN FINISHINGS









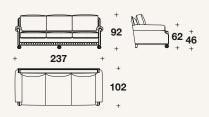




Casual elegance defines the Aran Isles collection, which units solid wood and shown here with supple aniline leather. The sofa is classically styled with rolled arms, brass nailhead trim and front-facing bun feet. Premium cushions provide the perfect balance of softness and structure to the deep, comfortable seats.







з SEATER SOFA: ARN (D3)

L= 237 (93 I/3")
D= 102 (40")
H= 92 (36 I/3")
HA= 62 (24 I/3")
HS= 46 (18")

BROOK STREET SOFA



4 SEATER SOFA | BRK (D4)



LOVESEAT | BRK (LS)

WOODEN FINISHINGS









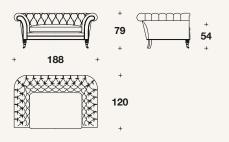






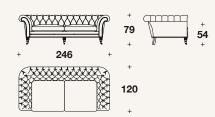


Inspired by the tailored luxury inherent to London's Savile Row, Ralph Lauren's Brook Street sofa is upholstered shown here in natural English cowhide, affording a soft hand and refined appearance. Set upon turned beechwood legs with front-facing casters, the elegant profile showcases a tufted back, scrolling arms and gleaming nailhead trim.



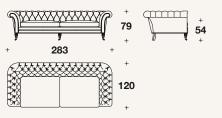
LOVESEAT: BRK (LS)

L= 188 (74") D= 120 (47 1/3") H= 79 (31") HS= 54 (21 1/3")



3 SEATER SOFA: BRK (D3)

L= 246 (97") D= 120 (47 1/3") H= 79 (31") HS= 54 (21 1/3")



4 SEATER SOFA: BRK (D4)

L= 283 (III I/3") D= 120 (47 I/3") H= 79 (31") HS= 54 (21 I/3")

CHAMBERS SOFA





3 SEATER SOFA | CH2 (D3)

WOODEN FINISHINGS











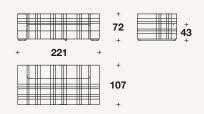




The timeless shelter-arm silhouette of Ralph Lauren's Chambers sofa is upholstered in Italian cowhide, a natural aniline leather distinguished by its refined appearance and soft hand. Set upon solid beechwood plinth feet, meticulous stitching reveals an enduring tartan pattern.

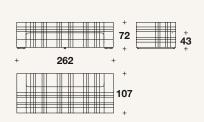






2 SEATER SOFA: CH2 (D2)

L= 221 (87") D= 107 (42") H= 72 (28 1/3") HS= 43 (17")



3 SEATER SOFA: CH2 (D3)

L= 262 (103") D= 107 (42") H= 72 (28 1/3") HS= 43 (17")

DESERT MODERN SECTIONAL SOFA



3 SEATER SOFA | DSM (D3BA)



SECTIONAL SOFA | DSM (E3AS) + DSM (E2DB)

WOODEN FINISHINGS







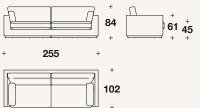


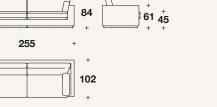






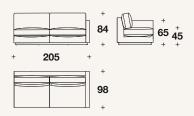
Inspired by the rustic spirit of the American West, Ralph Lauren's Desert Modern collection highlights the beauty of natural materials with a luxurious point of view. Supported by a solid beechwood base, this expansive sofa merges a tailored profile with plush cushions and hand-done upholstery.

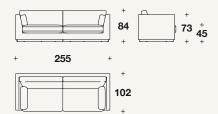




3 SEATER SOFA: DSM (D3B)

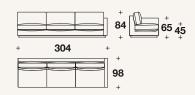
L= 255 (100 1/3") D= 102 (40") H= 84 (33") HA= 61 (24") HS= 45 (17 3/4")





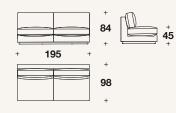
3 SEATER SOFA WITH HIGH ARMREST: DSM (D3BA)

L= 255 (100 1/3") D= 102 (40") H= 84 (33") HA= 73 (28 2/3") HS= 45 (17 3/4")



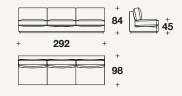
2 SEATER ELEMENT WITH RIGHT OR LEFT ARMREST: DSM (E2DB) - DSM (E2SB) - DRAWING RIGHT ELEMENT

L= 205 (80 2/3") D= 98 (38 2/3") H= 86 (34") HA= 65 (25 2/3") HS= 45 (17 3/4")



3 SEATER ELEMENT WITH RIGHT OR LEFT ARMREST: DSM (E3DB) - DSM (E3SB) - DRAWING RIGHT ELEMENT

L= 304 (119 2/3") D= 98 (38 2/3") H= 84 (33") HA= 65 (25 2/3") HS= 45 (17 3/4")



2 SEATER CENTRAL ELEMENT: DSM (E2C)

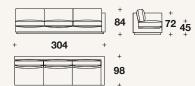
L= 195 (76 2/3") D= 98 (38 2/3") H= 84 (33") HS= 45 (17 3/4")

3 SEATER CENTRAL ELEMENT: DSM (E3C)

L= 292 (115") D= 98 (38 2/3") H= 84 (33") HS= 45 (17 3/4")

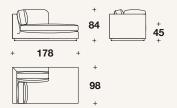
DESERT MODERN

SECTIONAL SOFA



RIGHT OR LEFT 3 SEATER CORNER ELEMENT: DSM (E3AD) - DSM (E3AS) - DRAWING RIGHT ELEMENT

L= 304 (119 2/3") D= 98 (38 2/3") H= 84 (33") HA= 72 (28 1/3") HS= 45 (17 3/4")



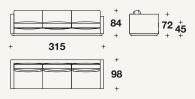
RIGHT OR LEFT CHAISE LONGUE:
DSM (CLD) - DSM (CLS) - DRAWING RIGHT ELEMENT

L= 178 (70") D= 98 (38 2/3") H= 84 (33") HS= 45 (17 3/4")



CUBE OTTOMAN: DSM (POU2)

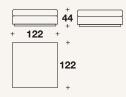
L= 48 (19") D= 48 (19") H= 48 (19")



RIGHT OR LEFT 3 SEATER CORNER ELEMENT WITH LEFT OR RIGHT ARMREST:

DSM (E3ADB) - DSM (E3ASB) - DRAWING RIGHT ELEMENT

L= 315 (124")
D= 98 (38 2/3")
H= 84 (33")
HA= 72 (28 1/3")
HS= 45 (17 3/4")



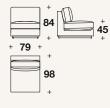
COCKTAIL OTTOMAN: DSM (POU1)

L= 122 (48") D= 122 (48") H= 44 (17 1/4")



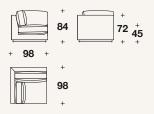
WOVEN OTTOMAN: DSM (POU3)

L-D=Ø 53 (Ø 21") H= 51 (20")



SLIPPER CHAIR: DSM (POL)

L= 79 (31") D= 98 (38 2/3") H= 84 (33") HS= 45 (17 3/4")



CORNER CHAIR: DSM (ANG)

L= 98 (38 2/3") D= 98 (38 2/3") H= 84 (33") HA= 72 (28 1/3") HS= 45 (17 3/4")



SECTIONAL SOFA | DSM (E3AS) + DSM (ANG) + DSM (E2DB)

JAMAICA SOFA



3 SEATER SOFA | JAM (D3)



4 SEATER SOFA | **JA2 (D4)**

WOODEN FINISHINGS







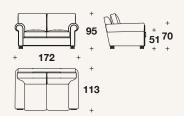






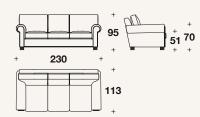


Inspired by elegant island living, the Jamaica sofa provides plush, comfortable seating with a small-scale profile. Resting on low reeded block feet with gentle roll arms, the soft contours are expertly upholstered by hand and accented with classic nailhead trim.



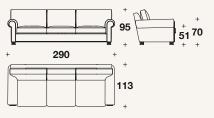
2 SEATER SOFA: JAM (D2)

L= 172 (67 2/3") D= 113 (44 1/3") H= 95 (37 1/3") HA= 70 (27 2/3") HS= 51 (20")



3 SEATER SOFA: JAM (D3)

L= 230 (90 2/3") D= 113 (44 1/3") H= 95 (37 1/3") HA= 70 (27 2/3") HS= 51 (20")



4 SEATER SOFA: JA2 (D4)

L= 290 (114 1/3") D= 113 (44 1/3") H= 95 (37 1/3") HA= 70 (27 2/3") HS= 51 (20")

MODERN METROPOLIS SOFA





3 SEATER SOFA | MMC (D3)

WOODEN FINISHINGS



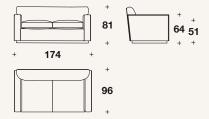




Exposed mahogany wood lends striking style to this American 1930s-inspired sofa, which is set upon a sleek plinth base and hand-upholstered with single welt trim matched with plush cushioning.

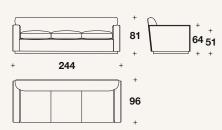






2 SEATER SOFA: MMC (D2)

L= 174 (68 2/3") D= 96 (37 2/3") H= 81 (32") HA= 64 (25 1/3") HS= 51 (20")



3 SEATER SOFA: MMC (D3)

L= 244 (96")
D= 96 (37 2/3")
H= 81 (32")
HA= 64 (25 1/3")
HS= 51 (20")

PENTHOUSE SUITE SOFA





З SEATER SOFA | PHS (D3)

WOODEN FINISHINGS











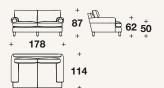




The club-style Penthouse Suite sofa features a three-seat silhouette with plush cushioning and Art Decoinspired squared arms. Solid wood tapered legs can be draped with an upholstered skirt for a tailored finish.

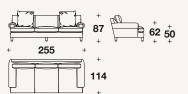






2 SEATER SOFA: PHS (D2)

L= 178 (70") D= 114 (45") H= 87 (34 1/3") HA= 62 (24 1/3") HS= 50 (19 3/4")



3 SEATER SOFA: PHS (D3)

L= 255 (100 1/3")
D= 114 (45")
H= 87 (34 1/3")
HA= 62 (24 1/3")
HS= 50 (19 3/4")

PRYCE SECTIONAL SOFA



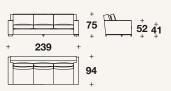


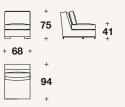
З SEATER SOFA | PYC (D3)

METAL FINISHING



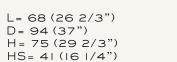
The clean lines of the Pryce Sectional create a silhouette that is both modern and inviting. Resting on polished stainless-steel feet, this sectional offers luxurious seating.



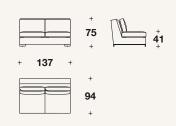


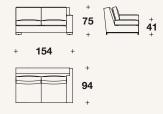
3 SEATER SOFA: PYC (D3)

L= 239 (94") D= 94 (37") H= 75 (29 2/3") HA= 52 (20 1/3") HS= 41 (16 1/4")



I SEATER CENTRAL ELEMENT: PYC (E1C)



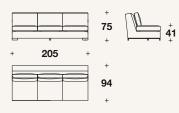


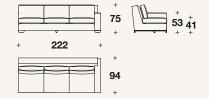
2 SEATER CENTRAL ELEMENT: PYC (E2C)

L= 137 (54") D= 94 (37") H= 75 (29 2/3") HS= 41 (16 1/4")

2 SEATER ELEMENT WITH RIGHT OR LEFT ARMREST: PYC (E2D) - PYC (E2S) - DRAWING RIGHT ELEMENT

L= 154 (60 2/3") D= 94 (37") H= 75 (29 2/3") HS= 41 (16 1/4")





3 SEATER CENTRAL ELEMENT: PYC (E3C)

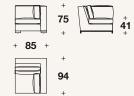
L= 205 (80 2/3") D= 94 (37") H= 75 (29 2/3") HS= 41 (16 1/4")

3 SEATER ELEMENT WITH RIGHT OR LEFT ARMREST: PYC (E3D) - PYC (E3S) - DRAWING RIGHT ELEMENT

L= 222 (87 I/3") D= 94 (37") H= 75 (29 2/3") HA= 53 (21") HS= 41 (16 I/4")

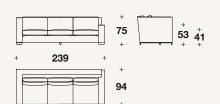
PRYCE

SECTIONAL SOFA



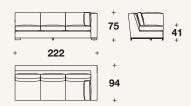
CORNER ELEMENT: PYC (ANG)

L= 85 (33 1/3") D= 94 (37") H= 75 (29 2/3") HS= 41 (16 1/4")



LEFT OR RIGHT 3 SEATER CORNER ELEMENT WITH RIGHT OR LEFT ARMREST: PYC (A3BRD) - PYC (A3BRS)
DRAWING RIGHT ELEMENT

L= 239 (94")
D= 94 (37")
H= 75 (29 2/3")
HA= 53 (21")
HS= 41 (16 1/4")



3 SEATER CORNER ELEMENT RIGHT OR LEFT: PYC (A3D) - PYC (A3S) - DRAWING RIGHT ELEMENT

L= 222 (87 I/3") D= 94 (37") H= 75 (29 2/3") HS= 41 (16 I/4")







SHELTER POINT SECTIONAL SOFA



З SEATER SOFA | SHT (D3)



SHT (E3ASB)

WOODEN FINISHINGS







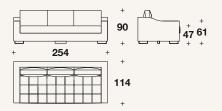


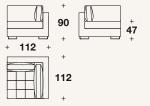






Capturing the relaxing comfort inherent to the Shelter Point lifestyle, this low-profile sectional features a deep silhouette with slightly curved arms and solid wood feet. Blind tufting on the seat enhances the plush cushioning and brings subtle sophistication to the inviting design. The individual components may be configured in variety of ways, allowing you to create the ideal sectional for your space.



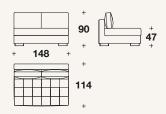


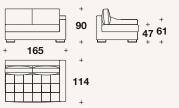
3 SEATER SOFA: SHT (D3)

L= 254 (100") D= 114 (45") H= 90 (35 1/3") HA= 61 (24") HS= 47 (18 2/4")

CORNER ELEMENT: SHT (ANG)

L= 112 (44") D= 112 (44") H= 90 (35 1/3") HS= 47 (18 2/4")



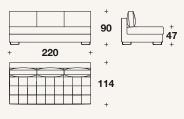


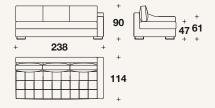
2 SEATER CENTRAL ELEMENT: SHT (E2C)

L= 148 (58 1/3") D= 114 (45") H= 90 (35 1/3") HS= 47 (18 2/4")



L= 165 (65") D= 114 (45") H= 90 (35 1/3") HA= 61 (24") HS= 47 (18 2/4")





3 SEATER CENTRAL ELEMENT: SHT (E3C)

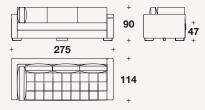
L= 220 (86 2/3") D= 114 (45") H= 90 (35 1/3") HS= 47 (18 2/4")

3 SEATER ELEMENT WITH RIGHT OR LEFT ARMREST: SHT (E3DB) - SHT (E3SB) - DRAWING RIGHT ELEMENT

L= 238 (93 2/3") D= 114 (45") H= 90 (35 1/3") HA= 61 (24") HS= 47 (18 2/4")

SHELTER POINT

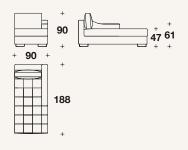
SECTIONAL SOFA



RIGHT OR LEFT 3 SEATER CORNER ELEMENT WITH LEFT OR RIGHT ARMREST: SHT (E3ADB) - SHT (E3ASB)

DRAWING RIGHT ELEMENT

L= 275 (108 1/3") D= 114 (45") H= 90 (35 1/3") HA= 61 (24") HS= 47 (18 2/4")



RIGHT OR LEFT CHAISE LONGUE: SHT (CLD) - SHT (CLS) - DRAWING RIGHT ELEMENT


L= 90 (35 1/3") D= 188 (74") H= 90 (35 1/3") HA= 61 (24") HS= 47 (18 2/4")



SECTIONAL SOFA | SHT (E2SB) + SHT (ANG) + SHT (E3DB)



LEFT CHAISE LONGUE | SHT (CLS)





SHERWOOD SOFA





2 SEATER SOFA | SWD (D2)

WOODEN FINISHINGS



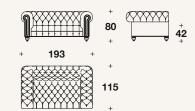




The iconic style of Ralph Lauren's Sherwood sofa is evident in its deep button-tufting and exaggerated scroll arms. Masterfully constructed and upholstered by hand, it features sculpted wooden bun feet and solid brass nailhead trim. An arrangement of throw pillows softens the classically formal silhouette.

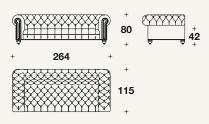






2 SEATER SOFA: SWD (D2)

L= 193 (76") D= 115 (45 1/3") H= 80 (31 1/3") HS= 42 (16 2/4")



3 SEATER SOFA: SWD (D3)

L= 264 (104") D= 115 (45 1/3") H= 80 (31 1/3") HS= 42 (16 2/4")

SOMERVILLE SOFA





4 SEATER SOFA | SMV (D4)

WOODEN FINISHINGS













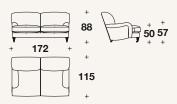




Plush, overstuffed cushioning and an exceptionally deep seat lend inviting comfort to the elegant Somerville sofa, the roomy silhouette of which is complemented by a gently reclined back. Thoughtful details include pleated roll arms and artfully turned legs, which are finished with casters for ease of movement.

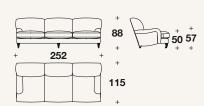






2 SEATER SOFA: SMV (D2)

L= 172 (67 2/3") D= 115 (45 1/3") H= 88 (34 2/3") HA= 57 (22 1/3") HS= 50 (19 3/4")



4 SEATER SOFA: SMV (D4)

L= 252 (99 1/3")
D= 115 (45 1/3")
H= 88 (34 2/3")
HA= 57 (22 1/3")
HS= 50 (19 3/4")

ARMCHAIRS

ARAN ISLES 20 JAMAIC	A 39
BAYNARD 21 LOUNGE MODERN	E 40
BROOK STREET 22 MAYFAI	₹ 41
BRYANT 23 MEDIN	42
CF1 24 MODERN METROPOLI	6 43
CJ 25 NEW BOHEMIAN ARTIST'	6 44
CLIVEDON 26 NEW BOHEMIAN SPINDL	E 45
COLORADO 27 NOBLE ESTAT	E 46
CONSERVATORY GARDEN 28 OLIVE	₹ 47
DEVONSHIRE 29 OVERLOOK WOVEN ROP	E 48
DOVER 30 PRYC	E 49
DUCHESS 31 PRYCE OCCASIONA	_ 50
DURHAM 32 RAYMON) 51
GRANT 34 SHELTER POIN	Г 52
HARWOOD 35 SOMERVILL	E 53
HEPPLEWHITE 36 STOW	E 54
HUDSON STREET 37 WRITER	5 55







ALFRED ARMCHAIR





WOODEN FINISHINGS













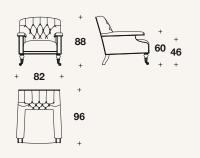




Distinguished by its Chesterfield-inspired tufted back, the Alfred club chair showcases wide paddle arms and a luxuriously deep seat. Antiqued nailhead trim details the regal silhouette, which is shown here upholstered in natural aniline leather and features hand-turned legs crafted from solid beechwood with front-facing casters.







ARMCHAIR: AFR (POL)

L= 82 (32 I/3")
D= 96 (37 2/3")
H= 88 (34 2/3")
HA= 60 (23 2/3")
HS= 46 (18")

ARAN ISLES ARMCHAIR





WOODEN FINISHINGS









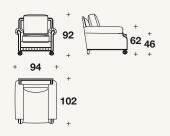




Casual elegance defines the Aran Isles collection, which unites solid wood with supple aniline leather. The chair is classically styled with rolled arms, brass nailhead trim and front-facing bun feet. Premium down cushions provide the perfect balance of softness and structure to the deep, comfortable seat.







ARMCHAIR: ARN (POL)

L= 94 (37")
D= 102 (40")
H= 92 (36 1/3")
HA= 62 (24 1/3")
HS= 46 (18")

BAYNARD SMALL ARMCHAIR





WOODEN FINISHINGS







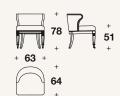




Designed with a curved wingback silhouette, the Baynard conversation chair features a solid wood frame and nailhead trim, plus it can be upholstered with your choice of upholstery covering. The front-facing sculptural legs are accented with hand-carved medallions and casters.







SMALL ARMCHAIR: BYN (POL)

L= 63 (24 2/3") D= 64 (25 1/3") H= 78 (30 2/3") HS= 51 (20")

BROOK STREET ARMCHAIR





WOODEN FINISHINGS











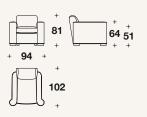




Inspired by the tailored luxury inherent to London's Savile Row, Ralph Lauren's Brook Street club chair is shown here upholstered in natural English cowhide, affording a soft hand and refined appearance. Set upon solid wood feet, the modish scale is complemented by inverted scroll arms.







ARMCHAIR: BRK (POL)

L= 94 (37")
D= 102 (40")
H= 81 (32")
HA= 64 (25 1/3")
HS= 51 (20")

BRYANT SMALL ARMCHAIR





WOODEN FINISHINGS







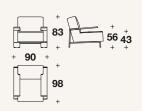




With its low profile and minimalist silhouette, the Bryant chair is inspired by classic cubist forms of the 1940s. It features wide paddle arms and a generously proportioned seat.







SMALL ARMCHAIR: BYA (POL)

L= 90 (35 1/3") D= 98 (38 2/3") H= 83 (32 2/3") HA= 56 (22") HS= 43 (17")

CF1 LOUNGE SMALL ARMCHAIR



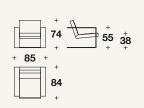




Inspired by Lauren's own Mclaren Fl Race Car, the CFl Lounge Chair sits at the heart of the Modern Driver collection. Introduced in 2003 as a hallmark of innovation and groundbreaking technology in home design, the CFl chair features the same high-tech fiber that shapes Formula 1 race cars with 71 layers of tissue carbon laid by hand to form a dramatic cantilevered frame that is lightweight yet incredibly strong. The sleek carbon fiber frame pairs effortlessly with a sumptuous saddle leather upholstery.







LOUNGE SMALL ARMCHAIR: CF1 (POL)

L= 85 (33 1/3")
D= 84 (33")
H= 74 (29")
HA= 55 (21 2/3")
HS= 38 (15")

CJ LOUNGE SMALL ARMCHAIR






WOODEN FINISHING

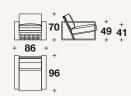


MEDIUM MAHOGANY

Ralph Lauren's signature CJ lounge chair invites admiration from every side with equestrian-inspired leather straps and contrasting biscuit-joint details. An open wood frame complements the angled back and low-slung seat.







LOUNGE SMALL ARMCHAIR: CJ1 (POL)

L= 86 (34") D= 96 (37 2/3") H= 70 (27 2/3") HA= 49 (19 1/4") HS= 41 (16 1/4")

CLIVEDON SMALL ARMCHAIR





WOODEN FINISHINGS



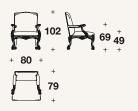




Ralph Lauren's Clivedon chair showcases an exquisitely carved solid wood frame inspired by the ornate style of Louis XVI. It features an upholstered seat and back with exposed arms and is punctuated with gleaming nailhead trim.







SMALL ARMCHAIR: CDN (POL)

L= 80 (31 1/3") D= 79 (31") H= 102 (40") HA= 69 (27") HS= 49 (19 1/4")

COLORADO ARMCHAIR AND OTTOMAN





WOODEN FINISHINGS











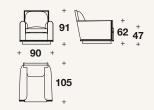


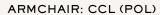


Grounded in American West design elements – an enduring source of inspiration for Mr Lauren – this 1940s-style lounge chair is shown here, hand-upholstered in soft cowhide and finished with bold nailhead trim and classic single-welt edges. It features a plush spring-down cushion and a solid maple wood plinth base.









L= 90 (35 I/3") D= 105 (41 I/3") H= 91 (35 2/3") HA= 62 (24 I/3") HS= 47 (18 2/4")



OTTOMAN: CCL (POU)

L= 77 (30 I/3") D= 60 (23 2/3") H= 50 (19 3/4")

CONSERVATORY GARDEN SMALL ARMCHAIR





WOODEN FINISHINGS



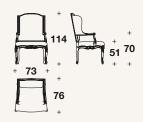




Emulating the silhouette of a classic Chippendale chair, this piece draws inspiration from 19th-century Regency-style design. The handcrafted frame is detailed with artfully carved leaf motifs, exposed wood arms and nailhead trim. Supple leather upholstery affords a polished appearance and a soft hand.







SMALL ARMCHAIR: CSY (POL)

L= 73 (28 2/3") D= 76 (30") H= 114 (45") HA= 70 (27 2/3") HS= 51 (20")

DEVONSHIRE WING SMALL ARMCHAIR





WOODEN FINISHINGS











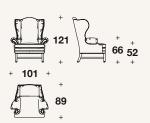




Offering a modern interpretation of the traditional winged silhouette, Ralph Lauren's Devonshire chair is shaped with slender lines and graceful contours. Trimmed with solid brass nailheads, it features delicately pleated rolled arms and a premium spring-down seat cushion, chosen to achieve the perfect balance of softness and structure.







WING SMALL ARMCHAIR: DVH (POL)

L= 101 (39 2/3") D= 89 (35") H= 121 (47 2/3") HA= 66 (26") HS= 52 (20 1/3")

DOVER SMALL ARMCHAIR





WOODEN FINISHINGS












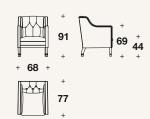




Taking cues from the classic British club chair, this interpretation features a scaled-down silhouette with button tufting at the back and sides. Tailored piping and nailhead trim accent the minimalist styling.







SMALL ARMCHAIR: DVE (POL)

L= 68 (26 2/3") D= 77 (30 1/3") H= 91 (35 2/3") HA= 69 (27") HS= 44 (17 1/4")

DUCHESS SALON SMALL ARMCHAIR





WOODEN FINISHINGS








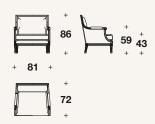




Paired with a generous cushion, the Duchess salon chair is crafted from solid wood with exquisite decorative carvings. Boasting clean, tailored lines, the stately silhouette features nailhead trim and upholstered armrests.







SALON SMALL ARMCHAIR: DUC (POL)

L= 81 (32") D= 72 (28 1/3") H= 86 (34") HA= 59 (23 1/3") HS= 43 (17")

DURHAM ARMCHAIR

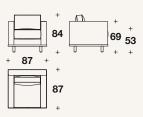


METAL FINISHINGS





The simple, modern form of the Durham Lounge Chair is wrapped in a rich saddle, double-stitched leather with a polished stainless-steel base, and an inviting upholstered seat covered in Italian charcoal wool.



ARMCHAIR: QNT (POL)

L= 87 (34 I/3") D= 87 (34 I/3") H= 84 (33") HA= 69 (27") HS= 53 (21")

DURHAM CHAISE LONGUE

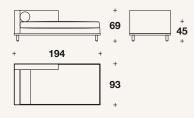


METAL FINISHINGS





Covered in a luxurious, charcoal Italian wool, the Durham Chaise has elegant details including saddle leather piping and buckle hardware reminiscent of the iconic Ricky bag. Its leather frame and polished stainless-steel legs offer a handsome, modern aesthetic.



RIGHT OR LEFT CHAISE LONGUE: QNT (CLD) - QNT (CLS)

L= 194 (76 1/3") D= 93 (36 2/3") H= 69 (27") HS= 45 (17 3/4")

GRANT ARMCHAIR





WOODEN FINISHINGS











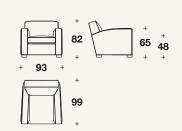




Styled after classic 1940s club chairs, the Grant is presented with cushioned curves enveloped in soft leather upholstery. Set upon solid wood block feet, this loungeworthy piece is detailed with saddle-stitched seams and brass nailhead trim.







ARMCHAIR: GRN (POL)

L= 93 (36 2/3") D= 99 (39") H= 82 (32 1/3") HA= 65 (25 2/3") HS= 48 (19")


HARWOOD SMALL ARMCHAIR



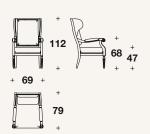




This Biedermeier-style wing chair features an exposed wood frame with hand-carved arms and turned legs. The upholstered cushions are accented by classic nailhead trim.







SMALL ARMCHAIR: HRW (POL)

L= 69 (27") D= 79 (31") H= 112 (44") HA= 68 (26 2/3") HS= 47 (18 2/4")

HEPPLEWHITE WING SMALL ARMCHAIR





WOODEN FINISHINGS













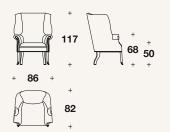




Generously padded for comfort and support, the Hepplewhite wing chair is defined by its lofty seat back and graceful winged silhouette. Accented with small-scale nailhead trim, the exaggerated profile is set upon artfully turned legs featuring front-facing casters.







WING SMALL ARMCHAIR: HEP (POL)

L= 86 (34")
D= 82 (32 1/3")
H= 117 (46")
HA= 68 (26 2/3")
HS= 50 (19 3/4")

HUDSON STREET LOUNGE SMALL ARMCHAIR AND 2 SEATER SOFA





METAL FINISHING

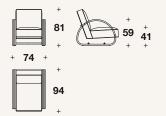


CHROME

With sleek contours and triple-band arms, Ralph Lauren's Hudson St. lounge chair embodies American modernism. Crafted from polished stainless steel, the streamlined frame is balanced with a deep cushioned seat and reclined back.

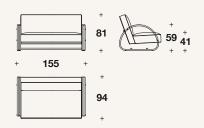






LOUNGE SMALL ARMCHAIR: HSL (POL)

L= 74 (29") D= 94 (37") H= 81 (32") HA= 59 (23 1/3") HS= 41 (16 1/4")



2 SEATER SOFA-LOVESEAT: HSL (D2)

L= 155 (61")
D= 94 (37")
H= 81 (32")
HA= 59 (23 1/3")
HS= 41 (16 1/4")

INDIAN COVE LODGE SMALL ARMCHAIR





WOODEN FINISHINGS





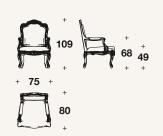




Drawing influence from Louis XV-style fauteuils, this open-arm chair is crafted from solid wood with exquisite hand-done rococo carvings throughout. Supple upholstery complements the ornate silhouette.







SMALL ARMCHAIR: ILO (POL)

L= 75 (29 2/3") D= 80 (31 1/3") H= 109 (43") HA= 68 (26 2/3") HS= 49 (19 1/4")

JAMAICA ARMCHAIR



ARMCHAIR | JAM (POL)



BIG ARMCHAIR | JA2 (POL)

WOODEN FINISHINGS











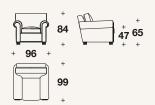




Inspired by elegant island living, the Jamaica salon chair provides plush, comfortable seating with a small-scale profile. Resting on low reeded block feet with gentle roll arms, the soft contours are expertly upholstered by hand and accented with classic nailhead trim.

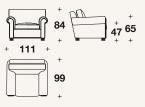






ARMCHAIR: JAM (POL)

L= 96 (38 2/3")
D= 99 (40 2/3")
H= 84 (34 1/3")
HA= 65 (24 2/3")
HS= 47 (19 1/4")



BIG ARMCHAIR: JA2 (POL)

L= III (43 2/3") D= 99 (39") H= 84 (33") HA= 65 (25 2/3") HS= 47 (18 2/4")

LOUNGE MODERNE SMALL ARMCHAIR






WOODEN FINISHINGS



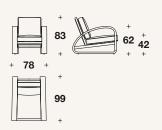




Showcasing elements of early 20th-century design, the Lounge Moderne chair features continuous, streamlined arms crafted from solid wood and accompanied by a woven cane seat and back rest. Offering a distinct recline, it's paired with premium cushions for lasting comfort.







SMALL ARMCHAIR: LMD (POL)

L= 78 (30 2/3") D= 99 (39") H= 83 (32 2/3") HA= 62 (24 1/3") HS= 42 (16 2/4")

MAYFAIR ARMCHAIR





WOODEN FINISHINGS













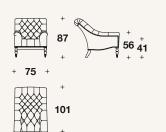




Ralph Lauren's Mayfair collection is inspired by the elegance of Mediterranean design with a hint of Old Hollywood glamour. Distinguished by classic tufting, this Charles X-style chair is crafted from solid wood with a canted back and gently curved seat. It's embellished with nailhead trim and front-facing casters.







ARMCHAIR: MYF (POL)

L= 75 (29 2/3") D= 101 (39 2/3") H= 87 (34 1/3") HA= 56 (22") HS= 41 (16 1/4")

MEDINA LOUNGE SMALL ARMCHAIR

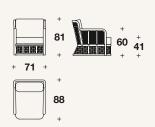




Ralph Lauren's Medina lounge chair updates the classic silhouette of a 1940s club chair with a woven wicker frame and plush cushioning for casual comfort.







LOUNGE SMALL ARMCHAIR: MDI (POL)

L= 71 (28") D= 88 (34 2/3") H= 81 (32") HA= 60 (23 2/3") HS= 41 (16 1/4")

MODERN METROPOLIS ARMCHAIR





WOODEN FINISHINGS



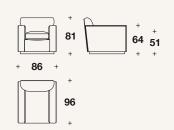




Exposed mahogany wood lends striking style to this American 1930s-inspired club chair, which is set upon a sleek plinth base and hand-upholstered with single welt trim matched with plush cushioning.







ARMCHAIR: MMC (POL)

L= 86 (34") D= 96 (37 2/3") H= 81 (32") HA= 64 (25 1/3") HS= 51 (20")

NEW BOHEMIAN ARTIST'S SMALL ARMCHAIR





WOODEN FINISHINGS













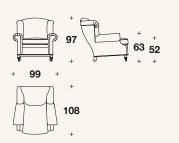




Soft contours lend bohemian sensibility to this English-style shelter chair. Distinguished by its winged seat back and pleated roll arms, the oversize silhouette is trimmed with nailheads and rests upon front-facing casters for ease of movement.







SMALL ARMCHAIR: NBH (POL)

L= 99 (39")
D= 108 (42 2/3")
H= 97 (38 1/3")
HA= 63 (24 2/3")
HS= 52 (20 1/3")

NEW BOHEMIAN SPINDLE SMALL ARMCHAIR





WOODEN FINISHINGS









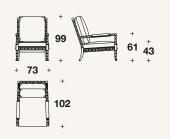




Drawing influence from the ornamental 19th-century English spool chair, this modern rendition features a turned wood frame with a deep upholstered seat, a plush back pillow and padded armrests for comfort.







SMALL ARMCHAIR: NBH (POL1)

L= 73 (28 2/3") D= 102 (40") H= 99 (39") HA= 61 (24") HS= 43 (17")

NOBLE ESTATE SMALL ARMCHAIR





WOODEN FINISHINGS











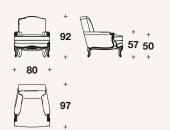




Embodying classic French elegance, the exquisitely contoured Noble Estate club chair is finely crafted from solid wood with decorative carvings. Nailhead trim traces the graceful silhouette, uniting frame and upholstery.







SMALL ARMCHAIR: NOB (POL)

L= 80 (31 1/3") D= 97 (38 1/3") H= 92 (36 1/3") HA= 57 (22 1/3") HS= 50 (19 3/4")

OLIVER SMALL ARMCHAIR





WOODEN FINISHINGS













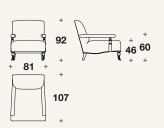




Ralph Lauren's luxurious interpretation of the traditional English library chair boasts an elongated seat, upholstered arms and a leisurely reclined back. With artful turned-wood details, the generous profile is finished with front-facing brass casters and a band of nailhead trim.







SMALL ARMCHAIR: OVE (POL)

L= 81 (32") D= 107 (42") H= 92 (36 1/3") HA= 60 (23 2/3") HS= 46 (18")

OVERLOOK WOVEN ROPE LOUNGE SMALL ARMCHAIR






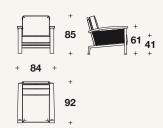
WOODEN FINISHING



Framed in solid oak with subtle curves, the Overlook chair is defined by nautical-inspired handwoven rush panels on each side. The well-balanced silhouette is paired with plush cushioning for casual comfort.







LOUNGE SMALL ARMCHAIR: OVL (POL)

L= 84 (33") D= 92 (36 I/3") H= 85 (33 I/3") HA= 61 (24") HS= 41 (16 1/4")

PRYCE ARMCHAIR





METAL FINISHING

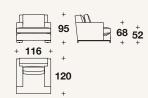


CHROME

Ralph Lauren's Pryce club chair embodies timeless style and iconic design. Resting on solid polished stainless steel feet, the square silhouette features plush cushioning and hand-tied springs for durability and comfort.







ARMCHAIR: PYC (POL)

L= 116 (45 2/3") D= 120 (47 1/3") H= 95 (37 1/3") HA= 68 (26 2/3") HS= 52 (20 1/3")

PRYCE OCCASIONAL SMALL ARMCHAIR





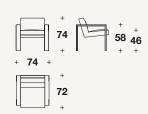
WOODEN FINISHING



The sculptural form of Ralph Lauren's Pryce chair is crafted from rich quartered rosewood with an open frame and hand-upholstered cushioning, designed to seemingly float above the minimalist silhouette.







OCCASIONAL SMALL ARMCHAIR: PYC (POL1)

L= 74 (29") D= 72 (28 I/3") H= 74 (29") HA= 58 (23") HS= 46 (18")

RAYMOND ARMCHAIR





WOODEN FINISHINGS











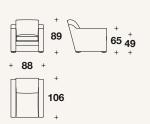




Inspired by the vast beauty of the Western frontier, Ralph Lauren's Raymond club chair achieves relaxed comfort through its slightly reclined seat back and generous spring-down cushioning. The clean profile is complemented by angled track arms and minimalist block feet crafted from solid wood.







ARMCHAIR: RYM (POL)

L= 88 (34 2/3")
D= 106 (41 2/3")
H= 89 (35")
HA= 65 (25 2/3")
HS= 49 (19 1/4")

SHELTER POINT ARMCHAIR





WOODEN FINISHINGS











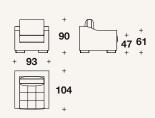




Capturing the relaxing comfort inherent to the Shelter Point lifestyle, this low-profile lounge chair features a deep silhouette with slightly curved arms and solid wood feet. The plush cushioning is enhanced with blind tufting at the seat, bringing subtle sophistication to the inviting design.







ARMCHAIR: SHT (POL)

L= 93 (36 2/3") D= 104 (41") H= 90 (35 1/3") HA= 61 (24") HS= 44 (18 2/4")

SOMERVILLE SMALL ARMCHAIR





WOODEN FINISHINGS














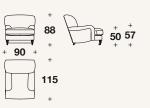




Plush, overstuffed cushioning and an exceptionally deep seat lend inviting comfort to the elegant Somerville chair, the oversize silhouette of which is complemented by a gently reclined back. Thoughtful details include pleated roll arms and artfully turned legs, which are finished with casters for ease of movement.







SMALL ARMCHAIR: SMV (POL)

L= 90 (35 1/3")
D= 115 (45 1/3")
H= 88 (34 2/3")
HA= 57 (22 1/3")
HS= 50 (19 3/4")

STOWE SALON SMALL ARMCHAIR





WOODEN FINISHINGS











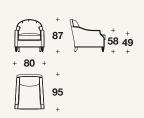




Hand-upholstered here in supple English cowhide, the Stowe salon chair's enveloping manner is achieved through its barrel-style seat back and sloped track arms. Detailed with classic nailhead trim, the handsome profile is supported by reeded wood feet.







SALON SMALL ARMCHAIR: STW (POL)

L= 80 (31 1/3") D= 95 (37 1/3") H= 87 (34 1/3") HA= 58 (23") HS= 49 (19 1/4")

WRITERS SMALL ARMCHAIR AND OTTOMAN





WOODEN FINISHINGS











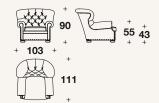




Timeless in style and meticulously crafted, the Writer's club chair shown here is upholstered in supple leather with classic tufting at the winged back. The substantial silhouette features roll arms, nailhead trim and bun feet.









L= 103 (40 2/3") D= 111 (43 2/3") H= 90 (35 1/3") HA= 55 (21 2/3") HS= 43 (17")



OTTOMAN: WRI (POU)

L= 81 (32") D= 69 (27") H= 41 (16 1/4")

STOOLS AND OTTOMANS

COTE D'AZUR 57

DUKE 58

FLORENCE 59

WESTOVER 60







COTE D'AZUR CROSS-BRACED STOOL





WOODEN FINISHINGS









Upholstered with classic saddle stitching, the Côte d'Azur stool is distinguished by its cross-braced silhouette, which is crafted from solid wood with a hand-applied finish.













CROSS-BRACED STOOL: COZ (SGA)

L= 58 (23") D= 43 (17") H= 43 (17")

DUKE ottoman

METAL FINISHINGS







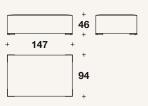
123

46

+ 123 +



L= 123 (48 1/3") D= 123 (48 1/3") H= 46 (18")



RECTANGULAR OTTOMAN: UKE (POUR)

L= 147 (58") D= 94 (37") H= 46 (18")

FLORENCE OTTOMAN





WOODEN FINISHINGS















Drawing inspiration from early Victorian forms, the Florence ottoman showcases elegant contours trimmed with gleaming nailheads. The whimsical silhouette is paired with a removable top cushion, which can be lifted to reveal interior storage.













OTTOMAN: FOE (POU)

L= 50 (19 3/4") D= 48 (19") H= 46 (18")

WESTOVER OTTOMAN





WOODEN FINISHINGS



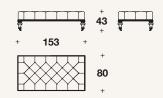




Ralph Lauren's Westover cocktail ottoman features deep channeled tufting and hand-turned wood legs with solid brass casters. Trimmed with delicately scaled nailheads, the low-slung silhouette allows for versatile styling and can be fashioned as a table or additional seating.







OTTOMAN: WOV (POU)

L= 153 (60 1/3") D= 80 (31 1/3") H= 43 (17")

BEDS

BROOK STREET 62

COTE D'AZUR 63

DALTON 64

DESERT MODERN 65


ELLIS 66

JAMAICA 67

SHELTER POINT 68

TOURVILLE 69







BROOK STREET BED





BED FOR MATTRESS 185X200 (73X78 2/3") | BRK (LE2)

WOODEN FINISHINGS

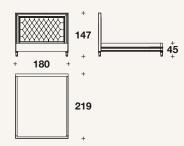






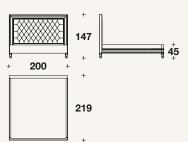


Inspired by the tailored luxury inherent to London's Savile Row, Ralph Lauren's Brook Street bed is shown here crafted from solid mahogany wood with natural cowhide upholstery. The generous headboard is enhanced with delicate tufting and elegant nailhead trim in the enduring style of a classic Chesterfield sofa.



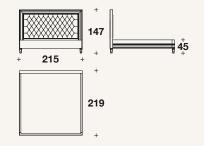
BED FOR MATTRESS 165x200 (65x78 2/3"): BRK (LE1)

L= 180 (71") D= 219 (86 1/3") H= 147 (58") HB= 45 (17 3/4")



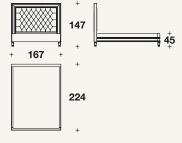
BED FOR MATTRESS 185x200 (73x78 2/3"): BRK (LE2)

L= 200 (78 2/3") D= 219 (86 1/3") H= 147 (58") HB= 45 (17 3/4")



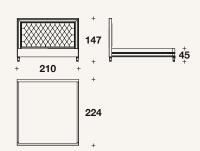
BED FOR MATTRESS 200x200 (78 2/3x78 2/3"): BRK (LE7)

L= 215 (84 2/3") D= 219 (86 1/3") H= 147 (58") HB= 45 (17 3/4")



BED FOR MATTRESS QUEEN USA 152x205 (60x80 2/3"): BRK (QUSA)

L= 167 (65 2/3") D= 224 (88 1/3") H= 147 (58") HB= 45 (17 3/4")



BED FOR MATTRESS KING USA 195x205 (76 2/3x80 2/3"): BRK (KUSA)

L= 210 (82 2/3") D= 224 (88 1/3") H= 147 (58") HB= 45 (17 3/4")

COTE D'AZUR





BED FOR MATTRESS 185X200 (73X78 2/3") | COZ (LE2)

WOODEN FINISHINGS





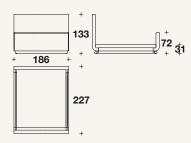






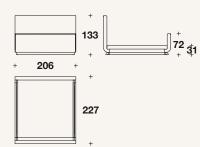


Enveloped in supple upholstery, the Côte d'Azure bed is framed in solid mahogany wood and elevated upon a sloped base with polished stainless steel accents. Expertly crafted by hand, the modern profile boasts soft contours and generous padding.



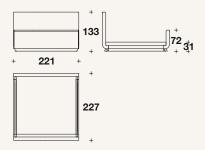
BED FOR MATTRESS 165x200 (65x78 2/3"): COZ (LE1)

L= 186 (73 1/3") D= 227 (89 1/3") H= 72-133 (28 1/3-52 1/3") HB= 31 (12 1/4")



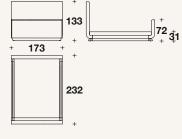
BED FOR MATTRESS 185x200 (73x78 2/3"): COZ (LE2)

L= 206 (81") D= 227 (89 1/3") H= 72-133 (28 1/3-52 1/3") HB= 31 (12 1/4")



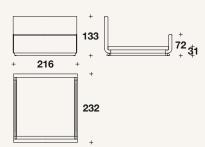
BED FOR MATTRESS 200x200 (78 2/3x78 2/3"): COZ (LE7)

L= 221 (87") D= 227 (89 1/3") H= 72-133 (28 1/3-52 1/3") HB= 31 (12 1/4")



BED FOR MATTRESS QUEEN USA 152x205 (60x80 2/3"): COZ (QUSA)

L= 173 (68") D= 232 (91 1/3") H= 72-133 (28 1/3-52 1/3") HB= 31 (12 1/4")



BED FOR MATTRESS KING USA 195x205 (76 2/3x80 2/3"): COZ (KUSA)

L= 216 (85") D= 232 (91 1/3") H= 72-133 (28 1/3-52 1/3") HB= 31 (12 1/4")

DALTON BED



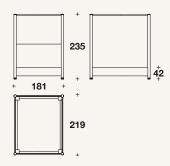
BED FOR MATTRESS 185X200 (73X78 2/3") | DAO (LE2)

METAL FINISHINGS



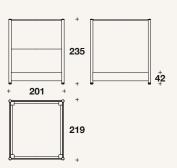


Our equestrian-inspired Dalton bed evokes the quality and crafting of English saddlery. The stately four-post silhouette is fully upholstered in supple aniline leather with contrast stitching and is accented with solid brass at the crossbars, caps and feet – a reference to the polished hardware that details Ralph Lauren's iconic RL50 handbag.



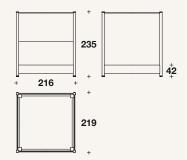
BED FOR MATTRESS 165x200 (65x78 2/3"): DAO (LE1)

L= 181 (71 1/3") D= 219 (86 1/3") H= 235 (92 2/3") HB= 42 (16 2/4")



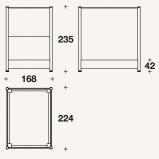
BED FOR MATTRESS 185x200 (73x78 2/3"): DAO (LE2)

L= 201 (79") D= 219 (86 1/3") H= 235 (92 2/3") HB= 42 (16 2/4")



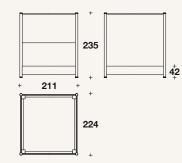
BED FOR MATTRESS 200x200 (78 2/3x78 2/3"): DAO (LE7)

L= 216 (85") D= 219 (86 1/3") H= 235 (92 2/3") HB= 42 (16 2/4")



BED FOR MATTRESS QUEEN USA 152x205 (60x80 2/3"): DAO (QUSA)

L= 168 (66") D= 224 (88 1/3") H= 235 (92 2/3") HB= 42 (16 2/4")



BED FOR MATTRESS KING USA 195x205 (76 2/3x80 2/3"): DAO (KUSA)

L= 211 (83") D= 224 (88 1/3") H= 235 (92 2/3") HB= 42 (16 2/4")

DESERT MODERN BED





BED FOR MATTRESS 185X200 (73X78 2/3") | DSM (LE2)

WOODEN FINISHINGS







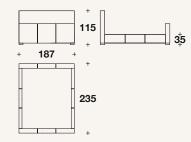






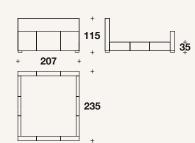


Inspired by the rustic spirit of the American West, Ralph Lauren's Desert Modern collection highlights the beauty of natural materials with a luxurious point of view. Featuring a modern slab headboard and footboard, this bed's tailored profile is crafted from solid wood with generous padding and hand-done upholstery.



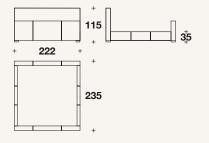
BED FOR MATTRESS 165x200 (65x78 2/3"): DSM (LE1)

L= 187 (73 2/3") D= 235 (92 2/3") H= 115 (45 1/3") HB= 35 (13 3/4")



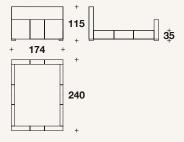
BED FOR MATTRESS 185x200 (73x78 2/3"): DSM (LE2)

L= 207 (81 I/3") D= 235 (92 2/3") H= 115 (45 I/3") HB= 35 (13 3/4")



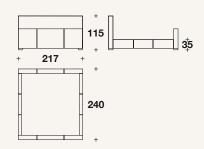
BED FOR MATTRESS 200x200 (78 2/3x78 2/3"): DSM (LE7)

L= 222 (87 I/3") D= 235 (92 2/3") H= II5 (45 I/3") HB= 35 (I3 3/4")



BED FOR MATTRESS QUEEN USA 152x205 (60x80 2/3"): DSM (QUSA)

L= 174 (68 2/3") D= 240 (94 1/3") H= 115 (45 1/3") HB= 35 (13 3/4")



BED FOR MATTRESS KING USA 195x205 (76 2/3x80 2/3"): DSM (KUSA)

L= 217 (85 1/3") D= 240 (94 1/3") H= 115 (45 1/3") HB= 35 (13 3/4")

ELLIS BED





VENEERED BED FOR MATTRESS 185X200 (73X78 2/3") | LLI (LE2E)

WOODEN FINISHINGS







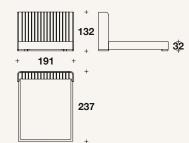






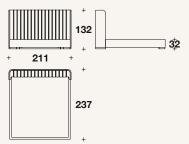


The stately Ellis Bed is wrapped in rosewood atop a stainless-steel base with a channeled saddle leather headboard inspired by the interior of Lauren's own 1958 MercedesBenz 300SL Roadster.



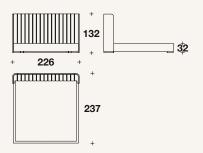
BED FOR MATTRESS 165x200 (65x78 2/3"): LLI (LEI) VENEERED: LLI (LEIE)

L= 191 (75 1/3") D= 237 (93 1/3") H= 132 (52") HB= 32 (12 2/4")



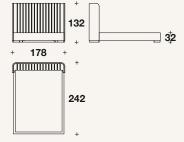
BED FOR MATTRESS 185x200 (73x78 2/3"): LLI (LE2) VENEERED: LLI (LE2E)

L= 211 (83") D= 237 (93 1/3") H= 132 (52") HB= 32 (12 2/4")



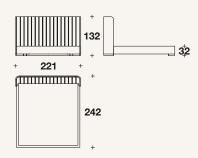
BED FOR MATTRESS 200x200 (78 2/3x78 2/3"): LLI (LE7) VENEERED: LLI (LE7E)

L= 226 (89") D= 237 (93 I/3") H= 132 (52") HB= 32 (12 2/4")



BED FOR MATTRESS QUEEN USA 152x205 (60x80 2/3"): LLI (QUSA) VENEERED: LLI (QUSAE)

L= 178 (70") D= 242 (95 1/3") H= 132 (52") HB= 32 (12 2/4")



BED FOR MATTRESS KING USA 195x205 (76 2/3x80 2/3"): LLI (KUSA) VENEERED: LLI (KUSAE)

L= 221 (87") D= 242 (95 1/3") H= 132 (52") HB= 32 (12 2/4")

JAMAICA BED





BED FOR MATTRESS 185X200 (73X78 2/3") | **JAA (LE2)**

WOODEN FINISHINGS







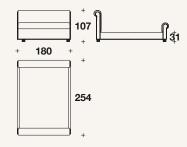






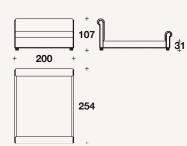


Inspired by elegant island living, the Jamaica bed features a scrolled headboard and footboard with supple padding and hand-upholstery. Notable details include low reeded block feet and gleaming nailhead trim.



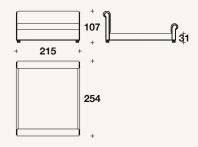
BED FOR MATTRESS 165x200 (65x78 2/3"): JAA (LE1)

L= 180 (71") D= 254 (100") H= 107 (42") HB= 31 (12 1/4")



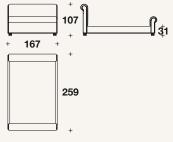
BED FOR MATTRESS 185x200 (73x78 2/3"): JAA (LE2)

L= 200 (78 2/3") D= 254 (100") H= 107 (42") HB= 31 (12 1/4")



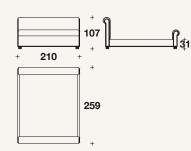
BED FOR MATTRESS 200x200 (78 2/3x78 2/3"): JAA (LE7)

L= 215 (84 2/3")
D= 254 (100")
H= 107 (42")
HB= 31 (12 1/4")



BED FOR MATTRESS QUEEN USA 152x205 (60x80 2/3"): JAA (QUSA)

L= 167 (65 2/3") D= 259 (102") H= 107 (42") HB= 31 (12 1/4")



BED FOR MATTRESS KING USA 195x205 (76 2/3x80 2/3"): JAA (KUSA)

L= 210 (82 2/3") D= 259 (102") H= 107 (42") HB= 31 (12 1/4")

SHELTER POINT BED





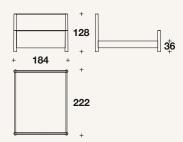
BED FOR MATTRESS 185X200 (73X78 2/3") | SHT (LE2)

WOODEN FINISHINGS



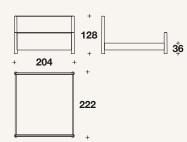


Made from solid wood with rich flecked details throughout the natural wood grain, the Shelter Point bed is distinguished by handsome upholstery at the headboard and footboard, with craftsmanship reminiscent of Japanese joinery where the rail meets the leg.



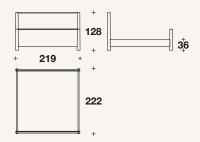
BED FOR MATTRESS 165x200 (65x78 2/3"): SHT (LE1)

L= 184 (72 1/3") D= 222 (87 1/3") H= 128 (50 1/3") HB= 36 (14 1/4")



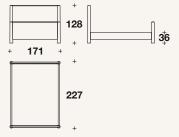
BED FOR MATTRESS 185x200 (73x78 2/3"): SHT (LE2)

L= 204 (80 1/3") D= 222 (87 1/3") H= 128 (50 1/3") HB= 36 (14 1/4")



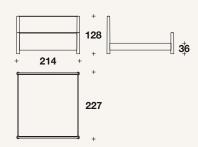
BED FOR MATTRESS 200x200 (78 2/3x78 2/3"): SHT (LE7)

L= 219 (86 1/3") D= 222 (87 1/3") H= 128 (50 1/3") HB= 36 (14 1/4")



BED FOR MATTRESS QUEEN USA 152x205 (60x80 2/3"): SHT (QUSA)

L= 171 (67 1/3") D= 227 (89 1/3") H= 128 (50 1/3") HB= 36 (14 1/4")



BED FOR MATTRESS KING USA 195x205 (76 2/3x80 2/3"): SHT (KUSA)

L= 214 (84 1/3") D=227 (89 1/3") H= 128 (50 1/3") HB= 36 (14 1/4")

TOURVILLE BED





BED FOR MATTRESS QUEEN USA 152X205 (60X80 2/3") | TUR (QUSA)






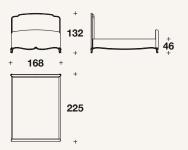




Beautiful contours of rich khaya wood outline the Tourville bed, which offers a modern interpretation of classic French design. Set upon decorative scroll feet, the elegant silhouette is expertly upholstered on the headboard, footboard and rails.

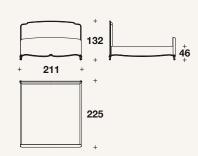






BED FOR MATTRESS QUEEN USA 152x205 (60x80 2/3"): TUR (QUSA)

L= 168 (66") D= 225 (88 2/3") H= 132 (52") HB= 46 (18")



BED FOR MATTRESS KING USA 195x205 (76 2/3x80 2/3"): TUR (KUSA)

L= 211 (83") D= 225 (88 2/3") H= 132 (30 1/3-52") HB= 46 (18")

BEDSIDE TABLES

BANKS 71

DUKE 72

HUDSON STREET 73

MILBANK 74

MODERN HOLLYWOOD 75

NEW BOHEMIAN 76

NOBLE ESTATE 77

THAYER 78

WARREN 79







BANKS BEDSIDE TABLE





WOODEN FINISHINGS







The Banks nightstand features a three-drawer silhouette veneered in quarter-sawn oak with rich flecked details throughout the natural wood grain. Carved alcoves call attention to the striking drawer pulls set within, which are masterfully crafted from stacked leather and hand-cast solid brass.







BEDSIDE TABLE: RMB (09)

L= 79 (31") D= 45 (17 3/4") H= 71 (28")

DUKE BEDSIDE TABLE







The Duke nightstand is inspired by 1930s-era styles and accented with polished stainless steel trim. The classic design features luxurious black glass panels at the top and has three drawers with soft-close glides.







BEDSIDE TABLE: RMB (30)

L= 91 (35 2/3") D= 55 (21 2/3") H= 76 (30")

HUDSON STREET BEDSIDE TABLE



WOODEN FINISHINGS



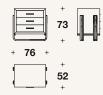






Distinguished by its iconic triple-band construction, Ralph Lauren's Hudson St. collection embodies American modernism. The three-drawer nightstand features a polished stainless steel frame and Art Decoinspired hardware.





BEDSIDE TABLE: RMB (36)

L= 76 (30") D= 52 (20 1/3") H= 73 (28 2/3")


MILBANK BEDSIDE TABLE







Highly figured with hand-carved embellishments, the Milbank collection draws inspiration from 18th-century Scottish dressers. Set upon traditional bun feet, this nightstand features two soft-close drawers with hand-turned decorative pulls and a hidden top drawer with concealed hardware. Book-matched mahogany veneers impart a striking grain pattern throughout.







BEDSIDE TABLE: RMB (10)

L= 91 (35 2/3") D= 56 (22") H= 76 (30")

MODERN HOLLYWOOD BEDSIDE TABLES







WOODEN FINISHING



Veneered in rich crown walnut with a solid base, this nightstand offers a modern take on classic Hollywood-inspired style. Featuring open shelving and a sleek top drawer, it's designed to be placed on the right-hand side of the bed, ensuring items are easily reachable.







LEFT BEDSIDE TABLE: RMB (29)

L= 76 (30") D= 48 (19") H= 70 (27 2/3")



RIGHT BEDSIDE TABLE: RMB (29)

L= 76 (30") D= 48 (19") H= 70 (27 2/3")

NEW BOHEMIAN BEDSIDE TABLE





WOODEN FINISHINGS





ARK MED OGANY MAHO

Embodying classic French elegance, the exquisitely contoured Noble Estate table is finely crafted from solid wood with a rich, swirled grain. Featuring an open shelf and a slender top drawer, the refined silhouette is embellished with solid brass details, including hand-cast ferrules and decorative hardware.





76 + 76 + 76 + 76 + 76 + 76

BEDSIDE TABLE: RCM (01)

L-D= Ø 76 (Ø 30") H= 76 (30")

NOBLE ESTATE BEDSIDE TABLE





WOODEN FINISHING

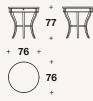
DARK



Embodying classic French elegance, the exquisitely contoured Noble Estate table is finely crafted from solid wood with a rich, swirled grain. Featuring an open shelf and a slender top drawer, the refined silhouette is embellished with solid brass details, including hand-cast ferrules and decorative hardware.







BEDSIDE TABLE: RCM (03)

L-D= Ø 76 (Ø 30") H= 77 (30 1/3")

THAYER BEDSIDE TABLE






WOODEN FINISHING





The Thayer collection offers a contemporary update to the equestrian lifestyle an enduring source of inspiration for Mr. Lauren. Reminiscent of the quality and craftmanship of English saddlery, the bedside chest is made of crown cerejeira with rich highs and lows throughout the grain. The three drawers are finished with leather-wrapped handles flanked by solid brass tips, each engraved with our signature monogram.





BEDSIDE TABLE: RMB (14)

L= 81 (32") D= 51 (20") H= 71 (28")

WARREN BEDSIDE TABLE

WOODEN FINISHINGS









Drawing inspiration from luxury sports cars, the Warren nightstand and chest embody a spirit of modernity and timeless design crafted from beautiful rosewood accented by sleek stainless-steel handles.



BEDSIDE TABLE: RMB (42)

L= 81 (32") D= 50 (19 3/4") H= 71 (28")

BENCHES

FLORENCE 81

MODERN HOLLYWOOD 82

NOBLE ESTATE 83

OS DE MOUTON 84

THAYER 85







FLORENCE BED BENCH





WOODEN FINISHINGS











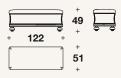


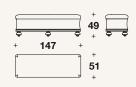


Drawing inspiration from early Victorian forms, the Florence bench features a semi-attached top cushion that can be lifted to reveal interior storage. Sized to complement the foot of a queen or king bed, the whimsical silhouette is trimmed with gleaming nail-heads and rests on hand-turned wood feet.









QUEEN BED BENCH WITH STORAGE: FOE (PAN)

L= 122 (48") D= 51 (20") H= 49 (19 1/4")

KING BED BENCH WITH STORAGE: FOE (PAN1)

L= 147 (58") D= 51 (20") H= 49 (19 1/4")

MODERN HOLLYWOOD BED BENCH





WOODEN FINISHINGS











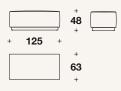


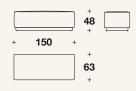


Sized to complement the foot of a queen or king bed, this modern bench is hand-upholstered with ample padding and supported by a recessed plinth base crafted from solid wood.









QUEEN BED BENCH: MHO (PAN1)

L= 125 (49") D= 63 (24 2/3") H= 48 (19")

KING BED BENCH: MHO (PAN)

L= 150 (59") D= 63 (24 2/3") H= 48 (19")

NOBLE ESTATE BENCH





WOODEN FINISHINGS











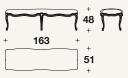




Embodying classic French elegance, the exquisitely contoured Noble Estate bench is finely crafted from solid wood with carved scrolls and cloven feet. Nailhead trim traces the graceful silhouette, uniting frame and upholstery.







BENCH: NOB (PAN)

L= 163 (64 1/3") D= 51 (20") H= 48 (19")

OS DE MOUTON BENCH





WOODEN FINISHINGS









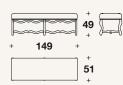




Masterfully crafted from solid wood and trimmed with classic nailheads, Ralph Lauren's Os de Mouton bench is informed by Louis XIV-style elegance. The hand-upholstered cushion is presented with a tailored silhouette and single-welt edges.







BENCH: OSM (PAN)

L= 149 (58 2/3") D= 51 (20") H= 49 (19 1/4")

THAYER BENCH





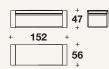
WOODEN FINISHING



The Thayer collection offers a contemporary update to the equestrian lifestyle – an enduring source of inspiration for Mr Lauren. Reminiscent of the quality and crafting of English saddlery, this upholstered bed bench is veneered in crown cerejeira with contrasting biscuit joint details.







BENCH: TYR (PAN)

L= 152 (60") D= 56 (22") H= 47 (18 2/4")

TABLES AND DESKS

- BROOK STREET 87
 - DALEHURST 88
 - DUKE 89
 - ELDRIDGE 90
 - HEIRESS 91
 - HOFFMAN 92
- HUDSON STREET 93
 - LANGHAM 94
 - MAYFAIR 95
 - MOORE 96
 - ONE FIFTH 97
 - PARKER 98
 - THAYER 99
 - WELLS 100







BROOK STREET DESK





WOODEN FINISHING

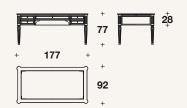


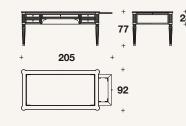


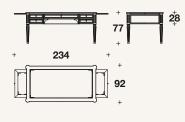
Inspired by the tailored luxury inherent to London's Savile Row, Ralph Lauren's interpretation of the Napoleon III desk is crafted from solid mahogany wood with a hand-applied finish. Five slender drawers and two pull-out writing shelves are set beneath the elegant buffalo leather top, which features masterfully hand-tooled silver leafing.











OPEN WITH RIGHT EXTENSION

OPEN WITH TWO EXTENSIONS

DESK: RTB (05)

L= 177-205-234 (69 2/3-80 2/3-92") D= 92 (36 1/3") H= 77 (30 1/3") THK= 28 (11")

DALEHURST LIBRARY TABLE






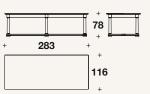
WOODEN FINISHING



Subtle yet elegant, Ralph Lauren's Dalehurst library table is crafted from solid wood with fine crown veneers. It features hand-carved pillar supports and intricately detailed stretchers.







LIBRARY TABLE: CTR (08)

L= 283 (III I/3") D= II6 (45 2/3") H= 78 (30 2/3")

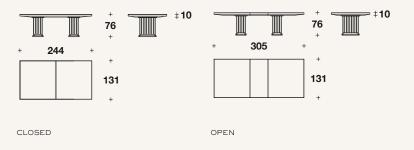
DUKE TABLE







Inspired by 1930s-era designs, the Duke dining table boasts dual fluted pedestals resting on polished bases. The stepped platform top provides generous surface space and is equipped with a leaf, allowing for an extended footprint.



EXTENDABLE RECTANGULAR TABLE: RTB (08)

L= 244-305 (96-120") D= 131 (51 2/3") H= 76 (30") THK= 10 (4")

ELDRIDGE TABLE





WOODEN FINISHINGS

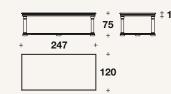




With stately pillar legs and a hand-carved stretcher, Ralph Lauren's Eldridge collection recalls traditional British dining tables. Set upon classic bun feet, the top showcases handsome crown mahogany veneers with elaborate stepped molding at the apron. Three leaves allow for an extended footprint.

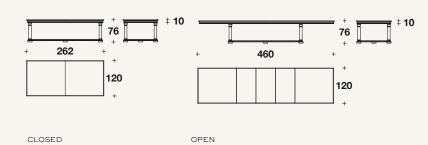






RECTANGULAR TABLE: RTB (11)

L= 247 (97 1/3") D= 120 (47 1/3") H= 75 (29 2/3") THK= 10 (4")



EXTENDABLE RECTANGULAR TABLE: RTB (02)

L= 262-460 (103-181") D= 120 (47 1/3") H= 76 (30") THK= 10 (4")

HEIRESS **TABLE**





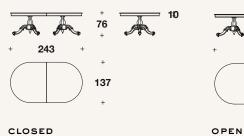
WOODEN FINISHINGS

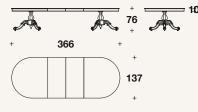


The Heiress double-pedestal dining table draws influence from traditional European design with a sizeable racetrack top and elegant brass cross-banding at the apron. The impressive scale is matched by exquisite details, including dual pedestals with hand-carved lion's paw feet and casters forged from solid brass. Two leaves allow for an extended footprint.









EXTENDABLE TABLE: RTB (12)

L= 243-366 (95 2/3-144") D= 137 (54") H= 76 (30") THK= 10 (4")

HOFFMAN ROUND TABLE





WOODEN FINISHINGS

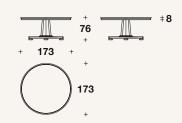




Ralph Lauren's Hoffman table features a nine-sided faceted pedestal and bowed tripod base with classic bun feet. Its robust profile showcases the wood's natural grain for a warm, inviting look.







ROUND TABLE: RTB (17)

L-D= Ø 173 (Ø 68") H= 76 (30") THK= 8 (3 1/4")

HUDSON STREET EXTENDABLE TABLE



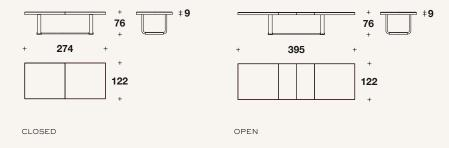
WOODEN FINISHINGS







The Hudson Street Dining Table features a tubular base with a polished stainless-steel crossbar balanced by a rich mahogany top for a modern and elegant appeal.



EXTENDABLE TABLE: RTB (13)

L= 274-395 (108-155 1/2") D= 122 (48") H= 76 (30") THK= 9 (3 2/4")

LANGHAM TABLE AND DESK





DESK | RTB (06)

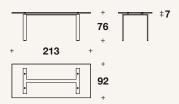
METAL FINISHING



Ralph Lauren's Langham desk is designed with a lustrous glass top, stainless steel frame and contemporary hardware. Its ample surface space lends to its use as an office desk or a salon-size dining table.

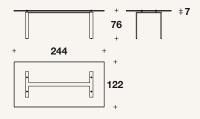






DESK: RTB (06)

L= 213 (84") D= 92 (36 1/3") H= 76 (30") THK= 7 (2 3/4")



RECTANGULAR TABLE: RTB (10)

L= 244 (96") D= 122 (48") H= 76 (30") THK=7 (2 3/4")

MAYFAIR TABLE





WOODEN FINISHING

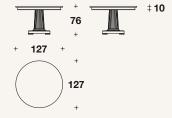


MEDIUM MAHOGAN

Ralph Lauren's Mayfair collection is inspired by the elegance of Mediterranean design with a hint of Old Hollywood glamour. Impeccably crafted from solid mahogany wood with a rich swirled grain and handapplied finish, the double-pedestal table is supported by two tapered reed columns, each sitting upon a plinth base. Two leaves allow for an extended footprint.

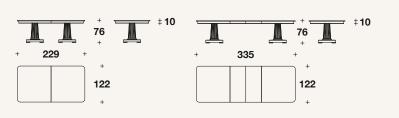






ROUND TABLE: RTB (16)

L-D= Ø 127 (Ø 50") H= 76 (30") THK= 10 (4")



EXTENDABLE RECTANGULAR TABLE: RTB (15)

L= 229-335 (90-132") D= 122 (48") H= 76 (30") THK= 10 (4")

MOORE ROUND TABLE





WOODEN FINISHING



MARBLE FINISHINGS



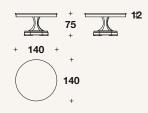




Inspired by a vintage table installed at Palazzo Ralph Lauren in Milan, the Moore center hall table is crafted from solid wood with hand-selected veneers that call attention to the striking grain. Set upon a geometric base, this piece features hand-carved ribbing at the apron and an angular center pillar with beautifully sloped contours. It's topped with polished Nero Marquina marble.







MARBLE ROUND TABLE: RTB (18M)

L-D= Ø 140 (Ø 55") H= 75 (29 2/3") THK= 12 (4 3/4")

ONE FIFTH DESK





WOODEN FINISHING

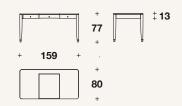


BLACK

Ralph Lauren's One Fifth Paris desk finds inspiration in the elegance of 1920s French design. Details include a leather writing inset, three slender drawers, and tapered legs accented with gleaming ferrules.







DESK: RTB (22)

L= 159 (62 2/3") D= 80 (31 1/3") H= 77 (30 1/3") THK= 13 (5")

PARKER CONSOLE TABLE




WOODEN FINISHING

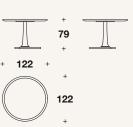




Ralph Lauren's modern take on the classic English hall table, the Parker is designed with a flared column that seamlessly flows into its graceful tripod base. Crafted from solid wood, it features a hand-painted rosewood finish and is topped with Nero Marquina, distinguished by its striking white vein pattern. Here, the luxurious stone is presented with a carved border and chamfered edges.







CONSOLE TABLE: RMB (43)

L-D= Ø 122 (Ø 48") H= 79 (31")

THAYER TABLE





WOODEN FINISHING

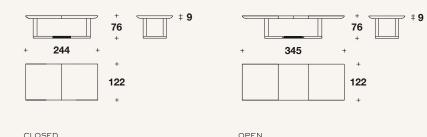


LIGHT MAHOGANY

The Thayer collection offers a contemporary update to the equestrian lifestyle – an enduring source of inspiration for Mr Lauren. Reminiscent of the quality and crafting of English saddlery, the dining table is made of crown cerejeira with a natural brass inlay. The modern silhouette has a sculptural crossed base wrapped with leather and features two leaves, which allow for an extended footprint whenever needed.







EXTENDABLE RECTANGULAR TABLE: RTB (14)

L= 244-345 (96-135 2/3") D= 122 (48") H= 76 (30") THK= 9 (3 2/4")

WELLS DESK



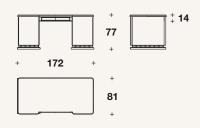
WOODEN FINISHINGS

METAL FINISHING

DARK MEDIUM MAHOGANY

CHROME

Ralph Lauren's Wells desk is masterfully crafted from solid wood with hand-carved fluting at the base and polished stainless steel molding at the top. Bringing together Art Deco styling and an executive aesthetic, the stately profile features a lockable pencil drawer and two spacious storage compartments with adjustable shelving at the interior.



DESK: RTB (20)

L= 172 (67 2/3") D= 81 (32") H= 77 (30 1/3") THK= 14 (5 2/4")

CHAIRS

BROOK STREET 102

CF1 103

CLIVEDON 104

CUTLER 105

DALTON 106

DUKE 107

GREENPORT 108

HITHER HILLS STUDIO 109

HOLBROOK 110

JAMAICA WOVEN III

JOSHUA TREE 112

LAWSON 113

MAYFAIR 114

NOBLE ESTATE 115

PARKER 116







BROOK STREET CHAIR





WOODEN FINISHINGS













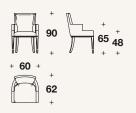




Inspired by the tailored luxury inherent to London's Savile Row, Ralph Lauren's Brook Street dining armchair is upholstered in natural cowhide, affording a soft hand and refined appearance. Set upon solid beechwood legs with classic ferrules, the stepped profile is accented with gleaming nailhead trim.







CHAIR: SDR (08)

L= 60 (23 2/3") D= 62 (24 1/3") H= 90 (35 1/3") HA= 65 (25 2/3") HS= 48 (19")

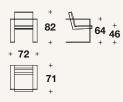
CF1



FINISHING

CARBON FIBER

Offering the same innovative technology and high-tech carbon fiber frame paired with saddle leather upholstery, the CFl Dining Chair features a more narrow and taller sitting silhouette perfectly suited for dining.



CHAIR: SDR (22)

L= 72 (28 I/3") D= 71 (28") H= 82 (32 I/3") HA= 64 (25 I/3") HS= 46 (18")

CLIVEDON





WOODEN FINISHING

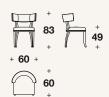


MEDIUM ROSEWOOD

The Clivedon dining chair is upholstered in soft, polished leather with a gently curved seat back. Resting upon signature sabre legs, it's exquisitely veneered in faux macassar and detailed with classic nailhead trim.







CHAIR: SDR (03)

L= 60 (23 2/3") D= 60 (23 2/3") H= 83 (32 2/3") HS= 49 (19 1/4")

CUTLER





WOODEN FINISHINGS



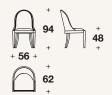


М

The elegant sloped seat back of Ralph Lauren's Cutler dining chair is masterfully crafted from solid wood and trimmed with delicately scaled nailheads. The handsome profile is shown here upholstered in natural aniline leather for a polished sheen and soft hand.







CHAIR: SDR (21)

L= 56 (22") D= 62 (24 1/3") H= 94 (37") HS= 48 (19")

DALTON CHAIR





WOODEN FINISHINGS



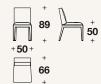




The equestrian-inspired Dalton chair evoque the quality and craftsmanship of English saddlery. Saddle leather that celebrates its natural texture wraps the mahogany frame and features saddle-stitched seams.

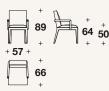






CHAIR: SDR (09)

L= 50 (19 3/4") D= 66 (26") H= 89 (35") HS= 50 (19 3/4")



CHAIR WITH ARMRESTS: SDR (09B)

L= 57 (22 1/3") D= 66 (26") H= 89 (35") HA=64 (25 1/3") HS= 50 (19 3/4")

DUKE CHAIR





WOODEN FINISHINGS











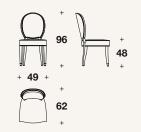




Subtle contours enhance the classic silhouette of Ralph Lauren's Duke dining armchair, which is crafted from solid wood and hand-upholstered in natural cowhide. Polished nailhead trim affords an elegant finish.

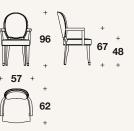






CHAIR: SDR (06)

L= 49 (19 1/4") D= 62 (24 1/3") H= 96 (37 2/3") HS= 48 (19")



CHAIR WITH ARMRESTS: SDR (06B)

L= 57 (22 I/3") D= 62 (24 I/3") H= 96 (37 2/3") HA= 67 (26 I/3") HS= 48 (19")

GREENPORT DIRECTOR'S SMALL ARMCHAIR



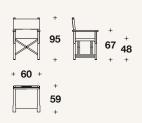




Ralph Lauren's modern interpretation of the iconic director's chair combines rich mahogany wood with supple woven canvas and polished stainless steel trim. The contemporary profile is enhanced with a lace-up detail at the back, with slender ties crafted from hand-dyed leather.







DIRECTOR'S SMALL ARMCHAIR: SDR (15)

L= 60 (23 2/3") D= 59 (23 1/3") H= 95 (37 1/3") HA= 67 (26 1/3") HS= 48 (19")

HITHER HILLS STUDIO SMALL ARMCHAIR





WOODEN FINISHINGS













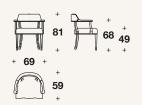




Ralph Lauren updates the classic English banker chair with a curved seat back that extends to form slender armrests. Crafted from solid wood with hand-crafted upholstery, this versatile chair is finished with polished ferrules and nailhead trim.







SMALL ARMCHAIR: SDR (IOB)

L= 69 (27")
D= 59 (23 1/3")
H= 81 (32")
HA= 68 (26 2/3")
HS= 49 (19 1/4")

HOLBROOK DIRECTOR'S SMALL ARMCHAIR





WOODEN FINISHINGS







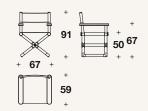




With an enduring silhouette reminiscent of Old Hollywood glamour, Ralph Lauren offers a modern take on the iconic director's chair. Masterfully crafted from solid mahogany wood with a cross-braced frame, it features American cow hide at the seat and back and is accented with bronze-tone ferrules.







DIRECTOR'S SMALL ARMCHAIR: SDR (02)

L= 67 (26 1/3") D= 59 (23 1/3") H= 91 (35 2/3") HA= 67 (26 1/3") HS= 50 (19 3/4")

JAMAICA WOVEN CHAIR





Modeled after classic cabana seating, the Jamaica dining chair is designed with gentle curves throughout its woven wicker frame. The swooped arms are detailed with handle openings for easy portability.







CHAIR: SDR (18)

L= 61 (24") D= 66 (26") H= 88 (34 2/3") HA= 67 (26 1/3") HS= 51 (20")

JOSHUA TREE CHAIR

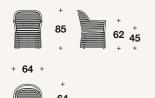




Basket-woven with natural lampacanay, Ralph Lauren's Joshua Tree dining chair nods to the relaxed style of a beachside cabana. The sheltering barrel silhouette is paired with an upholstered seat.







CHAIR: SDR (19)

L= 64 (25 1/3") D= 64 (25 1/3") H= 85 (33 1/3") HA= 62 (24 1/3") HS= 45 (17 3/4")

LAWSON CHAIR





WOODEN FINISHINGS













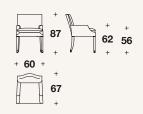




Polished nickel corner brackets and gleaming ferrules lend modern luxury to this versatile armchair, which is crafted from solid wood with rear-facing saber legs and a cushioned seat.







CHAIR: SDR (20)

L= 60 (23 2/3") D= 67 (26 1/3") H= 87 (34 1/3") HA= 62 (24 1/3") HS= 56 (22")

MAYFAIR CHAIR





WOODEN FINISHINGS













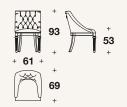




Ralph Lauren's Mayfair collection is inspired by the elegance of Mediterranean design with a hint of Old Hollywood glamour. Trimmed with delicately scaled nailheads, this dining chair features gracefully curled wooden arms and hand-upholstery.







OCCASIONAL SMALL ARMCHAIR: SDR (23)

L= 61 (24") D= 69 (27") H= 93 (36 2/3") HS= 53 (21")

NOBLE ESTATE CHAIR





WOODEN FINISHINGS














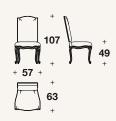




Embodying classic French elegance, the exquisitely contoured Noble Estate dining side chair is finely crafted from solid wood with carved scrolls and cloven feet. Nailhead trim traces the graceful silhouette, uniting frame and upholstery.







CHAIR: SDR (11)

L= 57 (22 I/3") D= 63 (24 2/3") H= 107 (42") HS= 49 (19 1/4")

PARKER CHAIR





WOODEN FINISHINGS













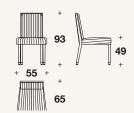




Recalling the exquisite detailing of a vintage automobile seat, Ralph Lauren's Parker dining side chair features channelled upholstery with expert stitchwork and ample padding. Polished stainless steel ferrules afford sleek contrast to the rich wood grain.

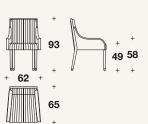






CHAIR: SDR (07)

L= 55 (21 2/3") D= 65 (25 2/3") H= 93 (36 2/3") HS= 49 (19 1/4")



CHAIR WITH ARMRESTS: SDR (07B)

L= 62 (24 I/3") D= 65 (25 2/3") H= 93 (36 2/3") HA= 58 (23") HS= 49 (19 I/4")

BAR STOOLS AND BAR CARTS

DALTON 118

DUKE 118


HITHER HILLS STUDIO 118

DUKE 119

ONE FIFTH 120



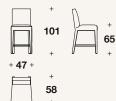




DALTON BAR STOOL AND COUNTER STOOL

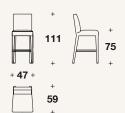
METAL FINISHINGS





COUNTER STOOL: DAO (SGA1)

L= 47 (18 2/4") D= 58 (23") H= 101 (39 2/3") HS= 65 (25 2/3")



HIGH BAR STOOL: DAO (SGA)

L= 47 (18 2/4") D= 59 (23 1/3") H= 111 (43 2/3") HS= 75 (29 2/3")

DUKE BAR STOOL AND COUNTER STOOL

WOODEN FINISHINGS









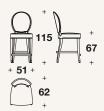






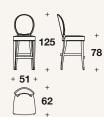






COUNTER STOOL: UKE (SGA1)

L= 51 (20") D= 62 (24 1/3") H= 115 (45 1/3") HS= 67 (26 1/3")



HIGH BAR STOOL: UKE (SGA)

L= 51 (20") D= 62 (24 1/3") H= 125 (49 1/3") HS= 78 (30 2/3")

HITHER HILLS STUDIO BAR STOOL AND COUNTER STOOL

WOODEN FINISHINGS







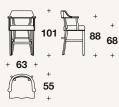






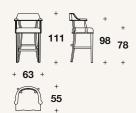






COUNTER STOOL: HIT (SGA1)

L= 63 (24 2/3") D= 55 (21 2/3") H= 101 (39 2/3") HA= 88 (34 2/3") HS= 68 (26 2/3")



HIGH BAR STOOL: HIT (SGA)

L= 63 (24 2/3") D= 55 (21 2/3") H= III (43 2/3") HA= 98 (38 2/3") HS= 78 (30 2/3")

DUKE BAR CART





WOODEN FINISHINGS







Exquisitely constructed from solid hardwood, the Duke bar cart is inspired by 1930s-era styles and accented with polished stainless steel hardware, including casters for easy movement. Three shelves and an eight-bottle rack provide ample room for glassware and spirits.







BAR CART: RMB (38)

L= 94 (37") D= 56 (22") H= 89 (35")

ONE FIFTH BAR CART



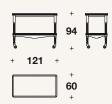




Every detail of Ralph Lauren's One Fifth drinks trolley exhibits Art Deco-inspired elegance, from the perforated stainless steel trim to the sweeping apron. Skilfully crafted from mahogany with a hand-applied finish, the two-tier silhouette rests upon polished casters, allowing for effortless movement.







SERVING TROLLEY: RMB (03)

L= 121 (47 2/3") D= 60 (23 2/3") H= 94 (37")

COFFEE AND SIDE TABLES

137	MAYFAIR	122	ALDRICH
138	MODERN DRUM	124	ALWYN
139	MODERN HOLLYWOOD	125	ANGELINE
140	NEW BOHEMIAN	126	BEEKMAN
141	PARKER	127	BRIXTON
142	PELHAM	128	CANNES
143	PENTHOUSE SUITE FLUTED	129	CF1
144	PERRIN	130	DALTON
145	REDDING	132	DUKE
146	SHELTER POINT	133	HAYLES
147	STERLING	134	JAMAICA
148	THAYER	135	LANGHAM
149	TURNER	136	MANCHESTER









ALDRICH SIDE TABLE



WOODEN FINISHINGS

METAL FINISHING

MEDIUM

LIGHT

CHROME

The handsome Aldrich Side Table features a central stainless-steel column with three tiers of round shelves in an exquisite burl wood.







SIDE TABLE: CTR (39)

L-D= Ø 46 (Ø 18") H= 59 (23 1/3")

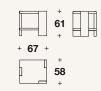
ALDRICH COCKTAIL AND END TABLES



COCKTAIL TABLE | CTR (33)

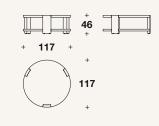


Rich mahogany and polished stainless-steel pair effortlessly in this sculptural design offered in both a round and rectangular silhouette.



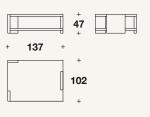
END TABLE: CTR (25)

L= 67 (26 I/3") D= 58 (23") H= 61 (24")



ROUND COCKTAIL TABLE: CTR (38)

L-D= Ø 117 (Ø 46") H= 46 (18")



COCKTAIL TABLE: CTR (33)

L= 137 (54") D= 102 (40") H= 47 (18 2/4")

ALWYN ACCENT TABLE





WOODEN FINISHINGS





This versatile accent table is crafted from solid wood with a hand-applied finish that imparts rich dimension. Resting on classic bun feet with a tripod base, the pillar and top are defined by distinct octagonal contours.





ACCENT TABLE: CTR (20)

L-D= Ø 48 (Ø 19") H= 61 (24")

ANGELINE END TABLE





WOODEN FINISHING



BLACK CHINOISERIE

Inspired by 19th-century design, the Angeline end table is crafted from quartered mahogany wood with an exquisite hand-painted chinoiserie motif. Detailed with gadroon edges, the table's profile features a classic baluster pedestal set upon a sculptural tripartite base, which is masterfully carved by hand.





52 + 53 + + 53 + 53 +

END TABLE: CTR (45)

L-D= Ø 53 (Ø 21") H= 52 (20 1/3")

BEEKMAN COCKTAIL TABLE





WOODEN FINISHINGS

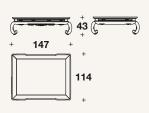




The chinoiserie-inspired silhouette of Ralph Lauren's Beekman cocktail table is enhanced by artful hand-carved details, including an inset border motif and an intricate, lacelike apron. Set upon sculptural Mingstyle legs, the solid mahogany wood frame showcases a swirled grain with rich highs and lows throughout.







COCKTAIL TABLE: CTR (06)

L= 147 (58") D= 114 (45") H= 43 (17")

BRIXTON ACCENT AND END TABLES



END TABLE | CTR (26)



ACCENT TABLE | CTR (02)

METAL FINISHINGS





Designed with a modern acrylic top and base, Ralph Lauren offers a sleek interpretation of the classic end table. The streamlined frame is crafted from polished stainless steel and detailed with hand-cast hardware.









ACCENT TABLE: CTR (02)

L-D= Ø 41 (Ø 16 1/4") H= 57 (22 1/3") END TABLE: CTR (26)

L= 58 (23") D= 59 (23 1/3") H= 61 (24")

CANNES ACCENT AND END TABLES



GUERIDON ACCENT TABLE | CTR (OI)



GUERIDON END TABLE | CTR (07)

MARBLE FINISHINGS











METAL FINISHINGS

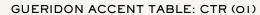


The neoclassical-inspired Cannes Guéridon accent table showcases a sculptural base with intricate engraved scrolls and lion's paw feet, which are expertly cast and finished by hand. It's topped with polished Volakas marble, an exquisite variety sourced from Greece and distinguished by its elegant tonal vein pattern.

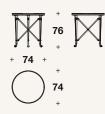








L-D= Ø 43 (Ø 17") H= 48 (19")



GUERIDON END TABLE: CTR (07)

L-D= Ø 74 (Ø 29") H= 76 (30")

CF1 SIDE TABLES



ROUND SIDE TABLE | CTR (40)

WOODEN FINISHINGS







The sculptural Carbon Fiber side tables are offered in a round and square silhouette with rich rosewood shelves and carbon fiber legs showcasing an equally elegant and innovative design.









ROUND SIDE TABLE: CTR (40)

L= 66 (26") D= 65 (25 2/3") H= 48 (19")

SQUARED SIDE TABLE: CTR (41)

L= 56 (22") D= 61 (24") H= 48 (19")

DALTON ACCENT AND SIDE TABLES



ACCENT AND SIDE TABLES | CTR (21) - CTR (18)



SIDE TABLE | CTR (21)

METAL FINISHINGS





Grounded in the richness of materials, the equestrian-inspired Dalton accent table evokes the quality and crafting of English saddlery. The modern two-tier silhouette highlights exquisite features, including leather-wrapped legs with contrast stitchwork and bronze mirrored tops framed in solid brass.









ACCENT TABLE: CTR (18)

L-D= Ø 37 (Ø 14 2/4") H= 49 (19 1/4") SIDE TABLE: CTR (21)

L= 53 (21") D= 51 (20") H= 61 (24")

DALTON NESTING END AND COCKTAIL TABLES



COCKTAIL TABLE | CTR (13)



NESTING END TABLES | CTR (22)

WOODEN FINISHING

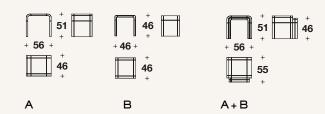




Our equestrian-inspired Dalton nesting end tables evoke the quality and crafting of English saddlery. The solid mahogany frame is wrapped with supple aniline leather on both sides and features double top-stitched details. Designed to nest when not in use, the waterfall edges are enhanced with contemporary brass sled feet.

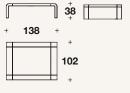








Α	В	A + B
	L= 46 (18")	L= 56 (22")
D= 46 (18") H= 51 (20")	D= 46 (18") H= 46 (18")	D= 55 (21 2/3") H= 51 (20")



COCKTAIL TABLE: CTR (13)

L= 138 (54 1/3") D= 102 (40") H= 38 (15")

DUKE COCKTAIL TABLE





WOODEN FINISHINGS

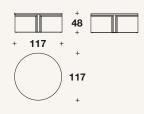




Inspired by 1930s-era designs and exquisitely veneered in rich rosewood, this quintet offers a distinctive take on the classic nesting table, with four smaller components that seamlessly fit underneath the round central table and can be employed as additional tables or seating.







COCKTAIL TABLE + NO. 4 STOOLS: CTR (04)

L-D= Ø 117 (Ø 46") H= 48 (19")

HAYLES SIDE TABLE





WOODEN FINISHING



MEDIUM OAK

Solid oak wood provides the foundation of the Hayles side table, which features a glass inset top framed in natural leather with expertly stitched seams. The cross-style base is embellished with a subtle step-down detail that grounds the appearance, allowing for a refined profile.







SIDE TABLE: CTR (27)

L= 61 (24") D= 61 (24") H= 48 (19")

JAMAICA SIDE TABLE






WOODEN FINISHINGS

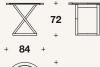




Inspired by elegant island living, Ralph Lauren's Jamaica side table is a versatile piece crafted from solid alderwood with cross-braced legs. Bevelled edges detail its inset glass top.









SIDE TABLE: CTR (28)

L-D= Ø 84 (Ø 33") H= 72 (28 1/3")

LANGHAM **COCKTAIL TABLE**





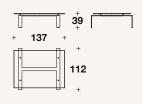
METAL FINISHING



Exquisitely cut glass seemingly floats above a polished stainless steel frame to create Ralph Lauren's Langham cocktail table, a modern piece that tasks cylindrical hardware to hold the generous top aloft.







COCKTAIL TABLE: CTR (03)

L= 137 (54") D= 112 (44") H= 39 (15 1/4")

MANCHESTER SIDE TABLE

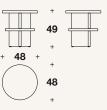


WOODEN FINISHINGS





Crafted from handsome burl wood, the Manchester side table features a distinctive curved shape with a two-tiered design that accents its rich wood grain.



SIDE TABLE: CTR (42)

L-D= Ø 48 (Ø 19") H= 49 (19 1/4")

MAYFAIR SIDE TABLE





WOODEN FINISHINGS








Ralph Lauren's Mayfair collection is inspired by the elegance of Mediterranean design with a hint of Old Hollywood glamour. Impeccably crafted from solid mahogany wood with a hand-applied finish, the side table features a single drawer accented with a faux-key pull, which is meticulously cast by hand.







SIDE TABLE: CTR (29)

L-D= Ø 66 (Ø 26") H= 68 (26 2/3")

MODERN DRUM END TABLE





WOODEN FINISHINGS








Impeccably crafted from solid mahogany wood, Ralph Lauren's Modern Drum end table is inspired by rounded designs from the 1930s. The hand-selected quartered veneer affords rich contrast at the top and shelf, which are joined together by four radiused supports to create a timeless, enduring piece.







7

END TABLE: CTR (05)

L-D= Ø 79 (Ø 31") H= 64 (25 1/3")

MODERN HOLLYWOOD LAMP TABLE







WOODEN FINISHING



Exquisitely veneered in warm rosewood, this minimalist lamp table is set atop a base of radius-curved legs that are sinuously entwined. The rounded form features a shelf at the midpoint.







LAMP TABLE: CTR (32)

L-D= Ø 54 (Ø 21 1/3") H= 60 (23 2/3")

NEW BOHEMIAN COCKTAIL TABLE



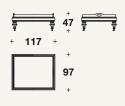




Crafted from solid mahogany wood with a hand-applied finish, each thoughtful detail of Ralph Lauren's New Bohemian cocktail table is meticulously executed, from the sculptural turned legs to the carved inset handles. Reminiscent of late 19th-century design, the ample surface is paired with solid brass casters, allowing for ease of movement.







COCKTAIL TABLE: CTR (12)

L= 117 (46") D= 97 (38 1/3") H= 47 (18 2/4")

PARKER SIDE TABLE





MARBLE FINISHINGS









WOODEN FINISHING

Ralph Lauren's modern take on the classic English hall table, the Parker is designed with a flared column that seamlessly flows into its graceful tripod base. CrafCrafted from solid wood, it features a hand-painted rosewood finish and is topped with Nero Marquina, distinguished by its striking white vein pattern. Here, the luxurious stone is presented with a carved border and chamfered edges.





SIDE TABLE: CTR (43)

L-D= Ø 51 (Ø 20") H= 56 (22")

PELHAM SIDE TABLE



WOODEN FINISHINGS









Featuring a similar sculptural silhouette to the Aldrich Side Table, the Pelham Side Table also has three tiers of burl wood shelving but with an off-set stainless steel column.



SIDE TABLE: CTR (44)

L-D= Ø 46 (Ø 18") H= 62 (24 1/3")

PENTHOUSE SUITE FLUTED COCKTAIL TABLE







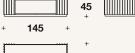




Inspired by Art Deco designs and set upon a stainless steel plinth base, the Penthouse Suite cocktail table is crafted with fluted sides. It features two inset niches for discreet storage.









COCKTAIL TABLE: CTR (14)

L= 145 (57") D= 116 (45 2/3") H= 45 (17 3/4")

PERRIN SIDE TABLES





WOODEN FINISHINGS



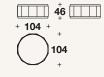


Inspired by the classic elegance of Old Hollywood glamour, Ralph Lauren's Perrin collection exalts the timeless style of stately columns and clean, faceted angles. The side table is skilfully veneered in mahogany wood with a hand-applied finish.









SIDE TABLE: CTR (09)

L= 44 (17 1/4") D= 46 (18") H= 56 (22") COCKTAIL TABLE: CTR (10)

L= 104 (41") D= 104 (41") H= 46 (18")

REDDING **END TABLE**





WOODEN FINISHING



Masterfully crafted from solid wood, the Redding end table is a faithful rendition of an antique table from Ralph Lauren's flagship store in New York City. It features hand-carved scroll legs with draped laurel motifs and an intricate stepped base.







END TABLE: CTR (24)

L-D= Ø 100 (Ø 39 1/3") H= 79 (31")

SHELTER POINT **COCKTAIL TABLE**





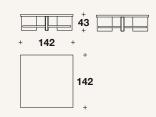
WOODEN FINISHING



Minimalist and modern, the Shelter Point cocktail table is constructed on intersecting planes to create its two-tiered silhouette. The subtly bowed legs draw inspiration from the classic curve of boat rudders, while hand-selected quarter-sawn oak veneers impart rich depth and dimension.







COCKTAIL TABLE: CTR (17)

L= 142 (56") D= 142 (56") H= 43 (17")

STERLING COFFEE TABLES



END TABLE | CTR (23)



ACCENT TABLE | CTR (19)





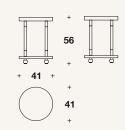




Art Deco minimalism inspires the Sterling tables, which features a two-tier silhouette crafted from solid wood with hand-selected macassar ebony veneers. Polished stainless steel trim and spherical feet contrast the striking grain.

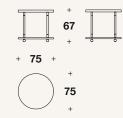


COCKTAIL TABLE | CTR (15)



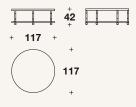


L-D= Ø 41 (Ø 16 1/4") H= 56 (22")



END TABLE: CTR (23)

L-D= Ø 75 (Ø 29 2/3") H= 67 (26 1/3")



COCKTAIL TABLE: CTR (15)

L-D= Ø 117 (Ø 46") H= 42 (16 2/4")

THAYER **COCKTAIL TABLE**



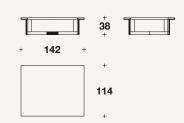


WOODEN FINISHING



The Thayer collection offers a contemporary update to the equestrian lifestyle – an enduring source of inspiration for Mr Lauren. Reminiscent of the quality and crafting of English saddlery, the cocktail table is made of crown cerejeira with rich highs and lows throughout the grain. The low-slung silhouette has a sculptural crossed base wrapped with leather and features belt-tip details at each corner.





COCKTAIL TABLE: CTR (11)

L= 142 (56") D= 114 (45") H= 38 (15")

TURNER NESTING SIDE TABLES





BIG NESTING SIDE TABLE | CTR (36)

WOODEN FINISHINGS









The Turner Nesting Tables recali automotive design with their louvered mahogany sides, polished stainless steel trim and detailing.





NESTING SIDE TABLE: CTR (37)

L= 41 (16 1/4") D= 47 (18 2/4") H= 48 (19") BIG NESTING SIDE TABLE: CTR (36)

L= 56 (22") D= 47 (18 2/4") H= 55 (21 2/3")

SIDEBOARD AND CONSOLES

BLUFF 151

DALEHURST 152

DOVER 153


EVERETT 154

MAYFAIR 155

PENTHOUSE SUITE 156

PRYCE 158

THAYER 159







BLUFF SIDEBOARD





WOODEN FINISHING

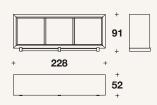




With clean lines and a casual spirit, this credenza highlights the natural beauty of quarter-sawn oak while equipped with well-appointed storage elements. Accented with brass hardware, two doors open to reveal adjustable shelving, while the third door houses four pull-out drawers.







SIDEBOARD: RMB (32)

L= 228 (89 2/3") D= 52 (20 1/3") H= 91 (35 2/3")

DALEHURST consoles



SMALL CONSOLE | RMB (22)



LARGE CONSOLE | RMB (21)

WOODEN FINISHING



DARK MAHOGAN

Subtle yet elegant, Ralph Lauren's Dalehurst console table is crafted from solid wood with fine crown veneers. It features hand-carved pillar supports and a single centre drawer with deftly concealed hardware.

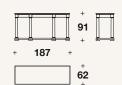






SMALL CONSOLE: RMB (22)

L= 105 (41 1/3") D= 45 (17 3/4") H= 81 (32")



LARGE CONSOLE: RMB (21)

L= 187 (73 2/3") D= 62 (24 1/3") H= 91 (35 2/3")

DOVER CONSOLE



MARBLE FINISHINGS





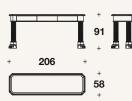








Inspired by vintage consoles installed at Palazzo Ralph Lauren in Milan, this unique piece is crafted from solid wood and topped with polished Nero Marquina marble. Juxtaposing historical influence and minimalist style, the console rests on hand-carved legs with lion's paw feet and features three drawers with concealed hardware for a clean, modern finish.



CONSOLE: RMB (19)

L= 206 (81") D= 58 (23") H= 91 (35 2/3")

EVERETT CONSOLE





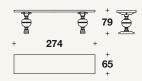




Built from solid wood with a hand-hewn, timeworn finish, the Everett console table features a robust surface supported by hand-turned orb pedestals.







CONSOLE: RMB (18)

L= 274 (108") D= 65 (25 2/3") H= 79 (31")

MAYFAIR CONSOLE





WOODEN FINISHING

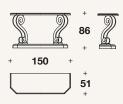


MEDIUM MAHOGAN

Ralph Lauren's Mayfair collection is inspired by the elegance of Mediterranean design with a hint of Old Hollywood glamour. Impeccably crafted from solid mahogany wood with a rich swirled grain, the console table is set upon a stepped platform base and showcases dual scrolling legs with intricate carvings done by hand.







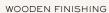
CONSOLE: RMB (23)

L= 150 (59") D= 51 (20") H= 86 (34")

PENTHOUSE SUITE FLUTED CONSOLE-TABLE





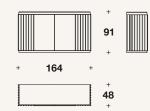




Inspired by Art Deco designs and set upon a stainless steel plinth base, the Penthouse Suite console table is crafted with fluted sides and polished hardware. It features centre and flanking doors, which artfully reveal interior shelving.







FLUTED CONSOLE-TABLE: RMB (20)

L= 164 (64 2/3") D= 48 (19") H= 91 (35 2/3")

PENTHOUSE SUITE PEDESTAL CONSOLE





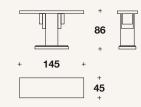
WOODEN FINISHING



Art Deco-inspired contours define this stately console, which is crafted with a single pedestal base and stepped architectural edges. The statuesque lines are complemented by a well-proportioned plateau top.







PEDESTAL CONSOLE: RMB (24)

L= 145 (57") D= 45 (17 3/4") H= 86 (34")

PRYCE CONSOLE





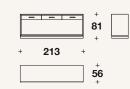
WOODEN FINISHING

MEDIUM ROSEWOOD



Elevated upon a hand-finished plinth base, Ralph Lauren's Pryce console table is expertly crafted with a hand-selected quartered rosewood veneers and polished stainless steel trim. Strikingly modern with Art Deco-inspired elements, the well-balanced form features three drawers with soft-close glides and hardware forged by hand.





CONSOLE: RMB (25)

L= 213 (84") D= 56 (22") H= 81 (32")

THAYER CONSOLE





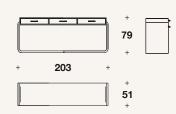
WOODEN FINISHING





The Thayer collection offers a contemporary update to the equestrian lifestyle – an enduring source of inspiration for Mr Lauren. Reminiscent of the quality and crafting of English saddlery, the console table is made of crown cerejeira with rich highs and lows throughout the grain. Presented with soft curved corners, the three-drawer silhouette is detailed with leather-wrapped handles, which are flanked by solid brass tips, each engraved with our signature monogram.





CONSOLE: RMB (26)

L= 203 (80") D= 51 (20") H= 79 (31")


BOOKSHELVES

CUSHING ÉTAGÈRE 161

EDWARDIAN 162







CUSHING ÉTAGÈRE BOOKSHELF



WOODEN FINISHINGS



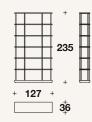




With an open-back design and six fixed shelves, this statement piece embodies the classic style of an étagère bookcase. It's crafted from two-tone quarter-sawn oak and detailed with four vertical supports, which are hand-cast from stainless steel with a blackened finish.







BOOKSHELF: RMB (33)

L= 127 (50") D= 36 (14 1/4") H= 235 (92 2/3")

EDWARDIAN BOOKSHELF



WOODEN FINISHING

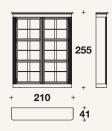


METAL FINISHING

Inspired by 20th-century design, Ralph Lauren's Edwardian bookcase is crafted from solid pine with a waxed finish, showcasing the authentic character of the wood. With center glass doors that open to reveal 10 adjustable shelves, the impressive silhouette is enhanced with a classic overhanging cornice and grooved edges.







BOOKSHELF: RMB (31)

L= 210 (82 2/3") D= 41 (16 1/4") H= 255 (100 1/3")

CABINETS

COLLECTOR'S 164

DUKE 165

THAYER 166







COLLECTOR'S CABINET




WOODEN FINISHING

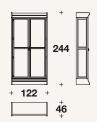


MEDIUI OAK

A modern take on the classic barrister bookcase, this dramatically scaled cabinet is veneered in rich quarter-sawn oak wood with a curved crown and footboard. Five adjustable shelves sit behind the glass doors, which feature a functional lock and logo-engraved brass key.







CABINET: RMB (37)

L= 122 (48") D= 46 (18") H= 244 (96")

DUKE BAR CABINET



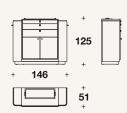




Exquisitely crafted from solid hardwood with our hand-applied rosewood finish, the Duke bar is accented with polished stainless steel. It features a removable top tray, three slender drawers, a flip-down front and flanking end doors with shelving.







BAR CABINET: RMB (02)

L= 146 (57 1/3") D= 51 (20") H= 125 (49 1/3")

THAYER CABINET





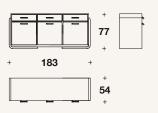
WOODEN FINISHING





The Thayer collection offers a contemporary update to the equestrian lifestyle—an enduring source of inspiration for Mr. Lauren. Reminiscent of the quality and craftmanship of English saddlery, the dining cabinet is made of crown cerejeira with rich highs and lows throughout the grain. Presented with soft curved corners, the generous silhouette offers ample storage and is detailed with leather-wrapped handles, which are flanked by solid brass tips, each engraved with our signature monogram.





CABINET: RMB (28)

L= 183 (72") D= 54 (21 1/3") H= 77 (30 1/3")

CHEST OF DRAWERS

BANKS 168

DUKE 169

HEIRESS 170

HUDSON STREET 171

MARTIGNAC 172

MILBANK 173

ONE FIFTH 174

THAYER 175

WARREN 176

YEARDLEY 177







BANKS CHEST OF DRAWERS





WOODEN FINISHINGS



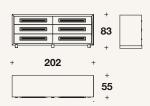




The Banks dresser features a six-drawer silhouette veneered in quarter-sawn oak with rich flecked details throughout the natural wood grain. Carved alcoves call attention to the striking drawer pulls set within, which are masterfully crafted from stacked leather and hand-cast solid brass.







CHEST OF DRAWERS: RMB (04)

L= 202 (79 2/3") D= 55 (21 2/3") H= 83 (32 2/3")

DUKE CHEST OF DRAWERS



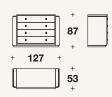




The Duke dresser is inspired by 1930s-era styles and accented with polished stainless steel trim. The classic design features luxurious black glass panels at the top and has four drawers with soft-close glides.







CHEST OF DRAWERS: RMB (06)

L= 127 (50") D= 53 (21") H= 87 (34 1/3")

HEIRESS CHEST OF DRAWERS



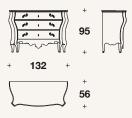


WOODEN FINISHING

BLACK



The Heiress dresser draws influence from traditional European design with an exquisite hand-painted chinoiserie motif and lace trellis border. The contoured three-drawer silhouette is accompanied with foliate scroll pulls cast from solid brass.



CHEST OF DRAWERS: RMB (O1)

L= 132 (52") D= 56 (22") H= 95 (37 1/3")

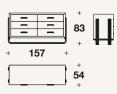
HUDSON STREET CHEST OF DRAWERS



WOODEN FINISHINGS METAL FINISHING



Distinguished by its iconic triple-band construction, Ralph Lauren's Hudson St. collection embodies American modernism. The six-drawer dresser features a polished stainless steel frame and Art Decoinspired hardware.



CHEST OF DRAWERS: RMB (07)

L= 157 (61 2/3") D= 54 (21 1/3") H= 83 (32 2/3")

MARTIGNAC CHEST OF DRAWERS





WOODEN FINISHING

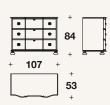




Inspired by 19th-century European commodes, Ralph Lauren's Martignac chest of drawers is crafted from crown cherry wood with a hand-applied antiqued fruitwood finish, ensuring the authentic character of the wood is preserved. Raised upon traditional bun feet, the cupid's bow drawers are detailed with decorative escutcheons and feature drop-handle pulls which are expertly hand-cast from solid brass.







CHEST OF DRAWERS: RMB (12)

L= 107 (42") D= 53 (21") H= 84 (33")

MILBANK CHEST OF DRAWERS



WOODEN FINISHINGS METAL FINISHING

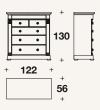




Highly figured with hand-carved embellishments, the Milbank collection draws inspiration from 18thcentury Scottish dressers. Set upon traditional bun feet, this chest features five soft-close drawers with hand-turned decorative pulls and a hidden top drawer with concealed hardware. Book-matched mahogany veneers impart a striking grain pattern throughout.







CHEST OF DRAWERS: RMB (II)

L= 122 (48") D= 56 (22") H= 130 (51 1/3")

ONE FIFTH CHEST OF DRAWERS





WOODEN FINISHING





Art Deco elegance defines Ralph Lauren's One Fifth dresser, which has a glossy lacquered finish and polished stainless steel trim. Four drawers with soft-close glides provide ample storage.







CHEST OF DRAWERS: RMB (05)

L= 91 (35 2/3") D= 53 (21") H= 107 (42")

THAYER CHEST OF DRAWERS







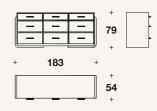




The Thayer collection offers a contemporary update to the equestrian lifestyle an enduring source of inspiration for Mr Lauren. Reminiscent of the quality and crafting of English saddlery, the bedroom chest of drawers is made of crown cerejeira with rich highs and lows throughout the grain. The nine drawers are finished with leather-wrapped handles flanked by solid brass tips, each engraved with our signature monogram.







CHEST OF DRAWERS: RMB (13)

L= 183 (72") D= 54 (21 1/3") H= 79 (31")

WARREN CHEST OF DRAWERS







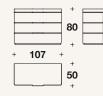
SATIN BLACK



Drawing inspiration from luxury sports cars, the Warren nightstand and chest embody a spirit of modernity and timeless design crafted from beautiful rosewood accented by sleek stainless-steel handles.







CHEST OF DRAWERS: RMB (41)

L= 107 (42") D= 50 (19 3/4") H= 80 (31 1/3")

YEARDLEY CHEST OF DRAWERS





WOODEN FINISHINGS





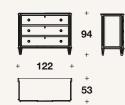




The Yeardley chest updates the classic three-drawer silhouette with modern design elements, including crocodile-embossed leather drawer fronts and polished trim. Crafted from solid mahogany wood with fluting, the expertly constructed frame is enhanced with decorative knobs, escutcheons and ferrules.







CHEST OF DRAWERS: RMB (16)

L= 122 (48") D= 53 (21") H= 94 (37")

MIRRORS

BROADSIDE 179

DUKE 180

ESTIENNE 181

NOLAN 182

TUBULAR BAUHAUS 183

VENETIAN 184








BROADSIDE MIRROR



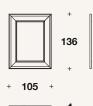
WOODEN FINISHING



Solid oak and crushed bamboo bring warmth to this modern mirror, which features a subtle bevel along the outside of the frame.







MIRROR: RSP (05)

L= 105 (41 1/3") D= 4 (1 9/16") H= 136 (53 2/3")

DUKE MIRROR



METAL FINISHINGS

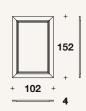




The classic lines of Ralph Lauren's oversize Duke mirror are moulded from polished stainless steel and enhanced with bevelled trim.







MIRROR: RSP (03)

L= 102 (40") D= 4 (19/16") H= 152 (60")

ESTIENNE MIRROR



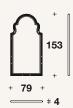
WOODEN FINISHING



CHINOISERIE

Featuring an exquisite hand-painted motif, the Estienne mirror is presented with a delicate antiqued finish and a classic bevel.





MIRROR: RSP (06)

L= 79 (31") D= 4 (19/16") H= 153 (60 1/3")

NOLAN MIRROR



WOODEN FINISHING





Reminiscent of the quality and crafting of English saddlery, the Nolan mirror offers a contemporary update to the equestrian lifestyle. Constructed from beveled mahogany wood with a chestnut finish, the dual frame is joined by supple leather straps and finished with brass nailhead trim.





MIRROR: RSP (07)

L= 92 (36 1/3") D= 4 (1 9/16") H= 128 (50 1/3")

TUBULAR BAUHAUS MIRROR



METAL FINISHINGS

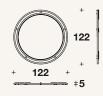




Inspired by 1930s Bauhaus design, this mirror features a dual concentric frame with subtle bevelling and industrial-style hardware, including hand-cast hexagon nuts and rounded bolts.







MIRROR: RSP (02)

L= 122 (48") D= 5 (115/16") H= 122 (48")

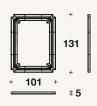
VENETIAN MIRROR



Embodying the polished luxury of 1940s-era Venetian mirrors, this refined interpretation showcases architectural-inspired stepped corners and multifaceted bevelled edges. Lustrous glass affords an elegant transition between mirror and frame.








MIRROR: RSP (O1)

L= IOI (39 2/3") D= 5 (I 15/16") H= I3I (5I 2/3")

BACK CUSHIONS AND DECORATIVE CUSHIONS







BACK CUSHIONS

PLAIN CUSHIONS

RCU (06/50) L= 50 (19 3/4") H= 50 (19 3/4")

RCU (06/60) L= 60 (23 2/3") H= 60 (23 2/3")

BACK CUSHIONS WITH EMBROIDERY

EMBROIDERY THREAD COLOURS



NAVY



LIGHT BROWN



LIGHT BLUE



DARK BROWN



GOLD



WHITE



LIGHT GOLD



BLACK



CREAM



SILVER



RED



TAUPE



GREEN



BURGUNDY



KHAKI



METALLIC



RL SCROLL INITIALS

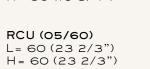
RCU (01/50) L= 50 (19 3/4") H= 50 (19 3/4")

RCU (01/60) L= 60 (23 2/3") H= 60 (23 2/3")











RL DIAMOND INITIALS

RCU (04/50) L= 50 (19 3/4") H= 50 (19 3/4")

RCU (04/60) L= 60 (23 2/3") H= 60 (23 2/3")

DECORATIVE CUSHIONS

PLAIN CUSHIONS

RCS (04/40) L= 40 (15 3/4") H = 40 (15 3/4")

RCS (04/50) L= 50 (19 3/4") H= 50 (19 3/4")

RCS (04/55) L= 55 (21 2/3") H= 55 (21 2/3")

RCS (04/40A) L= 50 (19 3/4") H= 40 (15 3/4")

RCS (04/60) L= 60 (23 2/3") H= 60 (23 2/3")

DECORATIVE CUSHIONS WITH EMBROIDERY

EMBROIDERY THREAD COLOURS



NAVY



LIGHT BROWN



LIGHT BLUE



DARK BROWN



GOLD



WHITE



LIGHT GOLD



BLACK



CREAM



SILVER



RED



TAUPE



GREEN



BURGUNDY



KHAKI



METALLIC



RL SCROLL INITIALS

RCS (01/40) L= 40 (15 3/4") H= 40 (15 3/4")

RCS (01/40A) L= 50 (19 3/4") H= 40 (15 3/4")

RCS (01/50) L= 50 (19 3/4") H= 50 (19 3/4")

RCS (01/55) L= 55 (21 2/3") H= 55 (21 2/3")

RCS (01/60) L= 60 (23 2/3") H= 60 (23 2/3")



RL STACKED MONOGRAM

RCS (02/40A) L= 50 (19 3/4") H= 40 (15 3/4")

RCS (02/40)

L= 40 (15 3/4")

H= 40 (15 3/4")

RCS (02/50) L= 50 (19 3/4") H= 50 (19 3/4")

RCS (02/55) L= 55 (21 2/3") H= 55 (21 2/3")

RCS (02/60) L= 60 (23 2/3") H= 60 (23 2/3")



RL DIAMOND INITIALS



RCS (03/40A) L= 50 (19 3/4") H= 40 (15 3/4")

RCS (03/40)

L= 40 (15 3/4")

H= 40 (15 3/4")

RCS (03/50) L= 50 (19 3/4") H= 50 (19 3/4")

RCS (03/55) L= 55 (21 2/3") H= 55 (21 2/3")

RCS (03/60) L= 60 (23 2/3") H= 60 (23 2/3")

FINISHINGS


WOODS AND CARBON FIBER 189

MARBLES AND STONES 189


METALS 190

LEATHERS 190

NAIL 191







WOODS AND CARBON FIBER



DARK MAHOGANY



MEDIUM MAHOGANY



LIGHT MAHOGANY



POLISHED LIGHT MAHOGANY



MEDIUM EUROPEAN WALNUT



MEDIUM AMERICAN WALNUT



SATIN DARK AMERICAN WALNUT



EBONIZED ASH



LIGHT OAK



MEDIUM OAK



MEDIUM BURL



DARK BURL



POLISHED MEDIUM ROSEWOOD




MEDIUM ROSEWOOD



MACASSAR



SATIN BLACK



PIANO BLACK



CARBON FIBER

MARBLES AND STONES



THASSOS



VOLAKAS



MARQUINA BLACK



PORTORO



BELGIAN BLACK

METAL FINISHING





GUN METAL



BLACKENED STEEL



BASIC OOI BLACK

BASIC 003

CHOCOLATE







OXYDIZED BRASS

BASIC 006 TAUPE

BASIC 007 SEPIA

LEATHER

CHROME



BASIC 005 MINK

363 CHOCOLATE

364 MED BROWN

365 BEIGE

AVAILABLE NAIL OPTIONS - METAL FINISHINGS













	ANTIQUED BRASS	CHROME	FRENCH NATURAL	NATURAL	PEWTER	POLISHED BRASS
XS		ø 8MM (5/16")		ø 8MM (5/16")	ø 8MM (5/16")	ø 8MM (5/16")
S	ø I2MM (3/8")	ø I2MM (3/8")	ø I2MM (3/8")		ø I2MM (3/8")	ø I2MM (3/8")
М	ø I6MM (5/8")	ø I6MM (5/8")		ø I6MM (5/8")	ø I6MM (5/8")	ø I6MM (5/8")
L	ø 21MM (7/8")					
XL	ø 23MM (15/16")					

$R\,A\,L\,P\,H\,\underset{\text{home}}{L}\,A\,U\,R\,E\,N$